

Date: 08.12.2022

To,

The Director Ministry of Environment, Forest & Climate Change Kendriya Bhawan, 5<sup>th</sup> Floor, Sector "H" Aliganj Lucknow (Uttar Pradesh)

**Subject:** Six Monthly Compliance Report of Environmental Clearance for Expansion of Existing Sugar Mill Crushing Capacity From 7200 TCD & 10000 TCD Along with Captive Co-Generation Power Plant from Existing Capacity 9.7 MW 39.7 MW (Bagasse Based) by M/s Gobind Sugar Mills Limited at village – Khamaria Pandit, Tehsil – Dhaurahra, Block – Isha nagar, District – Lakhimpur, Uttar Pradesh for the period of April, 2022 to September, 2022.

### EC Ref. No: .../Parya/SEAC/1745/2013/OSD(T), Dated: 07th August, 2014

Reg: Submission of Six-Monthly Compliance Report for Period of April, 2022 to September, 2022.

Dear Sir,

This is in connection to above mentioned subject we are hereby submitting the six-monthly compliance report of the conditions of Environmental Clearance for Expansion of Existing Sugar Mill Crushing Capacity From 7200 TCD & 10000 TCD Along with Captive Co-Generation Power Plant from Existing Capacity 9.7 MW 39.7 MW (Bagasse Based) by M/s Gobind Sugar Mills Limited, at village – Khamaria Pandit, Tehsil – Dhaurahra, Block – Isha nagar, District – Lakhimpur, Uttar Pradesh for the period of April 2022 to September, 2022 along with annexures as follows:

- 1. Annexure-01: Copy of CTO (Air and Water),
- 2. Annexure-02: Copy of Environmental Clearance
- 3. Annexure-03: Test Report
- 6. Annexure-04: CGWA NOC
- 8. Annexure-05: Green belt photographs

Requesting you to accept soft copy reports submitted for information please.

Thanking you,

Yours sincerely,

Authorized Signatory M/s Gobind Sugar Mills Limited Village – Khamaria Pandit, Tehsil – Dhaurahra, Block – Isha nagar, District – Lakhimpur, Uttar Pradesh.

# GOBIND SUGAR MILLS LIMITED

Regd. Off: Birla Building, 5<sup>th</sup> Floor, 9/1, R.N. Mukherjee Road, Kolkata -700 001 Corp Off: 5th Floor, Tower A, Global Business Park, Sec – 26, MG Road, Gurgaon -122002 Phone: 0124 - 482 7800, Fax: 0124 421 2046, Email: <u>gsml.aira@adventz.com</u> CIN No: L15421WB1952PLC020577, <u>www.gobindsugar.com</u>

# SIX-MONTHLY ENVIRONMENTAL COMPLIANCE REPORT OF STIPULATED CONDITIONS OF ENVIRONMENTAL CLEARANCE

(April, 2022 to September, 2022)

### For

Expansion of Existing Sugar Mill Crushing Capacity From 7200 TCD & 10000 TCD Along with Captive Co-Generation Power Plant from Existing Capacity 9.7 MW 39.7 MW (Bagasse Based)

> By Gobind Sugar Mills Limited

### At

Village – Khamaria Pandit, Tehsil – Dhaurahra, Block – Isha nagar, District – Lakhimpur, Uttar Pradesh

For Submission to: Ministry of Environment, Forest & Climate Change (Regional Office, Lucknow)

> Submitted By: M/s Gobind Sugar Mills Ltd.

EC Compliance April, 2022 to September, 2022

#### **TABLE OF CONTENT**

Sr. No	Title	Page No.
CHAPTER-	1: INTRODUCTION AND PROJECT DESCRIPTION	04
CHAPTER-	05 - 10	
ENVIRON	MENTAL CLEARANCE	05 - 10
CHAPTER-	3: DETAILS OF ENVIRONMENTAL MONITORING	11 - 35
3.1	Ambient air Quality Monitoring	11
3.1.1	Ambient air Quality Monitoring Stations	11
3.1.2	Ambient Air Quality Monitoring Methodology	11
3.1.3	Ambient Air Quality Monitoring Results at Near Main Gate (Factory Premises) (Station No: 1)	12
3.1.4	Ambient Air Quality Monitoring Results at Village: Allipur (Station No: 2)	13
3.1.5	Ambient Air Quality Monitoring Results at Village: Khamaria Pandit (Station No: 3)	13
3.1.6	Ambient Air Quality Monitoring Results at Village; Aira14(Station No: 4)14	
3.1.7	Discussion on Ambient Air Quality in the Study Area	14
3.2	Stack Emission Monitoring	17
3.2.1	Stack Emission Monitoring Methodology	17
3.3	Ambient Noise monitoring	17
3.3.1	Ambient Noise Monitoring Locations	17
3.3.2	Methodology of Noise Monitoring	17
3.3.3	Ambient Noise Monitoring Results	17
3.3.4	Discussion on Ambient Noise Levels in the Study Area	18
3.4	Ground Water Quality Monitoring	19
3.4.1	Ground water Quality Monitoring Locations	19
3.4.2	Methodology of ground water Quality Monitoring	19
3.4.3	Ground water Quality Monitoring Results	19
3.5	Soil Monitoring	26
3.5.1	Soil Monitoring Locations	26
3.5.2	Methodology of Soil Monitoring	26
3.5.3	Soil Monitoring Results	26
3.5.4	Discussion on Soil Characteristics in the Study Area	27
3.6	Water Analysis ETP Inlet & Outlet Monitoring	27

Sr. No.	List of Table	Page No.
1.	<b>Table-3.1:</b> Details of Ambient Air Quality Monitoring Stations	11
2.	Table-3.2: Techniques used for Ambient Air Quality Monitoring	12
3.	Table-3.3:         Ambient Air Quality Monitoring Results at Near Main	12
5.	Gate (Factory Premises) (Station No: 1)	12
4.	<b>Table-3.4:</b> Ambient Air Quality Monitoring Results at Village: Allipur (Station No: 2)	13
5.	<b>Table-3.5:</b> Ambient Air Quality Monitoring Results at Village:Khamaria Pandit (Station No: 3)	13
6.	<b>Table-3.6:</b> Ambient Air Quality Monitoring Results at Village; Aira (Station No: 4)	14
7.	Table-3.7: Details of Stack Emission Monitoring Results	17
8.	Table-3.8:         Details of Ambient Noise Monitoring Stations	17
9.	Table-3.9: Ambient Noise Monitoring Results	18
10.	Table-3.10: Details of Water Quality Monitoring Station	19
11.	<b>Table-3.11:</b> Ground water Quality Results at Handpump (within premises) (April, 2022)	20
12.	<b>Table-3.12:</b> Ground water Quality Results at Handpump (within premises) (May, 2022)	21
13.	<b>Table-3.13:</b> Ground water Quality Results at Handpump (within premises) (June, 2021)	22
14.	<b>Table-3.14:</b> Ground water Quality Results at Handpump (within premises) (July, 2022)	23
15.	<b>Table-3.15:</b> Ground water Quality Results at Handpump (within premises) (August, 2022)	24
16.	<b>Table-3.16:</b> Ground water Quality Results at Handpump (within premises) (September, 2022)	25
17.	Table-3.17: Details of Soil Monitoring Stations	26
18.	<b>Table-3.18:</b> Physico-Chemical Characteristics of Soil at NearFactory Premises	26
19.	<b>Table-3.19:</b> Physico-Chemical Characteristics of Soil at NearKhamaria Pandit village	
20.	Table 3.20 (A): ETP Inlet Monitoring Result	27
21.	Table 3.20 (B): ETP Outlet Monitoring Result	27

Sr. No.	List of Figures	Page No.
1.	<b>Figure-3.1:</b> Graphs Showing PM <sub>10</sub> Concentration at all sites	15
2.	<b>Figure-3.2:</b> Graphs Showing PM <sub>2.5</sub> Concentration at all sites	15
3.	<b>Figure-3.3:</b> Graphs Showing SO <sub>2</sub> Concentration at all sites	16
4.	Figure-3.4: Graphs Showing NO <sub>X</sub> Concentration at all sites	16
5.	Figure-3.5: Day and Night Time noise Level at Near admin block	18

EC Compliance April, 2022 to September, 2022

# Chapter-1 Introduction and Project Description

Six monthly environmental compliance / status report is submitted for Expansion of Existing Sugar Mill Crushing Capacity From 7200 TCD & 10000 TCD Along with Captive Co-Generation Power Plant from Existing Capacity 9.7 MW 39.7 MW (Bagasse Based) by Gobind Sugar Mills Limited for September 2022. The Project is located at village -Khamaria Pandit, Tehsil - Dhaurahra, Block - Isha nagar, District - Lakhimpur, Uttar Pradesh. Prior Environment Clearance was obtained from SEIAA, U. P. wide Ref. no.: .../Parya/SEAC/1745/2013/OSD(T), dated 07th August, 2014. Consent to operate for Water has already been obtained for the project Vide Ref No. - 141503/UPPCB/Lucknow (UPPCBRO)/CTO/water/Lakhimpur Khiri/2021, dated 28/12/2021 and Consent to for Air Vide Ref No. 141511/UPPCB/Lucknow operate (UPPCBRO)/CTO/air/Lakhimpurkhiri/2021, dated 28/12/2021 for validity upto 31/12/2023. Copy of CTO is attached here as Annexure-1.

Specific and general conditions stipulated in Environment Clearance have been complied during construction and post construction phases.

Environmental mitigation measures described in Environmental Management Plan are being implemented operation phase. **M/s Gobind Sugar Mills Limited** management team is fully conscious about Environmental Management and enhancing green belt development in project surrounding area.

Six monthly compliance/status reports for April, 2022 to September, 2022 for conditions stipulated in the Environmental Clearance letter issued by MoEF&CC are enclosed as **Annexure-2**. Photographs view of implemented mitigation measures are also attached for the ready reference as Photo Documentation.

EC Compliance April, 2022 to September, 2022

## CHAPTER-2 COMPLIANCE OF STIPULATED CONDITIONS OF ENVIRONMENTAL CLEARANCE

Name of the Project: Expansion of Existing Sugar Mill Crushing Capacity From 7200 TCD & 10000 TCD Along with Captive Co-Generation Power Plant from Existing Capacity 9.7 MW 39.7 MW (Bagasse Based) by Gobind Sugar Mills Limited at village – Khamaria Pandit, Tehsil – Dhaurahra, Block – Isha nagar, District – Lakhimpur, Uttar Pradesh

### Clearance Letter No: .../Parya/SEAC/1745/2013/OSD(T), dated 07th August, 2014.

Sl. No.	Conditions	Reply
1	The project authorities must strictly adhere to the stipulations made by the Uttar Pradesh State Pollution Control Board and the State Government.	The project authorities strictly adhere to the stipulations made by the Uttar Pradesh State Pollution Control Board and the State Government.
2	No further expansion or modifications in the plant shall be carried out without prior approval of the SEIAA UP.	No further expansion or modifications in the plant will be carried out without prior approval of the SEIAA UP/MoEF & CC.
3	The gaseous emission from various process units shall conform to the load/mass-based standards notified by this Ministry on 19 <sup>th</sup> May, 1993 and standards prescribed from time to time. The State Pollution Control Board may specify more stringent standards for the relevant parameters keeping in view the nature of the industry and its size and location.	Unit is following the stack emission standard as per the Pollution Control Board norms. Unit has done arrangements of regular testing of emissions from 3 <sup>rd</sup> party (EPA approved Laboratory). <b>Test results are enclosed as</b> <b>Enclosure -3.</b>
4	At least four ambient air quality monitoring stations should be established in the downward direction as well as where maximum ground level concentrations of $PM_{10}$ , $PM_{2.5}$ , $SO_2$ and $NO_X$ are anticipated in consultation with the SPCB. Data on ambient air quality and stack emission shall be regularly submitted to UPPCB/CPCB and Regional Office of MoEF at Lucknow once in six months.	For ambient quality monitoring stations were established in the down- wind directions (max GLC also). Test results of the same are enclosed as Enclosure-3.
5	Industrial wastewater shall be properly collected, treated so as to conform to the standards prescribed under GSR 422 (E) dated 19th May, 1993 and 31 <sup>st</sup> December, 1993 or as amended form time to time. The treated wastewater shall be recycled in the plant and there shall not be any discharge of industrial waste water as committee by the project proponent during the presentation.	Industrial wastewater is properly collected, treated so as to conform to the standards prescribed under GSR 422 (E) dated 19 <sup>th</sup> May, 1993 and 31 <sup>st</sup> December, 1993 or as amended form time to time. Unit is working on the principle of maximum recycle and reuse.

**Period of Compliance Report:** (April, 2022 to September, 2022).

– Isha naga	ar, District – Lakhimpur, Uttar Pradesh	
6	The overall noise levels in and around the plant area shall be kept well within the standards (85 dBA) by providing noise control measures, including acoustic hoods, silencers, enclosures etc. on all sources of noise generation. The ambient noise levels shall conform to the standards prescribed under EPA Rules, 1989 viz. 75 dBA (day time) and 70 dBA (night time).	The overall noise levels in and around the plant area are kept within the standards (85 dBA). The ambient noise levels conforms to the standards prescribed under EPA Rules, 1989 viz. 75 dBA (day time) and 70 dBA (night time). <b>Concerning test reports are</b> <b>enclosed as enclosures-3.</b>
7	Occupational health surveillance of the workers should be done on a regular basis and records maintained as per the Factories Act.	Occupational health surveillance of the workers has been done on a regular basis and records maintained as per the Factories Act.
8	The company shall develop surface water harvesting strucutres to harvest the rain water for utilization in the lean season besides recharging the ground water table.	Unit has valid NOC from CGWA and unit is complying the NOC conditions regarding rain water harvesting. Copy of the CGWA NOC is enclosed as enclosure-4.
9	The project proponent shall also comply with all the environmental protection measures and safegaurds recommended in the EIA/EMP report. Further, the company must undertake socio-economy development activities in the surrounding villages like community development programmes, educational programmes, drinking water supply and health care etc.	The project proponent is complies with all the environmental protection measures and safegaurds recommended in the EIA/EMP report. Further, the company undertakes development programmes, educational programmes, drinking water supply and health care etc.
10	As propsed, budget shall be earmarked towards capital cost and recurring cost/annum for environmental pollution control measures to implement the conditions stipulated by the Ministry of Environment and Forests as well as the State Government. An implementation schedule for implementing all the conditions stipulated herein shall be submitted to the Regional Office of MoEF at Lucknow. The funds so provided shall not be diverted for any other purpose.	Unit has earmarked capital towards environmental pollution control measures to implement the conditions stipulated by the Ministry of Environment and Forests as well as the State Government. Unit has installed all the EPCD as per the project.
11	A copy of clearance letter shall be sent by the proponent to concered Panchayat, Zila/ Parishad/Muncipal Corporation, Urban Local Body and the local NGO, if any, from whom suggestions/representations, if any, were recieved while processing the proposal. The cleranced letter shall also be put on the website of the company by the proponent.	Condition complied.
12	The project shall upload the status of compliance of the stipulated environment clerance conditions, including results of monitored data on their website and shall update the same	Unit has uploaded EC copy on its website and the copy of compliance report (of EC) are sent to concerned departments.

Six Monthly Compliance Report of Environmental Clearance for Expansion of Existing	E
Sugar mill crushing capacity from 7200 TCD & 10000 TCD along with captive co-	
generation power plant from existing capacity 9.7 MW 39.7 MW (bagasse based) by M/s	S
Gobind Sugar Mills Ltd. Unit, at village – Khamaria Pandit, Tehsil – Dhaurahra, Block	
– Isha nagar, District – Lakhimpur, Uttar Pradesh	

	ar, District – Lakinnipur, Ottar i radesn	
	periodically . It shall simulataneiusly be sent to the Regional Office of the the MoEF at Lucknow, CPCB and UPPCB. The criteria pollutant levels namely: PM <sub>10</sub> , PM <sub>2.5</sub> , SO <sub>2</sub> , NO <sub>X</sub> (ambient levels as well as stack emissions) for the projects shall be monitored and displayed at a convenient locations near the main gate of the company in the public domain.	
13	The project proponent shall also submits six monthly reports on the status of the compliance of the stipulated environmental conditions including results of monitored data (both in hard copies as well as by e-mail) to the Regional Office of MoEF, CPCB and UPPCB. The Regional Office of MoEF at Lucknow / CPCB/ SPCB shall monitor the stipulated conditions.	Condition noted and complied.
14	The Environmental statement for each financial year ending 31st March in Form –V as is mandate to be submitted by the project proponent to the concered State Pollution Control Board as Prescribed under the Environment (Protection) Rules, 1986 as amended subsequently, shall also be put on the website of the company along with the status of compliance of environmental conditions and shall also be sent to the Regional Office of the MoEF at Lucknow	Environmental statement is regularly submitted to State Pollution Control Board.
15	The Projecrt Proponent shall inform the Public that the project has been accorded Environmental Clearance by the SEIAAUP and copies of the clearance letter are available with the SPCB and may also bre seen at website of the SEIAAUP at seiaaup.com. This shall be adverised within seven days fromk the date of isseus of the clearance letter, at least in two local newspapers that are widely circulated in the region of which one shall be in the vernacular language of the locally concered and a copy of the same should be forwarded to the Regional offfice at Lucknow.	Unit has informed public via local and regional newspapers regarding grant of EC.
16	Project authorities shall inform the Regional Office of MoEF, Lucknow as well as the SEIAA the date of Financial closure and final aapproval of the concered authorities and the date of commencing the land development work.	Condition complied. Unit is getting regular consents (to operate) from UPPCB. Copy of the air and water consent is enclosed as <b>Enclosure-1</b> .

**Specific Condition:** 

-	Conditions	Donly
Sr.No.	Filter press should be installed to handle the	<b>Reply</b> Unit has installed filter press to handle
1	sludge.	the sludge.
2	Two continuous ambient Air quality	For ambient quality monitoring
2	Monitoring Station one in up wind and other	stations were established in the down-
	in predominant wind direction shall be	wind directions (max GLC also).
	installed immediately after the plant is in	Test results of the same are enclosed
	operation.	as Enclosure-3.
3	Flow measurement device should be installed	Flow measurement device is installed at
5	at the outlet of ETP.	the outlet of ETP.
4	Proposed Expansion of cane crushing and co-	Unit has installed ESP as APCS.
•	genration plant to reduce the emission of	
	particulate matter and gases Electrostatic	
	precipitator shall be installed and connected	
	with Boiler duct.	
5	To control the air emission from power plant	Unit has installed stack height of 72
-	a stack of about 72 mts from the ground level	mts from the ground level and the
	for the boiler and 8 mt. above ground for DG	SPM emissions are well within in the
	sety would be provided. The SPM emission	stipulated norms.
	from the stack shall be less than 150 mg/nm3.	Test results are enclosed as
	The exhaust stream from the boiler will be	Enclosure -3.
	used for the process.	
6	For minimizing the escape of SO <sub>2</sub> from the	Condition noted and complied.
	Sulpherisation process, cane juice will be	-
	used as scrubber media which will be reused	
	in the process.	
7	Total fresh Water requirtement shall not	Unit has valid NOC from CGWA
	ecxceed 7000 KL/day on 10,000 TCD and	regarding ground water abstraction.
	shall be met from the ground water through	Copy of the CGWA NOC enclosed as
	tube well. Waste water generation shall not	Enclosure-4.
	be more than 1000 m3/day in season and 200	
	m3/day in off-season. Permission shall be	
	obtained from the Competent Atuhortity for	
	withdrawal of ground water. No additional	
	Bore well be installed.	
8	The Process and domestic effluents shall not	Unit is working on the principle of the
	exceed 1000 m3/d and 16 m3/d respectively.	maximum reuse and recycling of
	After treatment through Diffusion Based	treated water.
	Activated Sludge Process, the waste water	Unit has installed ETP based on
	will be subjected to secondary Clarifier and	activated sludge process for treatment
	sludge drying bed based on activiated sludge	of effluent to achieve stipulated
	process followed by tertiary treatment. The	standards.
	BOD of the treated effluent shall be more	
	than 30 mg/l. About 80% of the treated	
	effluent will be recycled in the process and	
	20% will be utilized in irrigation. No effluent	
	shall be discharged outside the factory	
	premiees and zero discharge shall be strictly	
	followed.	

– Isha naga	ar, District – Lakhimpur, Uttar Pradesh	
9 10	Molasses shall be stored in MS tanks or in Pucca Lagoons. The Lagoons shall have propoer lining with HDPE and shall be kept in proper conditions to prevent ground water pollution. As per the CPCB/ SPCB recommendations, storage shall not exceed 15 days capacity. The solid waste generated from the process	Unit has constructed MS tank for storage of molasses (storage is of 15 days capacity). Boiler ash along with filter cake,
	will be mainly bagasse, fliter cake (press mud) and boiler ash, 100 % Bagasse shall be reused as fuel in the boiler and excess bagasse, if any shall be sent to other sugar plants for power generation. Molasses will be sent to the Distillery. 32 TPD of boiler Ash shall be sold to brick manufacturers. Sludge from the scrubber shall be dried and disposed of in the low lying areas. ETP sludge shall be used as fertilizer by the farmers. Used batteries and waste Lubricating oil shall be sold to authorized recycler.	sludge is used as manure.
11	Adequate green belt shall be provided all around the plant premises (approximately 33 % of the area.)	Unit has maintained 33 % of green belt area. Green belt photographs are enclosed as enclosure-5
12	The industry shall take adequate water conservation measures including providing minimum six (06) RWH pits of size 2.34 × 2.34 ×3 at peak rainfall intensity.	Unit has valid NOC from CGWA and unit is complying the NOC conditions regarding rain water harvesting. Copy of the CGWA <b>NOC is enclosed as</b> <b>enclosure-4.</b>
13	CREP Guidelines for the Sugar industries shall be followed by the unit. The capacity of Lagoon shall be as per the CPCB Guidelines.	Condition noted and complied.
14	Commitments made during the public Hearing shall be complied with.	Commitments made during public hearing were complied.
15	Environmental Corporate Responsibility (ECR) plan along with budgetary provision amounting to 2% of total project profit shall be submitted (within the month) on need base assessment study in the study area. Income generating measures which can help in upliftment pf weaker section of society consistent with the traditional skills of the people indentified. The programmes can include activities such as old age homes, rain water harvesting provisions in nearby areas, development of fodder farm, fruit bearing orchards, vocational training etc. In addition, vocational training for individuals shall be imparted so that poor section of society can take up self-employment and jobs. Separate budget for community development activities	Unit is regularly have budgetary provision amounting to 2 % of total benefit. Unit is regularly organising programmes related to social awareness and safeguards the environment.

_		
	and income generating programmers shall be specified.	
16	The company shall provide housing for construction labour within the site with all necessary infrastrucure and facilities such as fuel for cooking, mobile toilets, safe drinking water, medical health care, creche etc. The housing may be in the form of temporary structures and to be removed after the completion of the project.	The temporary housing facilities were provided to the construction labours. As it was expansion project, unit was already having residence facilities.
17	All storm water drain and conveyor belt should be covered.	Condition noted.
18	Any litigation pending in the Courts of law it shall be binding on project proponent.	No any litigation pending in the courts of law.
19	Parking facility should be provided within the project premises.	Parking facility is provided within the project premises
20	Any appeal against this environmental clearance shall be with the National Green Tribunal, if prefered within a period of 30 days as prescribed under section 11 of the National Environment Appellate Authority Act, 1997.	
21	All the exisitng boilers of capacities 20 TPH, 25 TPH and 15 TPH shall be dismatched as mentioned during the presentation.	Condition Noted and complied.

# Chapter-3 Details of Environmental Monitoring

### 3.1 AMBIENT AIR QUALITY MONITORING

### 3.1.1 Ambient air Quality Monitoring Stations

Ambient air quality monitoring has been carried out at 4 locations; Near Main Gate (Factory Premises) of the project site, village: Allipur village, Khamaria Pandit village and in village; Aira. This will enable to have a comparative analytical understanding about air quality and the changes in the air environment in the study area with respect to the condition prevailing. The location of the ambient air quality monitoring stations is given in Table **-3.1**: -

Sr. No	Location Code	Location Name/Description	Environmental Setting of surrounding	Date of Monitoring
1.	AAQ-1	Near Main Gate (Factory Premises) (Station No: 1)	Industrial	07.07.2022 to 08.07.2022
2.	AAQ-2	Village: Allipur (Station No: 2)	Residential	07.07.2022 to 08.07.2022
3.	AAQ-3	Village: Khamaria Pandit (Station No: 3)	Residential	08.07.2022 to 09.07.2022
4.	AAQ-4	Village; Aira (Station No: 4)	Residential	08.07.2022 to 09.07.2022

Table-3.1:Details of Ambient Air Quality Monitoring Stations

### AAQ-1: Near Main Gate (Factory Premises) (Station No: 1)

The sampler was placed near Main gate and was free from any obstructions. Surroundings of the sampling site represent industrial environmental setting.

### AAQ-2-4: Village: Allipur, Khamaria Pandit, and Aira,

The sampler was placed at village: Allipur, Khamaria Pandit, and Aira were free from any obstructions. Surroundings of the sampling site represent village environmental setting.

### 3.1.2 Ambient Air Quality Monitoring Methodology

Monitoring was conducted in respect of the following parameters:

- Respirable Suspended Particulate Matter (PM<sub>10</sub>)
- Fine Particulate Matter (PM<sub>2.5</sub>)
- Sulphur Dioxide (SO<sub>2</sub>)
- Oxides of Nitrogen (NO<sub>X</sub>)

The duration of sampling of  $PM_{10}$ ,  $PM_{2.5}$ ,  $SO_2$  and  $NO_X$  was 24 hourly continuous sampling per day duration monitoring. The monitoring was conducted for one day at the location. This is to allow a comparison with the National Ambient Air Quality Standards.

EC Compliance April, 2022 to September, 2022

The air samples were analyzed as per standard methods specified by Central Pollution Control Board (CPCB) and IS: 5182. The techniques used for ambient air quality monitoring and minimum detectable levels are given in **Table-3.2**.

Fine Particulate Sampler instruments have been used for monitoring Particulate Matter 2.5 ( $PM_{2.5}$  i.e. <2.5 microns), and Respirable Dust Sampler with gaseous sampling attachment was used for sampling Respirable fraction (<10 microns), gaseous pollutants like SO<sub>2</sub>, and NOx.

Sr. No	Parameter	Technique	Range of testing /limit of detection
1.	Respirable Suspended Particulate Matter (PM <sub>10</sub> )	Respirable Dust Sampler, with cyclone separator, Gravimetric Method	5.0 - 1200
2.	Fine Particulate Matter (PM <sub>2.5</sub> )	FineParticulateSampler,Gravimetric Method	2.0 - 500
3.	Sulphur dioxide	Modified West and Gaeke	5.0 - 1050
4.	Oxides of Nitrogen	Jacob & Hochheiser	6.0 - 750

Table-3.2Techniques used for Ambient Air Quality Monitoring

# **3.1.3** Ambient Air Quality Monitoring Results at Near Main Gate (Factory Premises) (Station No: 1)

The detailed on-site monitoring results of  $PM_{2.5}$ ,  $PM_{10}$ ,  $SO_2$  and  $NO_X$  are presented in **Table-3.3**.

 Table-3.3

 Ambient Air Quality Monitoring Results at Near Main Gate (Factory Premises) (Station No: 1)

Sr. No	Particulars	Protocol	Unit	Result	Range of testing /limit of detection	Standard as per NAAQS; dated 18/11/ 2009
1	Particulate matters size less than 10 µm (PM <sub>10</sub> )	IS: 5182 (Part-23): 2006 Reaffirmed: 2017	$\mu g/m^3$	86.3	5.0 - 1200	For 24 hour =100
2	Particulate matters size less than 2.5 µm (PM <sub>2.5</sub> )	IS: 5182 (Part-24): 2019	µg/m <sup>3</sup>	50.36	2.0 - 500	For 24 hour =60
3	Sulphur Dioxides (SO <sub>2</sub> )	IS: 5182 (Part-2): 2001 Reaffirmed: 2017	µg/m <sup>3</sup>	14.49	5.0 - 1050	For 24 hour =80
4	Oxides of nitrogen (NO <sub>X</sub> )	IS: 5182 (Part-6): 2006 Reaffirmed: 2017	$\mu g/m^3$	21.05	6.0 - 750	For 24 hour =80

EC Compliance April, 2022 to September, 2022

**3.1.4 Ambient Air Quality Monitoring Results at Village: Allipur (Station No: 2)** The detailed on-site monitoring results of PM<sub>2.5</sub>, PM<sub>10</sub>, SO<sub>2</sub> and NOx are presented in Table **3.4**.

Sr. No	Particulars	Protocol	Unit	Result	Range of testing /limit of detection	Standard as per NAAQS; dated 18/11/ 2009
1	Particulate matters size less than 10 µm (PM <sub>10</sub> )	IS: 5182 (Part-23): 2006 Reaffirmed: 2017	µg/m <sup>3</sup>	81.6	5.0 - 1200	For 24 hour =100
2	Particulate matters size less than 2.5 µm (PM <sub>2.5</sub> )	IS: 5182 (Part-24): 2019	µg/m <sup>3</sup>	48.63	2.0 - 500	For 24 hour =60
3	Sulphur Dioxides (SO <sub>2</sub> )	IS: 5182 (Part-2): 2001 Reaffirmed: 2017	µg/m³	12.06	5.0 - 1050	For 24 hour =80
4 Oxides of nitrogen (NO <sub>x</sub>		IS: 5182 (Part-6): 2006 Reaffirmed: 2017	µg/m <sup>3</sup>	17.82	6.0 - 750	For 24 hour =80

 Table-3.4

 Ambient Air Quality Monitoring Results at Village: Allipur (Station No: 2)

**3.1.5** Ambient Air Quality Monitoring Results at Village: Khamaria Pandit (Station No: 3) The detailed on-site monitoring results of PM<sub>2.5</sub>, PM<sub>10</sub>, SO<sub>2</sub> and NO<sub>X</sub> are presented in Table-**3.5**.

 Table-3.5

 Ambient Air Quality Monitoring Results at Village: Khamaria Pandit (Station No: 3)

Sr. No	Particulars	Protocol	Unit	Result	Range of testing /limit of detection	Standard as per NAAQS; dated 18/11/ 2009
1	Particulate matters size less than 10 µm (PM <sub>10</sub> )	IS: 5182 (Part-23): 2006 Reaffirmed: 2017	µg/m <sup>3</sup>	81.9	5.0 - 1200	For 24 hour =100
2	Particulate matters size less than 2.5 µm (PM <sub>2.5</sub> )	IS: 5182 (Part-24): 2019	µg/m <sup>3</sup>	51.23	2.0 - 500	For 24 hour =60
3	Sulphur Dioxides (SO <sub>2</sub> )	IS: 5182 (Part-2): 2001 Reaffirmed: 2017	$\mu g/m^3$	12.86	5.0 - 1050	For 24 hour =80
4	Oxides of nitrogen (NO <sub>X</sub> )	IS: 5182 (Part-6): 2006 Reaffirmed: 2017	$\mu g/m^3$	18.47	6.0 - 750	For 24 hour =80

EC Compliance April, 2022 to September, 2022

### 3.1.6 Ambient Air Quality Monitoring Results at Village; Aira (Station No: 4) The detailed on-site monitoring results of PM<sub>2.5</sub>, PM<sub>10</sub>, SO<sub>2</sub> and NO<sub>x</sub> are presented in Table-3.6.

Sr. No	Particulars	Protocol	Unit	Result	Range of testing /limit of detection	Standard as per NAAQS; dated 18/11/ 2009
1	Particulate matters size less than 10 μm (PM <sub>10</sub> )	IS: 5182 (Part-23): 2006 Reaffirmed: 2017	µg/m <sup>3</sup>	80.5	5.0 - 1200	For 24 hour =100
2	Particulate matters size less than 2.5 μm (PM <sub>2.5</sub> )	IS: 5182 (Part-24): 2019	µg/m <sup>3</sup>	42.22	2.0 - 500	For 24 hour =60
3	Sulphur Dioxides (SO <sub>2</sub> )	IS: 5182 (Part-2): 2001 Reaffirmed: 2017	µg/m <sup>3</sup>	11.38	5.0 - 1050	For 24 hour =80
4	Oxides of nitrogen (NO <sub>X</sub> )	IS: 5182 (Part-6): 2006 Reaffirmed: 2017	µg/m <sup>3</sup>	17.49	6.0 - 750	For 24 hour =80

 Table-3.6

 Ambient Air Quality Monitoring Results at Village: Aira (Station No: 4)

### 3.1.7 Discussion on Ambient Air Quality in the Study Area

The value of PM<sub>10</sub> at Ambient Air Monitoring Station No: 1, 2, 3 & 4 are 86.3  $\mu$ g/m<sup>3</sup>, 81.6  $\mu$ g/m<sup>3</sup>, 81.9  $\mu$ g/m<sup>3</sup> & 80.5  $\mu$ g/m<sup>3</sup> respectively which were within permissible limit of 100  $\mu$ g/m<sup>3</sup> and PM<sub>2.5</sub> levels are 50.36  $\mu$ g/m<sup>3</sup> at Station No: 1, 48.63  $\mu$ g/m<sup>3</sup> at Station No: 2, 51.23  $\mu$ g/m<sup>3</sup> at Station No: 3 and 42.22  $\mu$ g/m<sup>3</sup> at Station No: 4, were also observed within permissible limit of 60  $\mu$ g/m<sup>3</sup> (for residential, rural and other areas as stipulated in the National Ambient Air Quality Standards). SO<sub>2</sub> ranges between 11.38  $\mu$ g/m<sup>3</sup> to 14.49  $\mu$ g/m<sup>3</sup> and NO<sub>x</sub> ranges between 17.49  $\mu$ g/m<sup>3</sup> to 21.05  $\mu$ g/m<sup>3</sup> was also observed within the corresponding stipulated limits (Limit for SO<sub>2</sub> and NO<sub>x</sub>; 80  $\mu$ g/m<sup>3</sup>) at all of the 3 monitoring locations. Station wise variation of ambient air quality parameters has been graphically shown in **Figure-3.1 to 3.4**.

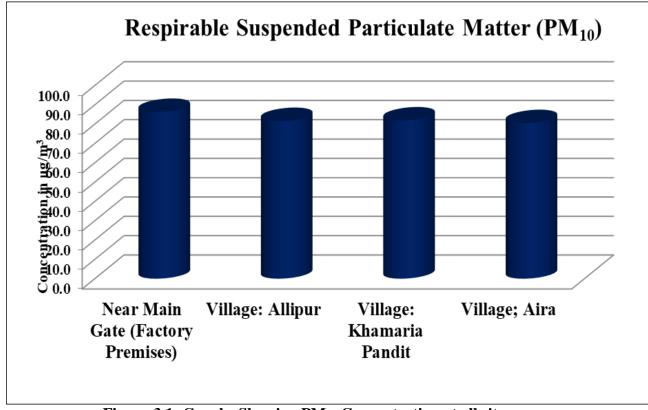


Figure-3.1: Graphs Showing PM<sub>10</sub> Concentration at all sites

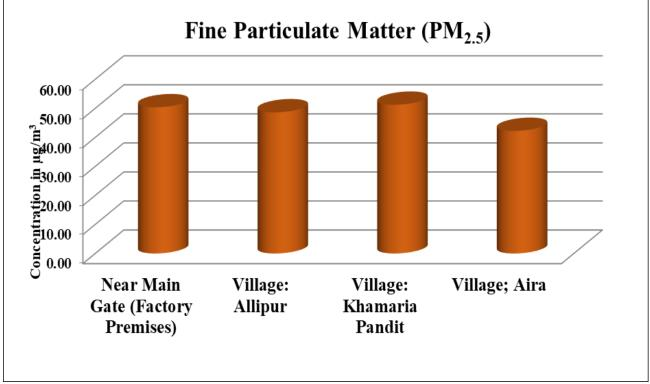


Figure-3.2: Graphs Showing PM<sub>2.5</sub> Concentration at all sites

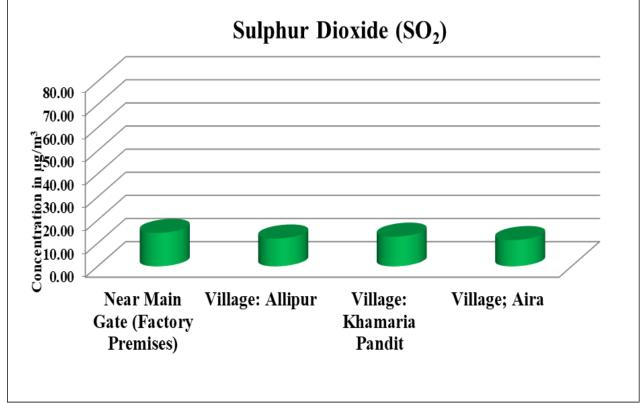


Figure-3.3: Graphs Showing SO<sub>2</sub> Concentration at all sites

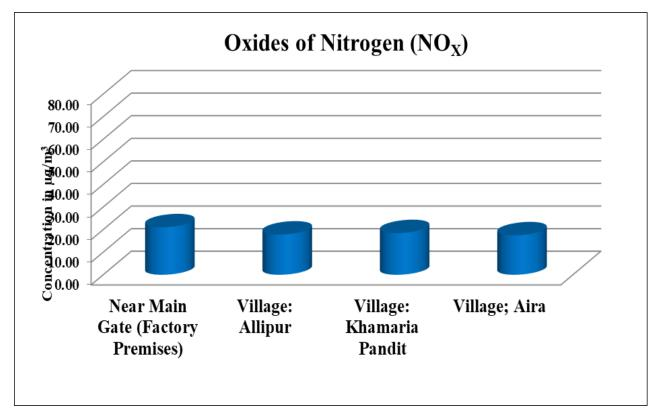


Figure-3.4: Graphs Showing NO<sub>x</sub> Concentration at all sites

### 3.2 STACK EMISSION MONITORING

Stack Emission monitoring was carried out by EPA approved Laboratory on date 01.04.2022 for the installed 70 TPH & 150 TPH boiler (attached with Bag Filters & ESP as air pollution control device with a stack height of 40 meter & 72 meter).

### 3.2.1 Stack Emission Monitoring Methodology

Monitoring was conducted in respect of the following parameters:

• Particulate Matter (PM)

The Method used for Stack Emission monitoring and range of testing with CPCB standard are given in **Table-3.7.** 

Sr. No.	Parameter	Unit	Protocol	Result	Range of Testing/ Limit of Detection	Standard (as per CPCB)
Stack-1	Particulate Matter	mg/Nm <sup>3</sup>	IS: 11255 (Part-1): 1985 Reaffirmed: 2019	78.6	2.0 - 1000	150
Stack-2	Particulate Matter	mg/Nm <sup>3</sup>	IS: 11255 (Part-1): 1985 Reaffirmed: 2019	81.3	2.0 - 1000	150

Table-3.7:Details of Stack Emission Monitoring Results

### 3.3 AMBIENT NOISE MONITORING

### 3.3.1 Ambient Noise Monitoring Locations

The main objective of noise monitoring in the study area is to assess the present ambient noise levels near project site due to various industrial activities and increased vehicular movement. A preliminary reconnaissance survey has been undertaken to identify the major noise generating sources in the area. Ambient noise monitoring was conducted at 1 location as given in **Table-3.8**.

 Table-3.8:

 Details of Ambient Noise Monitoring Stations

Sr. No	Location Code	Location name and description	Date of Monitoring
1.	NQ-1	Project site	08/07/2022 to 09/07/2022

### 3.3.2 Methodology of Noise Monitoring

Noise levels were measured using sound level meter. Noise level monitoring was carried out continuously for 24-hours with one-hour interval starting at 06:00 hrs to 06:00 hrs next day. The noise levels were monitored on working days only. During each hour Leq were directly computed by the instrument based on the sound pressure levels. Monitoring was carried out at 'A' response.

### 3.3.3 Ambient Noise Monitoring Results

The location wise ambient noise monitoring results is summarized in **Table-3.9**. The noise levels are graphically presented in **Figure-3.5**.

EC Compliance April, 2022 to September, 2022

	Table-3.9: Ambient Noise Monitoring Results							
	Ambient Noise Level							
Sr. No.	Parameter   Unit   DAY TIME   NIGHT TIME							
1	Equivalent sound level	dB(A)	62.4	49.6				

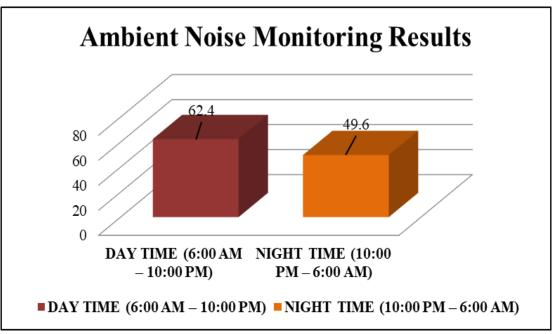


Figure-3.5: Day and Night Time noise Level at Near admin block

Noise	Noise Standards as per CPCB Schedule rule 3(1) and 4(1)										
AreaCategory ofLimits in dB(A) Leq											
Code	Area/Zone	Day Time	Night Time								
А	Industrial Area	75	70								
В	Commercial Area	65	55								
С	Residential Area	55	45								
D	Silence Zone	50	40								

# 3.3.4 Discussion on Ambient Noise Levels in the Study Area Day Time Noise Levels (L<sub>day</sub>):

The day time noise level at monitoring station was found 62.4 dB(A), which is within limits prescribed for industrial area i.e. 75 db (A).

# Night Time Noise Levels (Lnight):

The night time noise level at monitoring station was found 49.6 dB(A), which is within limit prescribed for industrial area i.e. 70 dB (A).

EC Compliance April, 2022 to September, 2022

### 3.4 GROUND WATER QUALITY MONITORING

### **3.4.1** Ground water Quality Monitoring Locations

Keeping in view the importance of ground water, sample of ground water was collected from the project site for the assessment of impacts of the project on the groundwater quality. Water sample was collected from the project site. The sample was analyzed for various parameters to compare with the standards for Ground water as per IS: 10500 for Groundwater

parameters to compare with the standards for Ground water as per IS: 10500 for Groundwater sources. The details of water sampling locations are given in **Table-3.10**. **Table-3.10**:

Sr. No	Location Code	Location name and description	Date of Monitoring
1.	GW-1	Borewell Water	01 <sup>st</sup> April, 2022
2.	GW-1	Borewell Water	08 <sup>th</sup> May, 2022
3.	GW-1	Borewell Water	04 <sup>th</sup> June, 2022
4.	GW-1	Borewell Water	09 <sup>th</sup> July, 2022
5.	GW-1	Borewell Water	19 <sup>th</sup> August, 2022
6.	GW-1	Borewell Water	23 <sup>rd</sup> September-2022

**Details of Water Quality Monitoring Station** 

### 3.4.2 Methodology of ground water Quality Monitoring

Sampling of ground water was carried out on 01.04.2022, 08.05.2022, 04.06.2022, 09.07.2022, 19.08.2022 and 23.09.2022. Samples were collected as grab sample and sampling forms are filled in as per the sampling plan. The preservative sample were properly added to preserve as per standard operating procedures (SOP) and stored immediately in ice boxes, which were ensured for appropriate temperatures. Sample for chemical analysis was collected in polyethylene carboys. Sample collected for metal content were acidified to <2 pH with 1 ml HNO<sub>3</sub>. A sample for bacteriological analysis was collected in sterilized glass bottles.

Soon after the completion of sampling, chain of custody sheets for the samples are filled in and then they were transported by road to Environmental & Technical Research Centre, Lucknow for further analysis. Proper care was taken during packing and transportation of samples. All the samples reached the central laboratory within the holding times for different parameters. After ensuring the same the samples were forwarded immediately for analysis.

The samples were analyzed as per the standard procedures specified in 'Standard Methods for the Examination of Water and Wastewater' published by American Public Health Association (APHA) and CPCB. The analytical techniques and the test methods adopted for testing of ground water are given in **Table-3.11 to Table-3.16**.

### 3.4.3 Ground water Quality Monitoring Results

The detailed Ground water quality monitoring results are presented in **Table-3.11 to Table-3.16.** 

EC Compliance April, 2022 to September, 2022

		Gro	und water Quality Results a	t Borewell	Water (April, 2	2022)	
Sr. No	Test Parameter	Unit	Protocol/Test Method	Result	Range of testing /limit of detection	105	Standard 00: 2012
			Physico-chemical Para	motors	,	Desirable	Permissible
1	Colour	Hazen	IS: 3025 (Part-4): 1983 Reaffirmed: 2017	<5.0	5 - 30	5	15
2	Odour	-	IS: 3025 (Part-5): 1983 Reaffirmed: 2017	Agreeable	Qualitative	Agreeable	Agreeable
3	рН	-	APHA 23rd Ed. 2017-4500 H <sup>+</sup>	7.4	1 - 14	6.5-8.5	No Relaxation
4	Turbidity	NTU	APHA 23 <sup>rd</sup> Ed. 2017-2130 B	BDL	2 - 40	1	5
5	Total Dissolved Solids (TDS)	mg/l	IS: 3025 (Part-16): 1984 Reaffirmed: 2017	428.0	10 - 5000	500	2000
6	Ammonia (as total ammonia-N)	mg/l	APHA 23 <sup>rd</sup> Ed. 2017-4500-NH <sub>3</sub> F	BDL	0.5 - 2.0	0.5	No Relaxation
7	Anionic Detergents (as MBAS)	mg/l	APHA 23 <sup>rd</sup> Ed. 2017-5540 C	BDL	0.05 - 0.5	0.2	1.0
8	Calcium as Ca	mg/l	IS: 3025 (Part-40): 1991 Reaffirmed: 2019	60.8	2.0 - 600	75	200
9	Magnesium as Mg	mg/l	APHA 23rd Ed. 2017-3500 Mg, B	27.21	0.1 - 200	30	100
10	Chloride as Cl	mg/l	APHA 23rd Ed. 2017-4500-CI-B	30.0	2.0 - 2000	250	1000
11	Fluoride as F	mg/l	APHA 23 <sup>rd</sup> Ed. 2017-4500 F <sup>-</sup> C	0.42	0.02 - 5.0	1.0	1.5
12	Free Residual Chlorine	mg/l	IS: 3025 (Part-26): 1986 Reaffirmed: 2019	BDL	0.1 - 5.0	0.2	1.0
13	Nitrate as NO <sub>3</sub>	mg/l	IS: 3025 (Part-34): 1986 Reaffirmed: 2019	6.4	1.0 - 70	45	No Relaxation
14	Phenolic Compound (as C <sub>6</sub> H <sub>5</sub> OH)	mg/l	APHA 23rd Ed. 2017-5530 C	BDL	0.001 - 0.005	0.001	0.002
15	Sulphate as SO <sub>4</sub>	mg/l	APHA 23 <sup>rd</sup> Ed. 2017-4500- SO4 <sup>2-</sup>	30.0	1.0 - 500	200	400
16	Alkalinity as CaCO <sub>3</sub>	mg/l	APHA 23rd Ed. 2017-2320 B	288.0	2.0 - 1000	200	600
17	Total Hardness as CaCO3	mg/l	APHA 23rd Ed. 2017-2340 C	264.0	5.0 - 800	200	600
18	Aluminium as Al	mg/l	APHA 23 <sup>rd</sup> Ed. 2017-3120 B (ICP-OES)	BDL	0.015 - 5.0	0.03	0.2
19	Boron as B	mg/l	APHA 23 <sup>rd</sup> Ed. 2017-3120 B (ICP-OES)	BDL	0.05 - 2.0	0.5	1.0
20	Copper as Cu	mg/l	APHA 23 <sup>rd</sup> Ed. 2017-3120 B (ICP-OES)	BDL	0.03 - 10	0.05	1.5
21	Iron as Fe	mg/l	APHA 23 <sup>rd</sup> Ed. 2017-3120 B (ICP-OES)	0.11	0.05 - 20	0.3	No Relaxation
22	Manganese as Mn	mg/l	APHA 23 <sup>rd</sup> Ed. 2017-3120 B (ICP-OES)	0.02	0.02 - 5.0	0.1	0.3
23	Zinc as Zn	mg/l	APHA 23 <sup>rd</sup> Ed. 2017-3120 B (ICP-OES)	0.43	0.05 - 15	5	15
24	Cadmium as Cd	mg/l	APHA 23 <sup>rd</sup> Ed. 2017-3120 B (ICP-OES)	BDL	0.05 - 2.0	0.003	No Relaxation
25	Lead as Pb	mg/l	APHA 23 <sup>rd</sup> Ed. 2017-3120 B (ICP-OES)	BDL	0.01 - 10	0.01	No Relaxation
26	Mercury as Hg	µg/l	APHA 23 <sup>rd</sup> Ed. 2017-3120 B (ICP-OES)	BDL	0.5 - 1000	1.0	No Relaxation
27	Nickel as Ni	mg/l	APHA 23 <sup>rd</sup> Ed. 2017-3120 B (ICP-OES)	BDL	0.05 - 5.0	0.02	No Relaxation
28	Arsenic as As	mg/l	APHA 23 <sup>rd</sup> Ed. 2017-3120 B (ICP-OES)	BDL	0.02 - 2	0.01	0.05
29	Total Chromium	mg/l	APHA 23 <sup>rd</sup> Ed. 2017-3120 B (ICP-OES)	BDL	0.03 - 5.0	0.05	No Relaxation
		1000-	Microbiological Para	meters	1	<u> </u>	
30	E. coli	MPN/ 100 ml	IS: 1622 - 1981 Reaffirmed: 2019	Absent	≥ 2 MPN Present or Absent per 100 ml		detected in any nl sample
31	T. coli	MPN/ 100 ml	IS: 1622 - 1981 Reaffirmed: 2019	Absent	≥ 2 MPN Present or Absent per 100 ml	Shall not be	e detected in any nl sample
		100 III	Realinea, 2017	L	1	1001	in sumpre

# Table-3.11:Ground water Quality Results at Borewell Water (April, 2022)

EC Compliance April, 2022 to September, 2022

	Ground water Quality Results at Borewell Water (May 2022)											
Sr. No	Test Parameter	Unit	Protocol/Test Method	Result	Range of testing /limit of detection	105	Standard 00: 2012					
			Physico-chemical Para	motors		Desirable	Permissible					
1	Colour	Hazen	IS: 3025 (Part-4): 1983 Reaffirmed: 2017	<5.0	5 - 30	5	15					
2	Odour	-	IS: 3025 (Part-5): 1983 Reaffirmed: 2017	Agreeable	Qualitative	Agreeable	Agreeable					
3	рН	-	APHA 23rd Ed. 2017-4500 H <sup>+</sup>	7.5	1 - 14	6.5-8.5	No Relaxation					
4	Turbidity	NTU	APHA 23 <sup>rd</sup> Ed. 2017-2130 B	BDL	2 - 40	1	5					
5	Total Dissolved Solids (TDS)	mg/l	IS: 3025 (Part-16): 1984 Reaffirmed: 2017	406.4	10 - 5000	500	2000					
6	Ammonia (as total ammonia-N)	mg/l	APHA 23rd Ed. 2017-4500-NH3 F	BDL	0.5 - 2.0	0.5	No Relaxation					
7	Anionic Detergents (as MBAS)	mg/l	APHA 23rd Ed. 2017-5540 C	BDL	0.05 - 0.5	0.2	1.0					
8	Calcium as Ca	mg/l	IS: 3025 (Part-40): 1991 Reaffirmed: 2019	59.2	2.0 - 600	75	200					
9	Magnesium as Mg	mg/l	APHA 23rd Ed. 2017-3500 Mg, B	29.16	0.1 - 200	30	100					
10	Chloride as Cl	mg/l	APHA 23rd Ed. 2017-4500-CI-B	28.0	2.0 - 2000	250	1000					
11	Fluoride as F	mg/l	APHA 23 <sup>rd</sup> Ed. 2017-4500 F <sup>-</sup> C	0.35	0.02 - 5.0	1.0	1.5					
12	Free Residual Chlorine	mg/l	IS: 3025 (Part-26): 1986 Reaffirmed: 2019	BDL	0.1 - 5.0	0.2	1.0					
13	Nitrate as NO <sub>3</sub>	mg/l	IS: 3025 (Part-34): 1986 Reaffirmed: 2019	9.8	1.0 - 70	45	No Relaxation					
14	Phenolic Compound (as C <sub>6</sub> H <sub>5</sub> OH)	mg/l	APHA 23rd Ed. 2017-5530 C	BDL	0.001 - 0.005	0.001	0.002					
15	Sulphate as SO <sub>4</sub>	mg/l	APHA 23rd Ed. 2017-4500- SO42-	28.0	1.0 - 500	200	400					
16	Alkalinity as CaCO <sub>3</sub>	mg/l	APHA 23rd Ed. 2017-2320 B	296.0	2.0 - 1000	200	600					
17	Total Hardness as CaCO3	mg/l	APHA 23rd Ed. 2017-2340 C	268.0	5.0 - 800	200	600					
18	Aluminium as Al	mg/l	APHA 23 <sup>rd</sup> Ed. 2017-3120 B (ICP-OES)	BDL	0.015 - 5.0	0.03	0.2					
19	Boron as B	mg/l	APHA 23 <sup>rd</sup> Ed. 2017-3120 B (ICP-OES)	BDL	0.05 - 2.0	0.5	1.0					
20	Copper as Cu	mg/l	APHA 23 <sup>rd</sup> Ed. 2017-3120 B (ICP-OES)	BDL	0.03 - 10	0.05	1.5					
21	Iron as Fe	mg/l	APHA 23 <sup>rd</sup> Ed. 2017-3120 B (ICP-OES)	0.12	0.05 - 20	0.3	No Relaxation					
22	Manganese as Mn	mg/l	APHA 23 <sup>rd</sup> Ed. 2017-3120 B (ICP-OES)	0.02	0.02 - 5.0	0.1	0.3					
23	Zinc as Zn	mg/l	APHA 23 <sup>rd</sup> Ed. 2017-3120 B (ICP-OES)	0.38	0.05 - 15	5	15					
24	Cadmium as Cd	mg/l	APHA 23 <sup>rd</sup> Ed. 2017-3120 B (ICP-OES)	BDL	0.05 - 2.0	0.003	No Relaxation					
25	Lead as Pb	mg/l	APHA 23 <sup>rd</sup> Ed. 2017-3120 B (ICP-OES)	BDL	0.01 - 10	0.01	No Relaxation					
26	Mercury as Hg	µg/l	APHA 23 <sup>rd</sup> Ed. 2017-3120 B (ICP-OES)	BDL	0.5 - 1000	1.0	No Relaxation					
27	Nickel as Ni	mg/l	APHA 23 <sup>rd</sup> Ed. 2017-3120 B (ICP-OES)	BDL	0.05 - 5.0	0.02	No Relaxation					
28	Arsenic as As	mg/l	APHA 23 <sup>rd</sup> Ed. 2017-3120 B (ICP-OES)	BDL	0.02 - 2	0.01	0.05					
29	Total Chromium	mg/l	APHA 23 <sup>rd</sup> Ed. 2017-3120 B (ICP-OES)	BDL	0.03 - 5.0	0.05	No Relaxation					
		MDM	Microbiological Para	meters		C1. 11 / 2	1-4					
30	E. coli	MPN/ 100 ml	IS: 1622 - 1981 Reaffirmed: 2019	Absent	≥ 2 MPN Present or Absent per 100 ml	100 r	detected in any nl sample					
31	T. coli	MPN/ 100 ml	IS: 1622 - 1981 Reaffirmed: 2019	Absent	≥ 2 MPN Present or Absent per 100 ml		e detected in any nl sample					

# Table-3.12:Ground water Quality Results at Borewell Water (May 2022)

EC Compliance April, 2022 to September, 2022

		Gro	ound water Quality Results a	at Borewell	Water (June, 2	.022)	
Sr. No	Test Parameter	Unit	Protocol/Test Method	Result	Range of testing /limit of detection	105	Standard 00: 2012
110					, mile of detection	Desirable	Permissible
			Physico-chemical Para IS: 3025 (Part-4): 1983	ameters			
1	Colour	Hazen	Reaffirmed: 2017	<5.0	5 - 30	5	15
2	Odour	-	IS: 3025 (Part-5): 1983 Reaffirmed: 2017	Agreeable	Qualitative	Agreeable	Agreeable
3	рН	-	APHA 23 <sup>rd</sup> Ed. 2017-4500 H <sup>+</sup>	7.5	1 - 14	6.5-8.5	No Relaxation
4	Turbidity Total Dissolved Solids	NTU	APHA 23 <sup>rd</sup> Ed. 2017-2130 B	BDL	2 - 40	1	5
5	(TDS)	mg/l	IS: 3025 (Part-16): 1984 Reaffirmed: 2017	436.8	10 - 5000	500	2000
6	Ammonia (as total ammonia-N)	mg/l	APHA 23 <sup>rd</sup> Ed. 2017-4500-NH <sub>3</sub> F	BDL	0.5 - 2.0	0.5	No Relaxation
7	Anionic Detergents (as MBAS)	mg/l	APHA 23 <sup>rd</sup> Ed. 2017-5540 C	BDL	0.05 - 0.5	0.2	1.0
8	Calcium as Ca	mg/l	IS: 3025 (Part-40): 1991 Reaffirmed: 2019	59.2	2.0 - 600	75	200
9	Magnesium as Mg	mg/l	APHA 23rd Ed. 2017-3500 Mg, B	34.99	0.1 - 200	30	100
10	Chloride as Cl	mg/l	APHA 23rd Ed. 2017-4500-CI-B	26.0	2.0 - 2000	250	1000
11	Fluoride as F	mg/l	APHA 23 <sup>rd</sup> Ed. 2017-4500 F <sup>-</sup> C	0.41	0.02 - 5.0	1.0	1.5
12	Free Residual Chlorine	mg/l	IS: 3025 (Part-26): 1986 Reaffirmed: 2019	BDL	0.1 - 5.0	0.2	1.0
13	Nitrate as NO <sub>3</sub>	mg/l	IS: 3025 (Part-34): 1986 Reaffirmed: 2019	10.2	1.0 - 70	45	No Relaxation
14	Phenolic Compound (as C <sub>6</sub> H <sub>5</sub> OH)	mg/l	APHA 23rd Ed. 2017-5530 C	BDL	0.001 - 0.005	0.001	0.002
15	Sulphate as SO <sub>4</sub>	mg/l	APHA 23rd Ed. 2017-4500- SO42-	36.0	1.0 - 500	200	400
16	Alkalinity as CaCO <sub>3</sub>	mg/l	APHA 23rd Ed. 2017-2320 B	316.0	2.0 - 1000	200	600
17	Total Hardness as CaCO <sub>3</sub>	mg/l	APHA 23 <sup>rd</sup> Ed. 2017-2340 C	292.0	5.0 - 800	200	600
18	Aluminium as Al	mg/l	APHA 23 <sup>rd</sup> Ed. 2017-3120 B (ICP-OES)	BDL	0.015 - 5.0	0.03	0.2
19	Boron as B	mg/l	APHA 23 <sup>rd</sup> Ed. 2017-3120 B (ICP-OES)	BDL	0.05 - 2.0	0.5	1.0
20	Copper as Cu	mg/l	APHA 23 <sup>rd</sup> Ed. 2017-3120 B (ICP-OES)	BDL	0.03 - 10	0.05	1.5
21	Iron as Fe	mg/l	APHA 23 <sup>rd</sup> Ed. 2017-3120 B (ICP-OES)	0.14	0.05 - 20	0.3	No Relaxation
22	Manganese as Mn	mg/l	APHA 23 <sup>rd</sup> Ed. 2017-3120 B (ICP-OES)	0.08	0.02 - 5.0	0.1	0.3
23	Zinc as Zn	mg/l	APHA 23 <sup>rd</sup> Ed. 2017-3120 B (ICP-OES)	0.29	0.05 - 15	5	15
24	Cadmium as Cd	mg/l	APHA 23 <sup>rd</sup> Ed. 2017-3120 B (ICP-OES)	BDL	0.05 - 2.0	0.003	No Relaxation
25	Lead as Pb	mg/l	APHA 23 <sup>rd</sup> Ed. 2017-3120 B (ICP-OES)	BDL	0.01 - 10	0.01	No Relaxation
26	Mercury as Hg	μg/l	APHA 23 <sup>rd</sup> Ed. 2017-3120 B (ICP-OES)	BDL	0.5 - 1000	1.0	No Relaxation
27	Nickel as Ni	mg/l	APHA 23 <sup>rd</sup> Ed. 2017-3120 B (ICP-OES)	BDL	0.05 - 5.0	0.02	No Relaxation
28	Arsenic as As	mg/l	APHA 23 <sup>rd</sup> Ed. 2017-3120 B (ICP-OES)	BDL	0.02 - 2	0.01	0.05
29	Total Chromium	mg/l	APHA 23 <sup>rd</sup> Ed. 2017-3120 B (ICP-OES)	BDL	0.03 - 5.0	0.05	No Relaxation
			Microbiological Para	meters			
30	E. coli	MPN/ 100 ml	IS: 1622 - 1981 Reaffirmed: 2019	Absent	≥ 2 MPN Present or Absent per 100 ml	100 r	e detected in any nl sample
31	T. coli	MPN/ 100 ml	IS: 1622 - 1981 Reaffirmed: 2019	Absent	≥ 2 MPN Present or Absent per 100 ml		e detected in any nl sample

# Table-3.13:Ground water Quality Results at Borewell Water (June, 2022)

Table-3.14:	
Ground water Quality Results at Borewell Water (July, 2022)	

Sr. No	Test Parameter	Unit	Protocol/Test Method	Result	Range of testing /limit of detection	105	Standard 00: 2012
NU					/mint of detection	Desirable	Permissible
			Physico-chemical Para	ameters			1
1	Colour	Hazen	IS: 3025 (Part-4): 1983 Reaffirmed: 2017	<5.0	5 - 30	5	15
2	Odour	-	IS: 3025 (Part-5): 1983 Reaffirmed: 2017	Agreeable	Qualitative	Agreeable	Agreeable
3	рН	-	APHA 23rd Ed. 2017-4500 H <sup>+</sup>	7.4	1 - 14	6.5-8.5	No Relaxation
4	Turbidity	NTU	APHA 23rd Ed. 2017-2130 B	BDL	2 - 40	1	5
5	Total Dissolved Solids (TDS)	mg/l	IS: 3025 (Part-16): 1984 Reaffirmed: 2017	406.5	10 - 5000	500	2000
6	Ammonia (as total ammonia-N)	mg/l	APHA 23 <sup>rd</sup> Ed. 2017-4500-NH <sub>3</sub> F	BDL	0.5 - 2.0	0.5	No Relaxation
7	Anionic Detergents (as MBAS)	mg/l	APHA 23rd Ed. 2017-5540 C	BDL	0.05 - 0.5	0.2	1.0
8	Calcium as Ca	mg/l	IS: 3025 (Part-40): 1991 Reaffirmed: 2019	56.0	2.0 - 600	75	200
9	Magnesium as Mg	mg/l	APHA 23rd Ed. 2017-3500 Mg, B	32.076	0.1 - 200	30	100
10	Chloride as Cl	mg/l	APHA 23rd Ed. 2017-4500-CI- B	32.0	2.0 - 2000	250	1000
11	Fluoride as F	mg/l	APHA 23rd Ed. 2017-4500 F- C	0.39	0.02 - 5.0	1.0	1.5
12	Free Residual Chlorine	mg/l	IS: 3025 (Part-26): 1986 Reaffirmed: 2019	BDL	0.1 - 5.0	0.2	1.0
13	Nitrate as NO <sub>3</sub>	mg/l	IS: 3025 (Part-34): 1986 Reaffirmed: 2019	6.8	1.0 - 70	45	No Relaxation
14	Phenolic Compound (as C <sub>6</sub> H <sub>5</sub> OH)	mg/l	APHA 23rd Ed. 2017-5530 C	BDL	0.001 - 0.005	0.001	0.002
15	Sulphate as SO <sub>4</sub>	mg/l	APHA 23 <sup>rd</sup> Ed. 2017-4500- SO4 <sup>2-</sup>	30.0	1.0 - 500	200	400
16	Alkalinity as CaCO <sub>3</sub>	mg/l	APHA 23 <sup>rd</sup> Ed. 2017-2320 B	288.0	2.0 - 1000	200	600
17	Total Hardness as CaCO <sub>3</sub>	mg/l	APHA 23 <sup>rd</sup> Ed. 2017-2340 C	272.0	5.0 - 800	200	600
18	Aluminium as Al	mg/l	APHA 23 <sup>rd</sup> Ed. 2017-3120 B (ICP-OES)	BDL	0.015 - 5.0	0.03	0.2
19	Boron as B	mg/l	APHA 23 <sup>rd</sup> Ed. 2017-3120 B (ICP-OES)	BDL	0.05 - 2.0	0.5	1.0
20	Copper as Cu	mg/l	APHA 23 <sup>rd</sup> Ed. 2017-3120 B (ICP-OES)	BDL	0.03 - 10	0.05	1.5
21	Iron as Fe	mg/l	APHA 23 <sup>rd</sup> Ed. 2017-3120 B (ICP-OES)	0.18	0.05 - 20	0.3	No Relaxation
22	Manganese as Mn	mg/l	APHA 23 <sup>rd</sup> Ed. 2017-3120 B (ICP-OES)	0.03	0.02 - 5.0	0.1	0.3
23	Zinc as Zn	mg/l	APHA 23 <sup>rd</sup> Ed. 2017-3120 B (ICP-OES)	0.47	0.05 - 15	5	15
24	Cadmium as Cd	mg/l	APHA 23 <sup>rd</sup> Ed. 2017-3120 B (ICP-OES)	BDL	0.05 - 2.0	0.003	No Relaxation
25	Lead as Pb	mg/l	APHA 23 <sup>rd</sup> Ed. 2017-3120 B (ICP-OES)	BDL	0.01 - 10	0.01	No Relaxation
26	Mercury as Hg	μg/l	APHA 23 <sup>rd</sup> Ed. 2017-3120 B (ICP-OES)	BDL	0.5 - 1000	1.0	No Relaxation
27	Nickel as Ni	mg/l	APHA 23 <sup>rd</sup> Ed. 2017-3120 B (ICP-OES)	BDL 0.05 - 5.0		0.02	No Relaxation
28	Arsenic as As	mg/l	(ICP-OES)		0.02 - 2	0.01	0.05
29	Total Chromium	mg/l	APHA 23 <sup>rd</sup> Ed. 2017-3120 B (ICP-OES)	BDL	0.03 - 5.0	0.05	No Relaxation
		<b>.</b>	Microbiological Para	meters			
30	E. coli	MPN/ 100 ml	IS: 1622 - 1981 Reaffirmed: 2019	Absent	≥ 2 MPN Present or Absent per 100 ml	100 r	e detected in any nl sample
31	T. coli	MPN/ 100 ml	IS: 1622 - 1981 Reaffirmed: 2019	Absent	≥ 2 MPN Present or Absent per 100 ml		e detected in any nl sample

EC Compliance April, 2022 to September, 2022

#### **Table-3.15:**

### Ground water Quality Results at Borewell Water (August, 2022)

Sr. Test Parameter		Unit	Protocol/Test Method	Result	Range of testing /limit of detection	105	1 Standard 00: 2012
INU					/mint of detection	Desirable	Permissible
		1	Physico-chemical Para	ameters			
1	Colour	Hazen	IS: 3025 (Part-4): 1983 Reaffirmed: 2017	<5.0	5 - 30	5	15
2	Odour	-	IS: 3025 (Part-5): 1983 Reaffirmed: 2017	Agreeable	Qualitative	Agreeable	Agreeable
3	рН	-	APHA 23rd Ed. 2017-4500 H <sup>+</sup>	7.5	1 - 14	6.5-8.5	No Relaxation
4	Turbidity	NTU	APHA 23rd Ed. 2017-2130 B	BDL	2 - 40	1	5
5	Total Dissolved Solids (TDS)	mg/l	IS: 3025 (Part-16): 1984 Reaffirmed: 2017	410.2	10 - 5000	500	2000
6	Ammonia (as total ammonia-N)	mg/l	APHA 23 <sup>rd</sup> Ed. 2017-4500-NH <sub>3</sub> F	BDL	0.5 - 2.0	0.5	No Relaxation
7	Anionic Detergents (as MBAS)	mg/l	APHA 23rd Ed. 2017-5540 C	BDL	0.05 - 0.5	0.2	1.0
8	Calcium as Ca	mg/l	IS: 3025 (Part-40): 1991 Reaffirmed: 2019	60.8	2.0 - 600	75	200
9	Magnesium as Mg	mg/l	APHA 23rd Ed. 2017-3500 Mg, B	24.3	0.1 - 200	30	100
10	Chloride as Cl	mg/l	APHA 23rd Ed. 2017-4500-CI-B	30.0	2.0 - 2000	250	1000
11	Fluoride as F	mg/l	APHA 23rd Ed. 2017-4500 F-C	0.36	0.02 - 5.0	1.0	1.5
12	Free Residual Chlorine	mg/l	IS: 3025 (Part-26): 1986 Reaffirmed: 2019	BDL	0.1 - 5.0	0.2	1.0
13	Nitrate as NO <sub>3</sub>	mg/l	IS: 3025 (Part-34): 1986 Reaffirmed: 2019	8.4	1.0 - 70	45	No Relaxation
14	Phenolic Compound (as C <sub>6</sub> H <sub>5</sub> OH)	mg/l	APHA 23rd Ed. 2017-5530 C	BDL	0.001 - 0.005	0.001	0.002
15	Sulphate as SO <sub>4</sub>	mg/l	APHA 23rd Ed. 2017-4500- SO42-	26.0	1.0 - 500	200	400
16	Alkalinity as CaCO <sub>3</sub>	mg/l	APHA 23rd Ed. 2017-2320 B	276.0	2.0 - 1000	200	600
17	Total Hardness as CaCO <sub>3</sub>	mg/l	APHA 23rd Ed. 2017-2340 C	252.0	5.0 - 800	200	600
18	Aluminium as Al	mg/l	APHA 23 <sup>rd</sup> Ed. 2017-3120 B (ICP-OES)	BDL	0.015 - 5.0	0.03	0.2
19	Boron as B	mg/l	APHA 23 <sup>rd</sup> Ed. 2017-3120 B (ICP-OES)	BDL	0.05 - 2.0	0.5	1.0
20	Copper as Cu	mg/l	APHA 23 <sup>rd</sup> Ed. 2017-3120 B (ICP-OES)	BDL	0.03 - 10	0.05	1.5
21	Iron as Fe	mg/l	APHA 23 <sup>rd</sup> Ed. 2017-3120 B (ICP-OES)	0.13	0.05 - 20	0.3	No Relaxation
22	Manganese as Mn	mg/l	APHA 23 <sup>rd</sup> Ed. 2017-3120 B (ICP-OES)	0.08	0.02 - 5.0	0.1	0.3
23	Zinc as Zn	mg/l	APHA 23 <sup>rd</sup> Ed. 2017-3120 B (ICP-OES)	0.36	0.05 - 15	5	15
24	Cadmium as Cd	mg/l	APHA 23 <sup>rd</sup> Ed. 2017-3120 B (ICP-OES)	BDL	0.05 - 2.0	0.003	No Relaxation
25	Lead as Pb	mg/l	APHA 23 <sup>rd</sup> Ed. 2017-3120 B (ICP-OES)	BDL	0.01 - 10	0.01	No Relaxation
26	Mercury as Hg	µg/l	APHA 23 <sup>rd</sup> Ed. 2017-3120 B (ICP-OES)	BDL	0.5 - 1000	1.0	No Relaxation
27	Nickel as Ni	mg/l	APHA 23 <sup>rd</sup> Ed. 2017-3120 B (ICP-OES)	BDL	0.05 - 5.0	0.02	No Relaxation
28	Arsenic as As	mg/l	APHA 23 <sup>rd</sup> Ed. 2017-3120 B (ICP-OES)	BDL	0.02 - 2	0.01	0.05
29	Total Chromium	mg/l	APHA 23 <sup>rd</sup> Ed. 2017-3120 B (ICP-OES)	BDL	0.03 - 5.0	0.05	No Relaxation
			Microbiological Para	meters		<b>a</b> t 1 <sup>2</sup>	
30	E. coli	MPN/ 100 ml	IS: 1622 - 1981 Reaffirmed: 2019	Absent	≥ 2 MPN Present or Absent per 100 ml	100 r	e detected in any nl sample
31	T. coli	MPN/ 100 ml	IS: 1622 - 1981 Reaffirmed: 2019	Absent	≥ 2 MPN Present or Absent per 100 ml		e detected in any nl sample

EC Compliance April, 2022 to September, 2022

#### Table-3.16;

### Ground water Quality Results at Borewell Water (September, 2022)

Sr. No	Test Parameter	Unit	Protocol/Test Method	Result	Range of testing /limit of detection		Standard 00: 2012
110						Desirable	Permissible
			Physico-chemical Para	ameters			
1	Colour	Hazen	IS: 3025 (Part-4): 1983 Reaffirmed: 2017	<5.0	5 - 30	5	15
2	Odour	-	IS: 3025 (Part-5): 1983 Reaffirmed: 2017	Agreeable	Qualitative	Agreeable	Agreeable
3	pH	-	APHA 23rd Ed. 2017-4500 H <sup>+</sup>	7.4	1 - 14	6.5-8.5	No Relaxation
4	Turbidity	NTU	APHA 23 <sup>rd</sup> Ed. 2017-2130 B	BDL	2 - 40	1	5
5	Total Dissolved Solids (TDS)	mg/l	IS: 3025 (Part-16): 1984 Reaffirmed: 2017	425.8	10 - 5000	500	2000
6	Ammonia (as total ammonia-N)	mg/l	APHA 23 <sup>rd</sup> Ed. 2017-4500-NH <sub>3</sub> F	BDL	0.5 - 2.0	0.5	No Relaxation
7	Anionic Detergents (as MBAS)	mg/l	APHA 23rd Ed. 2017-5540 C	BDL	0.05 - 0.5	0.2	1.0
8	Calcium as Ca	mg/l	IS: 3025 (Part-40): 1991 Reaffirmed: 2019	62.4	2.0 - 600	75	200
9	Magnesium as Mg	mg/l	APHA 23rd Ed. 2017-3500 Mg, B	27.21	0.1 - 200	30	100
10	Chloride as Cl	mg/l	APHA 23rd Ed. 2017-4500-CI-B	28.0	2.0 - 2000	250	1000
11	Fluoride as F	mg/l	APHA 23rd Ed. 2017-4500 F- C	0.40	0.02 - 5.0	1.0	1.5
12	Free Residual Chlorine	mg/l	IS: 3025 (Part-26): 1986 Reaffirmed: 2019	BDL	0.1 - 5.0	0.2	1.0
13	Nitrate as NO <sub>3</sub>	mg/l	IS: 3025 (Part-34): 1986 Reaffirmed: 2019	10.2	1.0 - 70	45	No Relaxation
14	Phenolic Compound (as C <sub>6</sub> H <sub>5</sub> OH)	mg/l	APHA 23rd Ed. 2017-5530 C	BDL	0.001 - 0.005	0.001	0.002
15	Sulphate as SO <sub>4</sub>	mg/l	APHA 23rd Ed. 2017-4500- SO42-	32.0	1.0 - 500	200	400
16	Alkalinity as CaCO <sub>3</sub>	mg/l	APHA 23rd Ed. 2017-2320 B	296.0	2.0 - 1000	200	600
17	Total Hardness as CaCO <sub>3</sub>	mg/l	APHA 23 <sup>rd</sup> Ed. 2017-2340 C	268.0	5.0 - 800	200	600
18	Aluminium as Al	mg/l	APHA 23 <sup>rd</sup> Ed. 2017-3120 B (ICP-OES)	BDL	0.015 - 5.0	0.03	0.2
19	Boron as B	mg/l	APHA 23 <sup>rd</sup> Ed. 2017-3120 B (ICP-OES)	BDL	0.05 - 2.0	0.5	1.0
20	Copper as Cu	mg/l	APHA 23 <sup>rd</sup> Ed. 2017-3120 B (ICP-OES)	BDL	0.03 - 10	0.05	1.5
21	Iron as Fe	mg/l	APHA 23 <sup>rd</sup> Ed. 2017-3120 B (ICP-OES)	0.18	0.05 - 20	0.3	No Relaxation
22	Manganese as Mn	mg/l	APHA 23 <sup>rd</sup> Ed. 2017-3120 B (ICP-OES)	0.06	0.02 - 5.0	0.1	0.3
23	Zinc as Zn	mg/l	APHA 23 <sup>rd</sup> Ed. 2017-3120 B (ICP-OES)	0.74	0.05 - 15	5	15
24	Cadmium as Cd	mg/l	APHA 23 <sup>rd</sup> Ed. 2017-3120 B (ICP-OES)	BDL	0.05 - 2.0	0.003	No Relaxation
25	Lead as Pb	mg/l	APHA 23 <sup>rd</sup> Ed. 2017-3120 B (ICP-OES)	BDL	0.01 - 10	0.01	No Relaxation
26	Mercury as Hg	μg/l	APHA 23 <sup>rd</sup> Ed. 2017-3120 B (ICP-OES)	BDL	0.5 - 1000	1.0	No Relaxation
27	Nickel as Ni	mg/l	APHA 23 <sup>rd</sup> Ed. 2017-3120 B (ICP-OES)	BDL	0.05 - 5.0	0.02	No Relaxation
28	Arsenic as As	mg/l	APHA 23 <sup>rd</sup> Ed. 2017-3120 B (ICP-OES)	BDL	0.02 - 2	0.01	0.05
29	Total Chromium	mg/l	APHA 23 <sup>rd</sup> Ed. 2017-3120 B (ICP-OES)	BDL	0.03 - 5.0	0.05	No Relaxation
		1.001-1	Microbiological Para	meters	1		
30	E. coli	MPN/ 100 ml	IS: 1622 - 1981 Reaffirmed: 2019	Absent	≥ 2 MPN Present or Absent per 100 ml	100 r	detected in any nl sample
31	T. coli	MPN/ 100 ml	IS: 1622 - 1981 Reaffirmed: 2019	Absent	≥ 2 MPN Present or Absent per 100 ml		detected in any nl sample

### 3.5 SOIL MONITORING

### 3.5.1 Soil Monitoring Locations

The objective of the soil monitoring is to identify the impacts of ongoing project activities on soil quality and also predict impacts, which have arisen due to execution of various constructions allied activities. Accordingly, a study of assessment of the soil quality has been carried out.

To assess impacts of ongoing project activities on the soil in the area, the Physico-chemical characteristics of soils were examined by obtaining soil samples from selected points and analysis of the same. Single sample of soil was collected from the project site for studying soil characteristics, the location of which is listed in **Table-3.17**.

<b>Table-3.17:</b>					
<b>Details of Soil Monitoring Stations</b>					

S. No.	Location Code	Location name and description
1.	<b>S</b> 1	Plant Site

### 3.5.2 Methodology of Soil Monitoring

The sampling has been done in line with IS: 2720 & Methods of Soil Analysis, Part-1<sup>st</sup>, 2<sup>nd</sup> Edition, 1986 of American Society for Agronomy and Soil Science Society of America. The homogenized samples were analyzed for physical and chemical characteristics (physical, chemical and heavy metal concentrations). The soil samples were collected in the month of July on 09.07.2022.

The samples have been analyzed as per the established scientific methods for Physicochemical parameters. The heavy metals have been analyzed by using Atomic Absorption Spectro-photometer.

### 3.5.3 Soil Monitoring Results

Single sample of soil is collected from the site to check the quality of soil of the study area. The Physico-chemical characteristics of the soil, as obtained from the analysis of the soil sample, are presented in **Table-3.18 & 3.19**.

	Physico-Chemical Characteristics of Soil at Plant Site							
Sr. No.	Test Parameter	Unit	Protocol/Test Method	Result	Range of testing /limit of detection			
1	рН	-	IS: 2720 (Part-26): 1987 Reaffirmed: 2016	7.2	1 - 14			
2	Electrical Conductivity	µmhos/cm	IS: 14767:2000 Reaffirmed:2016	296.0	1.0 - 40000			
3	Moisture content	%	IS: 2720 (Part-2): 1973 Reaffirmed: 2015	3.28	1.0 - 50			
4	Nitrate as N	Kg/Hec	Method manual of soil testing India	264.2	1.0-50			
5	Phosphorus (as P <sub>2</sub> O <sub>5</sub> )	Kg/Hec	Method manual of soil testing India	19.4	5.0-500			
6	Potash as K <sub>2</sub> O	Kg/Hec	ETRC/ LABSOPS/17	151.0	1.0 - 2000			

Table-3.18:Physico-Chemical Characteristics of Soil at Plant Site

EC Compliance April, 2022 to September, 2022

7	Copper	mg/kg	ETRC/ LABSOPS/07	0.43	0.3 - 500
8	Zinc	mg/kg	ETRC/ LABSOPS/08	10.2	1.0 - 500
9	Iron	mg/kg	ETRC/ LABSOPS/09	34.6	5.0 - 500
10	Sulphur	Kg/Hec	IS:14685: 1999 Reaffirmed: 2014	8.2	5.0 - 100
11	Manganese	mg/kg	ETRC/ LABSOPS/10	14.9	5.0 - 500

### 3.5.4 Discussion on Soil Characteristics in the Study Area

The soil in study area is characterized by moderate organic content. The soil quality in the project area has not been affected by the project activities

### 3.6 Water Analysis ETP Inlet & Outlet Monitoring

The sampling and analysis of ETP Inlet & outlet was done on month April 2022 the monthly results are as under.

Sr. No.	Test Parameter	Unit	Protocol/Test Method	Result	Range of testing /limit of detection
1	pН	-	APHA 23 <sup>rd</sup> Ed. 2017-4500H <sup>+</sup>	4.7	1 - 14
2	Total Dissolved Solid (TDS)	mg/l	IS: 3025 (Part-16): 1984 Reaffirmed: 2017	1458.6	10 - 40000
3	Total Suspended Solid (TSS)	mg/l	APHA 23 <sup>rd</sup> Ed. 2017-2540 D	264.5	5.0 - 20000
4	Bio-chemical Oxygen Demand (BOD)	mg/l	IS: 3025 (Part-44): 1993 Reaffirmed: 2019	674.0	1.0 - 150000
5	Chemical Oxygen Demand (COD)	mg/l	IS: 3025 (Part-58): 2006 Reaffirmed: 2017	2168.0	2.0 - 600000

Table 3.20 (A): ETP Inlet Monitoring Result

### Table 3.20 (B): ETP Outlet Monitoring Result

Sr. No.	Test Parameter	Unit	Protocol/Test Method	Result	Range of testing /limit of detection
1	рН	-	APHA 23 <sup>rd</sup> Ed. 2017- 4500H <sup>+</sup>	7.4	1 - 14
2	Total Dissolved Solid (TDS)	mg/l	IS: 3025 (Part-16): 1984 Reaffirmed: 2017	875.5	10 - 40000
3	Total Suspended Solid (TSS)	mg/l	APHA 23 <sup>rd</sup> Ed. 2017-2540 D	28.6	5.0 - 20000
4	Bio-chemical Oxygen Demand (BOD)	mg/l	IS: 3025 (Part-44): 1993 Reaffirmed: 2019	22.0	1.0 - 150000
5	Chemical Oxygen Demand (COD)	mg/l	IS: 3025 (Part-58): 2006 Reaffirmed: 2017	92.0	2.0 - 600000



UTTAR PRADESH POLLUTION CONTROL BOARD

Building. No TC-12V Vibhuti Khand, Gomti Nagar, Lucknow-226010

Phone:0522-2720828,2720831, Fax:0522-2720764, Email: info@uppcb.com, Website: www.uppcb.com

### **CONSENT ORDER**

#### Ref No. -141511/UPPCB/Lucknow(UPPCBRO)/CTO/air/LAKHIMPUR KHIRI/2021

Dated : 28/12/2021

To,

Shri GOBIND SUGAR MILLS LIMITED SUGAR DIVISION M/s GOBIND SUGAR MILLS LIMITED SUGAR DIVISION AIRA ESTATE, KHAMARIA PANDIT,LAKHIMPUR KHIRI,LAKHIMPUR KHIRI,262722 LAKHIMPUR KHIRI

# Sub : Consent under section 21/22 of the Air (Prevention and control of Pollution) Act, 1981 (as amended) to M/s. GOBIND SUGAR MILLS LIMITED SUGAR DIVISION

Reference Application No. 14035923

Dated : 28/12/2021

- 1. With reference to the application for consent for emission of air pollutants from the plant of M/s GOBIND SUGAR MILLS LIMITED SUGAR DIVISION. under Air Act 1981. It is being authorised for said emissions, as per the standards, in environment, by the Board as per enclosed conditions.
- 2. This consent is valid for the period from 01/01/2022 to 31/12/2023.
- 3. Inspite of the conditions and provisions mentioned in this consent order UP Pollution Control Board reserves its right and powers to reconsider/amend any or all conditions under section 21 (6) of the Air (Previntion and Controt of Pollution) Act, 1981 as amended.

This consent is being issued with the permission of competent authority .

For and on behalf of U.P. Pollution Control Board

**Chief Environmental Officer, Circle-5.** 

Enclosed : As above (condition of consent):

Copy to: Regional Officer, UPPCB, Lucknow.

**Chief Environmental Officer, Circle-5.** 

### **CONDITIONS OF CONSENT**

- 1. This consent is valid for the approved production capacity of cane crushing Sugar by crushing sugar cane 10,000 TCD and 39.7 Megawatt Co-generation Power Plant .
- 2. This consent is valid only for products and quantity mentioned above. Industry shall obtain prior approval before making any modification in product/ process /fuel/ plant machinery failing which consent would be deemed void.
- 3(a) The maximum rate of emission of flue gas should not be more than the emission norms for the stacks.

	Air Pollution Source Details									
S.No	Air Polution Source	Type of Fuel	Stack No.	Parameters	Height					
1	01 nos. Boiler (capacity of 150.0 TPH)	Bagasse	1	Particulate Matter	72 meter from GL					
2	01 nos. Boiler (capacity of 70.0 TPH)	Bagasse	2	Particulate Matter	40 meter from GL					
3	625 KVA DG set	Diesel	3	Particulate Matter	As specified in EPA, 1986					
4	625 KVA DG set	Diesel	4	Particulate Matter	As specified in EPA, 1986					
5	625 KVA DG set	Diesel	5	Particulate Matter	As specified in EPA, 1986					

3(b). Air Pollution Source Details.

3(c). The emissions by various stacks into the environment should be as per the norms of the Board.

Emission Quality Details Detail						
S.No	Stack No	Parameter	Standard			
1	1	Particulate Matter	150 mg/Nm3			
2	2	Particulate Matter	150 mg/Nm3			

4. The industry should be operated in such a manner that it does not adversely affect the environment and the solid waste generated such as ash etc. is disposed in eco friendly manner.

- 5. Any source of emission other than that mentioned in the Air consent seeking application will not be permitted by the Board .
- 6. The industry should ensure the operation of the air pollution control system (APCS) in such a manner that the air emission confirms with the standards prescribed under the E.P Act 1986 as amended.
- 7. The industry shall submit Environmental Statement in prescribed format as per rule no.14 as per E.P Rules 1986.
- 8. The industry shall abide by orders / directions issued by Hon'ble Supreme court Hon'ble High Court, Hon'ble National Green tribunal, Central Pollution Control Board and U.P Pollution Control Board for protection and safe guard of environment from time to time .
- 9. Industry shall submit monthly monitoring reports of all stacks and ambient air quality from a certified / approved laboratory under E.P. Act 1986.
- 10. The industry shall comply with various provisions of Air (Prevention and Control of Pollution) Act 1981 as amended, Water (Prevention and Control of Pollution) Act 1974 as amended and all other applicable rules notified under E.P. Act 1986.
- 11. The industry will ensure the continuous and uninterrupted data supply from the OCEEMS to the CPCB and SPCB .

- 12. The unit shall submit audited balance sheet for the current year and the details of fees deposited during last three years within a month failing which consent would be deemed void.
- 13. The use of Pet coke and Furnace oil as a fuel in the factory is restricted in compliance of the Hon'ble Supreme court order .
- 14. The Industry will use minimum 20% Bio Briquette as fuel in the Boiler depending upon its availability.
- 15. The industry shall obtain prior consents in the event of any addition of new emission generation sources such as- Boiler/ Furnace/ Heaters/ D.G. Sets or alteration of existing emission sources in accordance with section- 21/22 of air Act 1981 (as amended respectively).
- 16. Minimum 33% of the land on which industry is established will be covered and properly maintained by the plantation of tall trees of suitable species as per the guidelines set up by the Board vide its Office Order no.H-16405/220/2018/02 dt. 16/02/2018. The copy of this guideline is available at URL http://www.uppcb. com /pdf/Green-Belt-Guidle\_160218.pdf.
- 17. If closure order is issued by CPCB or UPPCB against the unit, then CTO issued earlier will remain suspended during the closure period and after ensuring the compliance and after revocation of closure order, the CTO will automatically be effective with additional conditions mentioned in the closure revocation order.
- 18. Industry shall abide by the directions given by Hon'ble Court, Central Pollution Control Board and UPPCB for protection and safe guard of environment from time to time .

The Unit will file the renewal application at least 2 months prior to the expiry of this Order. Specific Conditions:

1. This consent is valid for the production of Sugar by crushing sugar cane- 10,000 TCD and 39.70 Megawatt Co-generation Power Plant.

2. The analysis report of flue gas emission, and ambient air quality shall be submitted on quarterly basis.

3. The industry shall ensure the proper operation and maintenance of the air pollution control system (wet scrubber) in such a manner that the air emission confirms with the standards prescribed under the E.P Act 1986 as amended.

4. The industry shall ensure comply with the provisions of charter on Sugar industry and industry shall abide by directions given by Hon'ble Supreme Court, High Court, National Green Tribunals, Central Pollution Control Board and Uttar Pradesh Pollution Control Board for protection and safeguard of environment from time to time.

5. Industry shall operate and maintain installed APCS (ESP and wet scrubber attached with the boilers of capacity 150.0 TPH and 70 TPH) effectively and Stack monitoring report shall be submitted on quarterly basis.

6. Stack heights of all the DG sets (capacities of 3X625 KVA) should be kept as per the prescribed norms under E.P. Act, 1986 and all the DG sets shall be in acoustic enclosure.

7. Industry shall submit the latest copy of Audited Balance Sheet/C.A. Certificate (Fixed Assets+ Current Assets - Current Liabilities) so the Consent fee payable by the industry may be verified.

8. The operation of industry shall be in such a manner that no any adverse impact on the environment and public in surrounding.

9. Industry shall develop green belt as per the protocol attached with the board's office order no. H16405/220/2018/02 dated 16-02-2018 which is available on board's website.

10. Effective operation & maintenance of all installed air pollution control equipment shall be done so that emission meets the norms/standards of CPCB and Industry shall be operated in such a manner that ambient air quality should not be adversely affected.

11. Fly Ash content shall be used for low lying industry own land filling in a scientific manner that ambient air quality near by the industry should not be adversely affected.

12. The industry shall follow the directions issued by the Ministry of Environment Forest and Climate Change, Delhi vide Notification no. GSR 35(E) dated 14/01/2016.

13. The industry shall be operated in such a manner that it does not adversely affect the environment and the solid waste generated such as ash etc. is disposed in Eco friendly manner.

14. Arrangements for collection, segregation, storage, handling and disposal of solid Waste including garbage shall be provided and maintained properly.

15. Any new source of emission other than that mentioned in the Air consent seeking application will not be permitted by the Board. The unit shall obtain prior consents in the event of any addition of new emission generation sources such as- Boiler/ Furnace/ Heaters/ D.G. Sets or alteration of existing emission sources in accordance with section- 21/22 of air Act 1981 (as amended respectively).

16. The industry shall ensure to submit within 01 month a proposal, along with relevant land ownership documents, for safe disposal of boiler ash.

17. Solid waste generated from industries will not be allowed for open burning in the premises or around the industry's area as it is mandatory by the order of NGT.

18. The industry shall comply with the provisions of Environment (Protection) Act 1986, Water (Prevention and Control of Pollution) Act, 1974 as amended, Air (Prevention and Control of Pollution) Act, 1981 as amended, Plastic Waste Management Rules 2016, E- Waste (Management) Rules 2016, Solid Waste Management Rules 2016 & Hazardous and other Waste (Management and

Transboundary Movement) Rules 2016 (Whichever is applicable).

19. The units must ensure to deposit the balance CTO (Air) fee of Rs. 50,000/-, in compliance to the condition mentioned at serial no. 19 of previous CTO issued dated 11.3.2020.

20. If closure order is issued by CPCB or UPPCB against any defaulting unit, then CTO issued earlier will remain suspended during the closure period and after ensuring the compliance and after revocation of closure order, the CTO will automatically be effective from the date of issuance of closure order revocation, with additional conditions mentioned in the closure revocation order.

### Issued with the permission of competent authority .

### For and on behalf of U.P. Pollution Control Board .

Chief Environmental Officer, Circle-5.



UTTAR PRADESH POLLUTION CONTROL BOARD Building. No TC-12V Vibhuti Khand, Gomti Nagar, Lucknow-226010

Phone:0522-2720828,2720831, Fax:0522-2720764, Email: info@uppcb.com, Website: www.uppcb.com

### **CONSENT ORDER**

Dated : 28/12/2021

## 141503/UPPCB/Lucknow(UPPCBRO)/CTO/wate r/LAKHIMPUR KHIRI/2021

Тο,

Ref No. -

Shri GOBIND SUGAR MILLS LIMITED SUGAR DIVISION M/s GOBIND SUGAR MILLS LIMITED SUGAR DIVISION AIRA ESTATE, KHAMARIA PANDIT,LAKHIMPUR KHIRI,LAKHIMPUR KHIRI,262722 LAKHIMPUR KHIRI

Sub: Consent under Section 25/26 of The Water (Prevention and control of Pollution) Act, 1974 (as amended) for discharge of effluent to M/s. GOBIND SUGAR MILLS LIMITED SUGAR DIVISION

### **Reference Application No :14034884**

- 1. For disposal of effluent into water body or drain or land under The Water (Prevention and control of Pollution) Act,1974 as amended (here in after referred as the act ) M/s. GOBIND SUGAR MILLS LIMITED SUGAR DIVISION is hereby authorized by the board for discharge of their industrial effluent generated through ETP for irrigation/river through drain and disposal of domestic effluent through septic tant/soak pit subject to general and special conditions mentioned in the annexure ,in refrence to their foresaid application .
- 2. This consent is valid for the period from 01/01/2022 to 31/12/2023.
- 3. In spite of the conditions and provisions mentioned in this consent order UP Pollution Control Board reserves its right and powers to reconsider/amend any or all conditions under section 27(2) of the Water (Previntion and Controt of Pollution) Act, 1974 as amended .

This consent is being issued with the permission of competent authority.

For and on behalf of U.P. Pollution Control Board

Chief Environmental Officer, Circle-5, UPPCB.

Enclosed : As above (condition of consent):

Copy to: Regional Officer, UPPCB, Lucknow.

Chief Environmental Officer, Circle-5, UPPCB.

Dated :28/12/2021

### **U.P. POLLUTION CONTROL BOARD, LUCKNOW**

### Annexure to Consent issued to M/s.GOBIND SUGAR MILLS LIMITED SUGAR DIVISION vide

Consent Order No. 14034884/ Water

Dated : 28/12/2021

### **CONDITIONS OF CONSENT**

- 1. This consent is valid for the approved production capacity of Sugar by crushing sugar cane 10,000 TCD and 39.7 Megawatt Co-generation Power Plant .
- 2. This consent is valid only for products and quantity mentioned above. Industry shall obtain prior approval before making any modification in product/ process /fuel/ plant machinery failing which consent would be deemed void.
- 3. The quantity of maximum daily effluent discharge should not be more than the following :

Effluent Discharge Details				
S.No	Kind of Effulant	Maximum daily discharge,KL/day	Treatment facility and discharge point	
1	Domestic	160 KLD	Septic Tank	
2	Industrial	2000 KLD	ETP	

- 4. Arrangement should be made for collection of water used in process and domestic effluent separately in closed water supply system. The treated domestic and industrial effluent if discharged outside the premises, if meets at the end of final discharge point, arrangement should be made for measurement of effluent and for collecting its sample. Except the effluent informed in the application for consent no other effluent should enter in the said arrangements for collection of effluent. It should also be ensured that domestic effluent should not be discharged in storm water drain .
- 4(a) The domestic effluent should be treated in the treatment plant so that it should be in conformity with the norms of treated effluent as stipulated in E.P. Rules 1986 as amended.

Domestic Effulant				
S.No	Parameter	Standard		

4(b) The industrial effluent should be treated in treatment plant so that the treated effluent should be in conformity with the standard lay down under the notification issued by MOEF&CC vide its GO no GSR 35 (E) dated 14/01/2016.

Industrial Effulant				
S.No	Parameter	Standard		
1	Total Suspended Solids	30 mg/l		
2	BOD	30 mg/l		
3	COD	250 mg/l		
4	Oil & Grease	10 mg/l		

4(c) Loading Rates for different soil textures.

S.No	Soil Texture	Loading rate in m3/Ha/Day
		· · · · ·

- 5. Effluent generated in all the processes, bleed water, cooling effluent and the effluent generated from washing of floor and equipments etc should be treated before its disposal with treated industrial effluent so that it should be according to the norms prescribed under The Environment (Protection) Rules, 1986 or otherwise mandatory.
- 6. The method for collecting industrial and domestic effluent and its analysis should be as per legal Indian standards and its subsequent amendments/ standards prescribed under the Environment (Protection) Act, 1986.
- 7. The industry shall establish the cooling arrangement and polishing tank for recycling the excess condensate water to process or utilities or allied units.
- 8. Effluent Treatment Plant to be stabilized one month prior to the start of the crushing season and continue to operate one month after the crushing season.

- 9. During no demand period for irrigation, the treated effluent to be stored in a seepage proof lined pond having 15 days holding capacity only.
- 10. The industry shall implement treated effluent flow distribution measurement for irrigation purposes completely in accordance with irrigation plan.
- 11. The impact of treated effluent application on land is to be included further in E.I.A. studies, involving ground water monitoring point identified in close proximity to the unit.
- 12. The industry will have to ensure compliance of the permission from the CGWA before ground water extraction and it will be the responsibility of the industry to comply with the various conditions of the permission taken.
- 13. The industry shall submit Environmental Statement in prescribed form V rule no.14 of E.P Rules 1986.
- 14. The industry shall comply with various provisions of Air (Prevention and Control of Pollution) Act 1981 as amended, Water (Prevention and Control of Pollution) Act 1974 as amended and all other applicable rules notified under E.P. Act 1986.
- 15. Minimum 33% of the land on which unit is established will be covered and properly maintained by the plantation of tall trees of suitable species as per the guidelines set up by the Board vide its Office Order no.H-16405/220/2018/02 dt. 16/02/2018. The copy of this guideline is available at URL http://www.uppcb.com/pdf/Green-Belt-Guidle\_160218.pdf.
- 16. The industry will ensure the continuous and uninterrupted data supply from the OCEEMS to the CPCB and SPCB .
- 17. Flow meter to be installed in all water abstraction points and usage of fresh water to be minimized. The unit will ensure facility to transmit data to CPCB server and submit a regular calibration certificate of Electro Magnetic Flow meter to the Board.
- 18. If closure order is issued by CPCB or UPPCB against the unit, then CTO issued earlier will remain suspended during the closure period and after ensuring the compliance and after revocation of closure order, the CTO will automatically be effective with additional conditions mentioned in the closure revocation order.
- 19. Industry shall abide by the directions given by Hon'ble Court, Central Pollution Control Board and UPPCB for protection and safe guard of environment from time to time.
- 20 The Unit will file the renewal application at least 2 months prior to the expiry of this Order.

#### **Specific Conditions:**

1. This consent is valid for the production of Sugar by crushing Sugar cane- 10,000 TCD and 39.7 Megawatt Co-generation Power.

2. This consent is valid for the current products and capacity. In Case of any change in process, capacity enhancement etc. No Objection Certificate shall be obtained from the Board.

3. The industry shall treat industrial effluent through ETP in such manner, so that quality of treated effluent meets the prescribed standards.

4. The industry shall ensure continuous operation of ETP in non crushing season of sugar unit.

5. The industry shall maintain and operate the ETP properly and the treated effluent/sewage shall be recycled and used for irrigation and shall ensure that no treated effluent is discharged in any surface water body.

6. The industry shall ensure to maintain and operate the PTZ webcam on the aeration tanks and at the final outlet of ETP.

7. The industry shall ensure regular operation of water flow meter at ETP outlet.

8. During no demand period for irrigation, the treated effluent shall be stored in a seepage proof lined pond having 15 days holding capacity and should be red marked at free Board.

9. The industry shall ensure to operate and maintain the online Continuous Effluent Monitoring System regularly.

10. The industry shall ensure to install the STP of adequate capacity for treatment of domestic waste water and submit a time bound program in this office within a month.

11. The industry shall follow the directions issued by the Ministry of Environment Forest and Climate Change, Delhi vide Notification no. GSR 35(E) dated 14/01/2016.

12. The industry shall be submit irrigation plan as per the protocol within one month.

13. The industry shall submit to proposal for installation of flow meter to ensure recycled condensate from sugar cane juice and cooling tower within 01 month.

14. The industry shall comply with the conditions as imposed in NOC from CGWA issued dated 28.02.2020.

15. The Order issued by Hon'ble Courts/Hon'ble NGT, MOEF, Central Pollution Control Board, U.P. Pollution Control Board, shall be complied with.

16. Generated hazardous waste shall be stored temporarily in the factory premises and disposed off through authorized TSDF after obtaining the authorization from the Board.

17. Industry shall submit the latest copy of Audited Balance Sheet/C.A. Certificate (Fixed Assets+ Current Assets - Current Liabilities) so the Consent fee payable by the industry may be verified.

18. Install Electromagnetic Pizo Meter at each point of water supply source and at effluent discharge point and ensure to timely send meter reading to department on monthly basis.

19. The industry shall comply with the provisions of Environment (Protection) Act 1986, Water (Prevention and Control of Pollution) Act, 1974 as amended, Air (Prevention and Control of Pollution) Act, 1981 as amended, Plastic Waste Management Rules 2016, E- Waste (Management) Rules 2016, Solid Waste Management Rules 2016 & Hazardous and other Waste (Management and Transboundary Movement) Rules 2016 (Whichever is applicable).

20. Industry shall develop green belt as per the Protocol attached with Board's office order H 16405 /220/2018/02 dated 16-2-2018, which is available on Board's website- www.uppcb.com.

21. The unit must submit within 01 month a proposal in the Board for installation of Sewage Treatment Plant for treatment of domestic sewage.

22. Conditions for Molasses Storage:

i. The molasses shall be properly collected and stored in steel tank which shall be leak proof. At no stage of handling of molasses, there shall be leakage or spillage.

ii. The capacity of tank for storage of molasses shall be such that it will take care of bumper production of sugar, non-lifting of molasses etc.

iii. All the area on which molasses are stored and handled should be provided with drain for diverting the spills to the treatment plant/molasses tank. Suitable arrangements for accidental discharges of molasses from the tank shall be provided to contain the same within factory premises. iv. Destruction of molasses and its disposal shall not be done without specific permission in writing from the authorized officer of the Board. Intimation of intention to destroy or dispose of the molasses shall be given to the Board at least 15 days in advance by registered post under intimation to the Board.

V. The storage tanks shall be kept in good conditions all the year around with adequate maintenance. The tanks size and capacity per cm, height, total capacity in tones shall be displayed prominently near/on the tank.

23. Operation of ETP shall be started at least one month before starting of cane crushing to achieve desired MLSS. So as to meet prescribed standards from day one the operation of mill.

24. Industry shall maintain flow meter at the Final Outlet of ETP and maintain a logbook to record its readings.

25. Neither storm water nor discharge from other premises shall be allowed to mix with the effluents from the factory.

26. The industry shall ensure polluted water is not discharged into any stream so that the quality of Sharda river water is not adversely affected.

27. Industry to keep minimum number of fresh water taps in the sugar mill to reduce loss of water.

28. All pipe lines and vessels should be properly insulated to reduce steam consumption and water loss.

29. The unit must ensure compliance of the instruction given to it vide Board's letter H 61846/C-5/L/Jal/01/2021 dated 17.5.2021 regarding installation of Sulphate removal system.

30. The units must ensure to deposit the balance CTO (Water) fee of Rs. 50,000/-, in compliance to letter issued by Head Office ref. no. H 50937/C-5/L/Jal-1/2020 dated 14.7.2020, due towards renewal of previous CTO (water).

31. If closure order is issued by CPCB or UPPCB against the unit, then this CTO issued will remain suspended during the closure period and after ensuring the compliance and after revocation of closure order, the CTO will automatically be effective from the date of issuance of closure order revocation, with additional conditions mentioned in the closure revocation order.

#### Issued with the permission of competent authority .

For and on behalf of U.P. Pollution Control Board.

Chief Environmental Officer, Circle-5, UPPCB.

State Level Environment Impact Assessment Authority, Uttar Pradesh

File NO- 1745

### Directorate of Environment, U.P.

Vineet Khand-1, Gomti Nagar, Lucknow -226 010 Phone 191-522-2300 541, Fax 191-522-2300 543 E-mail : doeuplko@yahoo.com Website : www.sciazup.com

To,

Sri Ashok Saxena, President- Unit Head, M/s Govind Sugar Mill Ltd., Aira Estate, Lakhimpur-Kheri-262722

#### Ref. No...../Parya/SEAC/1745/2013/OSD(T)

Date: 07 8

Sub: Environmental Clearance for Expansion of existing sugar Mill crushing capacity from 7200 TCD to 10000 TCD along with captive co-generation power plant from existing capacity 9.7 MW to 39.7 MW (bagasse based) within existing Sugar Plant, at Village-Khamaria Pandit, Tehsil- Dhaurahra, Block- Isha nagar, distrcit- Lakhimpur of M/s Govind Sugar Mill Ltd.,-Regarding.

#### Dear Sir,

Oirectoral

Please refer to your application/letters dated 08-08-2013 & 22-05-2014 addressed to the Secretary, SEAC and Director, Directorate of Environment Govt. of UP on the subject as above. A presentation was made by the representative of the project proponent along with their consultant M/s Sawen Consultancy Services Pvt. Ltd.Lucknow. of the project in State Level Expert Appraisal Committee (SEAC) meeting dated 20-06-2013.

The Project proponent, through documents (submitted to SEAC) and presentation made during meeting, has informed to the SEAC that:-

- The environmental clearance is sought for Expansion of existing sugar Mill crushing capacity from capacity 7200 TCD to 10000 TCD and captive power co-generation from existing capacity 9.7 MW to 39.7 MW based on the bagasse fuel within existing Sugar Mill Plant (Govind Sugar Mill Ltd., Lakhimpur Kheri.)
- 2. Salient features of the project are as follows:

E MORI	Item	Details
(ENVIS)	Total project area	Expansion will be done within existing premises, land is available
***2.	Proposed capacity of Expansion of Sugar plant & Power	and the second sec
3.	Proposed capacity of Power	39.7 MW after expansion

Page 1 of 6

LC for Expension of existing sugar Mill configure paped ty from 7200 TCD to 20100 TCD & septing to generation power, plant from existing separate 3.7 MW to 39.7 MW to appear based i within existing Segar Plant, at Khansela Portin. One existing the negar, Lekhender of Mys General Segar Mill tot Reparting.

	generation	
4.	Category of Project	'B' Sugar with power ( integrated project)
5,	Raw material	Sugarcane
6.	Quantity of Sugarcane	10,000 MT/day Sugarcane,
7,	Steam requirement	Approx. 220 TPH
8.	Water requirement	Industrial process- 7000 KLPD, Domestic- 20 KLPD
9.	Waste water generation	1000 KLPD
10.	Waste water treatment	ETP based on Activated sludge process by up gradation of the existing ETP
11.	Waste water discharge	ZERO
12.	No of Boilers	Existing- 70 TPH -01 no, Proposed 150 TPH - 01 no
13.	Fuel quality & quantity	Bagasse - 1354 TPD
14.	Air pollution control device	ESP (electro static precipitator) in new Boiler. Wet scrubber is reported to be installed in the existing boiler.
15.	No of Stack	Existing attached with existing boiler & 01 for proposed boiler height 72 mtrs
16.	Solid waste generation and its disposal (1)Fly ash from Boiler (2) Bagasse (3)Molasses (4) Press mud	92 TPD will reused in filling of low lying areas or making fly ash bricks 3000 TPD will be used as fuel in own boilers 450 TPD will be sold to the fermentation units/Distillery 350 TPD will be used as fertilizers.
17.	Power Generation	39.7 MW after expansion
18.	Power requirement	10.0 MW in own consumption, rest for export.
19.	Green belt development	Approx. 33-35 % of total area
20.	Cost towards Environmental protection measures( Capital cost)	Approx .Rs 3.0 crores
21.	Recurring cost towards Environmental control measures.	Approx. 50 Lacs per annum
22.	CSR expenses (Corporate social responsibility)	Up to 2% of the project profit i.e. approx. 5.44 crores.

- The proposals are covered under category 5 "j" and 1 "d" of EIA notification dated 14/09/2006, as amended.
- The TOR was issued on vide letter 2098/parya/SEAC/1745/2013 OSD(T) dated 12.10.2013. The EIA report has been submitted vide letter no- 7492 dated 22.05.2014.

Based on the recommendations of the State Level Expert Appraisal Committee Meeting (SEAC) held on 20-06-2014 the State Level Environment Impact Assessment Authority (SEIAA) in its Meeting held on 22-07-2014 decided to grant the Environmental Clearance to the project subject to the effective implementation of the following general and specific conditions:-

#### General Conditions:

- The project authorities must strictly adhere to the stipulations made by the Uttar Pradesh State Pollution Control Board and the State Government.
- No further expansion or modifications in the plant shall be carried out without prior approval of the SEIAA.UP.
- 3. The gaseous emissions from various process units shall conform to the load/mass based standards notified by this Ministry on 19th May, 1993 and standards prescribed from time to time. The State Pollution Control Board may specify more stringent standards for the relevant parameters keeping in view the nature of the industry and its size and location.
- 4. At least four ambient air quality monitoring stations should be established in the downward direction as well as where maximum ground level concentration of PM<sub>10</sub>, PM<sub>2.5</sub>, SO2 and NOX are anticipated in consultation with the SPCB. Data on ambient air quality and stack emission shall be regularly submitted to UPPCB/CPCB and Regional Office, of MoEF at Lucknow once in six months.
- 5. Industrial wastewater shall be properly collected, treated so as to conform to the standards prescribed under GSR 422 (E) dated 19th May, 1993 and 31st December, 1993 or as amended form time to time. The treated wastewater shall be recycled in the plant and there shall not be any discharge of industrial waste water as commited by the project proponent during the presentation.
- 6. The overall noise levels in and around the plant area shall be kept well within the standards (85 dBA) by providing noise control measures including acoustic hoods, silencers, enclosures etc. on all sources of noise generation. The ambient noise levels shall conform to the standards prescribed under EPA Rules, 1989 viz. 75 dBA (daytime) and 70 dBA (night times).
- Occupational health surveillance of the workers should be done on a regular basis and records maintained as per the Factories Act.
- The company shall develop surface water harvesting structures to harvest the rain water for utilization in the lean season besides recharging the ground water table.
- The project proponent shall also comply with all the environmental protection measures and safeguards recommended in the EIA/EMP report. Further, the company must undertake socio-economic development activities in the surrounding villages like community development programmes, educational programmes, drinking water supply and health care etc.
- 10. As proposed, budget shall be earmarked towards capital cost and recurring cost/annum for environment pollution control measures to implement the conditions stipulated by the Ministry of Environment and Forests as well as the State Government. An implementation schedule for implementing all the conditions stipulated herein shall be submitted to the Regional Office of MoEF at Lucknow. The funds so provided shall not be diverted for any other purpose.
- 11. A copy of clearance letter shall be sent by the proponent to concerned Panchayat, Zila Parishad/Municipal Corporation, Urban Local Body and the local NGO, if any, from whom suggestions/representations, if any, were received while processing the proposal. The clearance letter shall also be put on the web site of the company by the proponent.
- 12. The project proponent shall upload the status of compliance of the stipulated environment clearance conditions, including results of monitored data on their website and shall update the same periodically. It shall simultaneously be sent to the Regional Office of the MoEF at Lucknow, CPCB and UPPCB. The criteria pollutant levels namely; PM10, PM2.5, SO2, NOx (ambient levels as well as stack emissions) for the projects shall

5.C for Expension of existing sugar Mill crushing separate hum 72(0) TCD to 20000 TCD & Legitive co-generation privar plant from existing Separate 5.T Mile bill 19.7 Mile (separate biosed) within existing Separation at Khannaria Panoli, Dhavrahira, tithe regar, Lawhingur of Mile Goyent Separation (Mile Regarding).

be monitored and displayed at a convenient location near the main gate of the company in the public domain.

- 13. The project proponent shall also submit six monthly reports on the status of the compliance of the stipulated environmental conditions including results of monitored data (both in hard copies as well as by e-mail) to the Regional Office of MoEF, CPCB and UPPCB. The Regional Office of MoEF at Lucknow / CPCB / SPCB shall monitor the stipulated conditions.
- 14. The environmental statement for each financial year ending 31st March in Form-V as is mandated to be submitted by the project proponent to the concerned State Pollution Control Board as prescribed under the Environment (Protection) Rules, 1986, as amended subsequently, shall also be put on the website of the company along with the status of compliance of environmental conditions and shall also be sent to the Regional Office of the MoEF at Lucknow.
- 15. The Project Proponent shall inform the public that the project has been accorded Environmental Clearance by the SEIAAUP and copies of the clearance letter are available with the SPCB and may also be seen at Website of the SEIAAUP at selaaup.com. This shall be advertised within seven days from the date of issue of the clearance letter, at least in two local newspapers that are widely circulated in the region of which one shall be in the vernacular language of the locality concerned and a copy of the same should be forwarded to the Regional office at Lucknow.
- 16. Project authorities shall inform the Regional Office of MoEF, Lucknow as well as the SEIAA the date of financial closure and final approval of the project by the concerned authorities and the date of commencing the land development work.

#### Specific Conditions

- 1. Filter press should be installed to handle the sludge.
- Two continuous ambient Air Quality Monitoring Station one in up wind and other in predominant wind direction shall be installed immediately after the plant is in operation.
- 3. Flow measurement device should be installed at the outlet of ETP.
- Proposed Expansion of cane crushing and co-generation plant to reduce the emission of particulate matter and gasses Electrostatic Precipitator shall be installed and connected with Boiler duct.
- To control the air emission from power plant a stack of about 72 mts from the ground level for the boiler and 8mt. above ground for DG set would be provided. The SPM emission from the stack shall be less than 150 mg/nm<sup>3</sup>. The exhaust stream from the boiler will be used for the process.
- For minimizing the escape of SO2 from the Sulpherisation process, cane juice will be used as scrubber media which will be reused in the process.
- Total fresh Water requirement shall not exceed 7000 KL/day on 10,000 TCD and shall be met from the ground water through tube well. Waste water generation shall not be more than 1000 m<sup>3</sup>/day in season and 200 m<sup>3</sup>/day in off-season. Permission shall be obtained from the Competent Authority for withdrawal of ground water. No additional Bore Well be installed.
- 8. The process and domestic effluents shall not exceed 1000 m<sup>3</sup>/d and 16 m<sup>3</sup>/d respectively. After treatment through Diffusion Based Activated Sludge Process, the waste water will be subjected to Secondary Clarifier and sludge drying bed based on activated sludge process followed by tertiary treatment. The BOD of the treated effluent shall be more than 30 mg/l. About 80% of the treated effluent will be recycled in the process and 20% will be utilized in irrigation. No effluent shall be discharged outside the factory premises and zero discharge shall be strictly followed.

E.C. for Expansion of existing sugar Mill shufting capacity from 7200 TCD to 10/00, TCD & captive co-generation power plant from existing capacity 9.7 M/W to 35.7 M/W (begase based) within existing Sugar Plant, at Khamaria Payoli, Dhourahre, Isha nagar, Jakhimpur of M/s Covind Sugar Mill Ltd. Regarding.

- Molasses shall be stored in MS tanks or in Pucca Lagoons. The lagoons shall have proper lining with HDPE and shall be kept in proper condition to prevent ground water pollution. As per the CPCB/ SPCB recommendation, storage shall not exceed 15 days capacity.
- 10. The Solid waste generated from the process will be mainly bagasse, filter cake (press mud) and boiler ash. 100 % Bagasse shall be reused as fuel in the boiler and excess bagasse, if any, shall be sent to other sugar plants for power generation. Molasses will be sent to the Distillery unit. Filter cake shall be sent for bio-composting in the Distillery. 32 TPD of Boiler Ash shall be sold to brick manufacturers. Sludge from the scrubber shall be dried and disposed of in the low lying areas. ETP sludge shall be used as fertilizer by the farmers. Used batteries and Waste Lubricating Oil shall be sold to authorized recyclers.
- Adequate green belt shall be provided all around the plant premises (approximately 33% of total area.
- The Industry shall take adequate water conservation measures including providing minimum six(06) RWH pits of size 2.34 X 2.34 X 3 at peak rainfall intensity.
- CREP Guidelines for the Sugar Industries shall be followed by the unit. The capacity of Lagoon shall be as per the CPCB Guidelines.
- 14. Commitments made during the Public Hearing shall be complied with.
- 15. Environmental Corporate Responsibility (ECR) plan along with budgetary provision amounting to 2% of total project profit shall be submitted (within the month) on need base assessment study in the study area. Income generating measures which can help in upliftment of weaker section of society consistent with the traditional skills of the people identified. The programme can include activities such as old age homes, rain water harvesting provisions in nearby areas, development of fodder farm, fruit bearing orchards, vocational training etc. In addition, vocational training for individuals shall be imparted so that poor section of society can take up self-employment and jobs. Separate budget for community development activities and income generating programmers shall be specified.
- 16. The company shall provide housing for construction labour within the site with all necessary infrastructure and facilities such as fuel for cooking, mobile-toilets, safe drinking water, medical health care, créche etc. The housing may be in the form of temporary structures and to be removed after the completion of the project.
- 17. All storm water drain and conveyor belt should be covered.
- 18. Any litigation pending in the Courts of Law it shall be binding on project proponent.
- 19. Parking facility should be provided within the project premises.
- 20. Any appeal against this environmental clearance shall lie with the National Green Tribunal, if preferred, within a period of 30 days as prescribed under Section 11 of the National Environment Appellate Authority Act, 1997.
- All the existing boilers of capacities 20 TPH, 25 TPH and 15 TPH shall be dismantled as mentioned during the presentation.

No construction/operation is to be started without obtaining Prior Environmental Clearance. Concealing factual data and information or submission of false/fabricated data and failure to comply with any of the conditions stipulated in the Prior Environmental Clearance attract action under the provision of Environmental (Protection) Act, 1986.

This Environmental Clearance is subject to ownership of the site by the project proponents in confirmation with approved Master Plan for Lakhimpur Kheri. In case of violation, it would not be effective and would automatically be stand cancelled.

You are also directed to ensure that the proposed site is not a part of any no-

L Clic Expension of existing segar Mill creative centrity from 7200 TCD to 30000 TCD & captive trueworking power plant from existing seconds 9.7 MW to 35.7 MW (begate bread) within existing Super Plant, all Printian Parchs, Dhavrentin, title negar, Lekternov of M/L General Super Mill Ltd. Reporting.

development zone as required/prescribed/identified under law. In case of violation, this permission shall automatically deem to be cancelled. Also, in the event of any dispute on ownership or land use of the proposed site, this clearance shall automatically deemed to be cancelled.

The project proponent will have to submit approved plans and proposals incorporating the conditions specified in the Environmental Clearance within 03 months of issue of the clearance. The SEIAA/MOEF reserves the right to revoke the environmental clearance, if conditions stipulated are not implemented to the satisfaction of SEIAA/MOEF. SEIAA may impose additional environmental conditions or modify the existing ones, if necessary. Necessary statutory clearances should be obtained and submitted before start of any construction activity.

These stipulations would be enforced among others under the provisions of Water (Prevention and Control of Pollution) Act, 1974, the Air (Prevention and Control of Pollution) Act, 1981, the Environment (Protection) Act, 1986, the Public Liability (Insurance) Act, 1991 and EIA Notification, 2006 including the amendments and rules made thereafter.

This is to request you to take further necessary action in the matter as per provision of Gazette Notification No. S.O. 1533(E) dated 14.9.2006, as amended and send regular compliance reports to the authority as prescribed in the aforesaid notification.

(J. S. Yadav)

Member Secretary, SEIAA Dated: As above

#### No. 99.6...... /Parya/SEAC/1745/2013/OSD(T) Date Copy with enclosure for Information and necessary action to:

- The Principal Secretary, Department of Environment, Govt. of Uttar Pradesh, Lucknow.
- Advisor, IA Division, Ministry of Environment & Forests, Govt. of India, Paryavaran Bhavan, CGO Complex, Lodhi Road, New Delhi.
- Chief Conservator, Regional Office, Ministry of Environment & Forests, (Central Region), Kendriya Bhawan, 5th Floor, Sector-H, Aliganj, Lucknow.
- 4. District Magistrate, Lakhimpur Kheri.
- 5. The Member Secretary, U.P. Pollution Control Board, Gomti Nagar, Lucknow.
- 6 Copy to Web Master/ guard file.

(Dr. R.K. Sardana) Secretary, SEAC/ Director (I/C), Environment

## SIX MONTHLY COMPLIANCE REPORT (April, 2022 to September, 2022)

Ambient Air	:	July, 2022
Stack Emission	•	April, 2022
Noise Monitoring	•	July, 2022
Ground Water	•	April, 2022 to September, 2022
ETP Inlet & Outlet	•	April, 2022
Soil Quality	:	July, 2022

of

### M/s Gobind Sugar Mills Limited

### **Sugar Division**

### Village: Khamaria Pandit, Aira Estate

### **Tehsil: Dhaurahra**

### **District: Lakhimpur Kheri**

### Uttar Pradesh - 262722

### By

Environmental and Technical Research Centre (A QCI / NABET Accredited Organization and MoEF, NABL Approved Laboratory) ISO 9001:2015, ISO 14001:2015, ISO 45001:2018



Office & Laboratory: 2/261, Vishwas Khand, Gomti Nagar, Lucknow- 226 010 (U.P.) Email : ETRCLTH@YAHOO.IN, Web: www.etrcindia.com ISO 9001:2015, ISO 14001 : 2015, OHSAS 18001 : 2007

An Approved Laboratory from Ministry of Environment, Forest and Climate change, Govt. of India under EPA 1986

#### ETRCPM14/TES-REP/FT/36

#### TEST REPORT STACK EMISSION MONITORING AND ANALYSIS REPORT STACK No. 01

Test Rep	port Ref No.: ETRC/EPA/6057/2022	Date of Report: 04.04.2022		
Name /A	ddress/Type of Industry	M/s Gobind Sugar Mills Limited		
		Sugar Division		
		Village: Khamaria Pandit, Aira Estate,		
		Tehsil: Dhaurahra		
		District: Lakhimpur Kheri (U.P.) - 262722		
Monitore	d by	ETRC, Lucknow		
Sr. No.	GENERAL INFORMATION	DETAILS		
1.(a)	Date of monitoring	01.04.2022		
(b)	Stack material	MS		
(C)	Height of stack from ground level	40 mts		
(d)	Source to which stack attached	Boiler		
(e)	No of Source attached with capacity	01 No., 70 TPH		
(f)	Type and quantity of fuel used	Bagasse		
(g)	Details of APCS installed	Wet Scrubber		
2.	PARAMETERS	VALUES		
(a)	Ambient temperature (°C)	30.0		
(b)	Stack gas temperature (°C)	129.0		
(C)	Stack gas velocity (m/sec)	11.18		
(d)	Flow rate (LPM)	16		
(e)	Sampling time (minutes)	65		
(f)	Volume of air sampled (liters)	1040		

#### TEST RESULT

Sr. No.	Parameter	Unit	Protocol	Result	Range of Testing / Limit of Detection	Standard (as per CPCB)
1	Particulate Matter	mg/Nm <sup>3</sup>	IS: 11255 (Part-1): 1985 Reaffirmed: 2019	78.6	2.0 - 1000	150

#### ..... END OF REPORT.....

• ETRC warrants that all analytical work is conducted professionally in accordance with all applicable standard laboratory practices and that this data reflects our best attempt to generate accurate results for the sample, mentioned in the report as above.

The result relate only to the items tested.

ETRC does not assume any liability for any claims or damages related to the quality of parameter analyzed in the results and/or the performance of the
equipment constituting to the results.

All disputes subject to Lucknow jurisdiction.

This report is not to be reproduced wholly or in part and cannot be used as evidence in the court of law and should not be used in any advertising
media without our special permission in writing.

Complain register is available in our laboratory.

bloroma:

CHECKED \* A

Zilvi ejorg

Authorized Signatory (Ritu Garg) QM



Office & Laboratory: 2/261, Vishwas Khand, Gomti Nagar, Lucknow- 226 010 (U.P.) Email : ETRCLTH@YAHOO.IN, Web: www.etrcindia.com ISO 9001:2015, ISO 14001 : 2015, OHSAS 18001 : 2007

An Approved Laboratory from Ministry of Environment, Forest and Climate change, Govt. of India under EPA 1986

#### ETRCPM14/TES-REP/FT/36

#### TEST REPORT STACK EMISSION MONITORING AND ANALYSIS REPORT STACK No. 02

<b>Test Re</b>	port Ref No.: ETRC/EPA/6058/2022	Date of Report: 04.04.2022		
Name /	Address/Type of Industry	M/s Gobind Sugar Mills Limited Sugar Division Village: Khamaria Pandit, Aira Estate, Tehsil: Dhaurahra District: Lakhimpur Kheri (U.P.) - 262722 ETRC, Lucknow		
Monitor	ed by			
Sr. No.	GENERAL INFORMATION	DETAILS		
1.(a)	Date of monitoring	01.04.2022		
(b)	Stack material	RCC		
(C)	Height of stack from ground level	72 mts		
(d)	Source to which stack attached	Boiler		
(e)	No of Source attached with capacity	01 Nos., 150 TPH		
(f)	Type and quantity of fuel used	Bagasse		
(g)	Details of APCS installed	ESP		
2.	PARAMETERS	VALUES		
(a)	Ambient temperature (°C)	31.0		
(b)	Stack gas temperature (°C)	128.0		
(c)	Stack gas velocity (m/sec)	11.37		
(d)	Flow rate (LPM)	16		
(e)	Sampling time (minutes)	64		
(f)	Volume of air sampled (liters)	1024		

#### TEST RESULT

Sr. No.	Parameter	Unit	Protocol	Result	Range of Testing / Limit of Detection	Standard (as per CPCB)
1	Particulate Matter	mg/Nm <sup>3</sup>	IS: 11255 (Part-1): 1985 Reaffirmed: 2019	81.3	2.0 - 1000	150

#### ..... END OF REPORT.....

ETRC warrants that all analytical work is conducted professionally in accordance with all applicable standard laboratory practices and that this data
reflects our best attempt to generate accurate results for the sample, mentioned in the report as above.

The result relate only to the items tested.

• ETRC does not assume any liability for any claims or damages related to the quality of parameter analyzed in the results and/or the performance of the equipment constituting to the results.

All disputes subject to Lucknow jurisdiction.

This report is not to be reproduced wholly or in part and cannot be used as evidence in the court of law and should not be used in any advertising
media without our special permission in writing.

Complain register is available in our laboratory.

Verma **Authorized Signatory** (Sandeep Kr Verma) Lab-Incharge

CHECKED

2. Jui - yarg

Authorized Signatory (Ritu Garg) QM



Office & Laboratory: 2/261, Vishwas Khand, Gomti Nagar, Lucknow- 226 010 (U.P.) Email : ETRCLTH@YAHOO.IN, Web: www.etrcindia.com ISO 9001:2015, ISO 14001 : 2015, OHSAS 18001 : 2007

An Approved Laboratory from Ministry of Environment, Forest and Climate change, Govt. of India under EPA 1986

#### ETRCPM14/TES-REP/FT/17

#### TEST REPORT WATER ANALYSIS

Test Report Ref No.: ETRC/EPA/6059/2022	Date of Report: 04.04.2022
Name /Address/Type of Industry	M/s Gobind Sugar Mills Limited
	Sugar Division
	Village: Khamaria Pandit, Aira Estate,
	Tehsil: Dhaurahra
	District: Lakhimpur Kheri (U.P.) - 262722

#### SAMPLE DETAILS

1	Water/ Waste Water	Ground Water	5	Packing Condition	Sealed
2	Sample Description	Borewell Water	6	Sample Collected By	ETRC, Lucknow
3	Sample received date	01.04.2022	7	Analysis Start Date	01.04.2022
4	Sample Quantity	5.0 liters	8	Analysis End Date	04.04.2022

Sr.	Test Parameter	Unit	Protocol/Test Method	Result	Range of testing	Indian Standard 10500: 2012	
No					/limit of detection	Desirable	Permissible
			Physico-chemical Para	meters			
1	Colour	Hazen	IS: 3025 (Part-4): 1983 Reaffirmed: 2017	<5.0	5 - 30	5	15
2	Odour	-	IS: 3025 (Part-5): 1983 Reaffirmed: 2017	Agreeable	Qualitative	Agreeable	Agreeable
3	рН	-	APHA 23 <sup>rd</sup> Ed. 2017-4500 H <sup>+</sup>	7.4	1 - 14	6.5-8.5	No Relaxation
4	Turbidity	NTU	APHA 23 <sup>rd</sup> Ed. 2017-2130 B	BDL	2 - 40	1	5
5	Total Dissolved Solids (TDS)	mg/l	IS: 3025 (Part-16): 1984 Reaffirmed: 2017	428.0	10 - 5000	500	2000
6	Ammonia (as total ammonia-N)	mg/l	APHA 23 <sup>rd</sup> Ed. 2017-4500-NH <sub>3</sub> F	BDL	0.5 - 2	0.5	No Relaxation
7	Anionic Detergents (as MBAS)	mg/l	APHA 23 <sup>rd</sup> Ed. 2017-5540 C	BDL	0.05 - 0.5	0.2	1.0
8	Calcium as Ca	mg/l	IS: 3025 (Part-40): 1991 Reaffirmed: 2019	60.8	2.0 - 600	75	200
9	Magnesium as Mg	mg/l	APHA 23 <sup>rd</sup> Ed. 2017-3500 Mg, B	27.21	0.1 - 200	30	100
10	Chloride as Cl	mg/l	APHA 23rd Ed. 2017-4500-CI B	30.0	2.0 - 2000	250	1000
11	Fluoride as F	mg/l	APHA 23 <sup>rd</sup> Ed. 2017-4500 F <sup>-</sup> C	0.42	0.02 - 5.0	1.0	1.5
12	Free Residual Chlorine	mg/l	IS: 3025 (Part-26): 1986 Reaffirmed: 2019	BDL	0.1 - 5.0	0.2	1.0
13	Nitrate as NO <sub>3</sub>	mg/l	IS: 3025 (Part-34): 1986 Reaffirmed: 2019	6.4	1.0 - 70	45	No Relaxation
14	Phenolic Compound (as C <sub>6</sub> H <sub>5</sub> OH)	mg/l	APHA 23 <sup>rd</sup> Ed. 2017-5530 C	BDL	0.001 - 0.005	0.001	0.002
15	Sulphate as SO <sub>4</sub>	mg/l	APHA 23 <sup>rd</sup> Ed. 2017-4500- SO4 <sup>2-</sup>	30.0	1.0 - 500	200	400
16	Alkalinity as CaCO <sub>3</sub>	mg/l	APHA 23 <sup>rd</sup> Ed. 2017-2320 B	288.0	2.0 - 1000	200	600
17	Total Hardness as CaCO <sub>3</sub>	mg/l	APHA 23 <sup>rd</sup> Ed. 2017-2340 C	264.0	5.0 - 800	200	600
18	Aluminium as Al	mg/l	APHA 23 <sup>rd</sup> Ed. 2017-3120 B (ICP-OES)	BDL	0.015 - 5.0	0.03	0.2
19	Boron as B	mg/l	APHA 23 <sup>rd</sup> Ed. 2017-3120 B (ICP-OES)	BDL	0.05 - 2.0	0.5	1.0
20	Copper as Cu	mg/l	APHA 23 <sup>rd</sup> Ed. 2017-3120 B (ICP-OES)	BDL	0.03 - 10	0.05	1.5

#### TEST RESULT

Page 1 of 2



Office & Laboratory: 2/261, Vishwas Khand, Gomti Nagar, Lucknow- 226 010 (U.P.) Email : ETRCLTH@YAHOO.IN, Web: www.etrcindia.com

ISO 9001:2015, ISO 14001 : 2015, OHSAS 18001 : 2007

An Approved Laboratory from Ministry of Environment, Forest and Climate change, Govt. of India under EPA 1986

Tes	st Report Ref No.: E	TRC/EF	A/6059/2022				
21	Iron as Fe	mg/i	APHA 23 <sup>rd</sup> Ed. 2017-3120 B (ICP-OES)	0.11	0.05 - 20	0.3	No Relaxation
22	Manganese as Mn	mg/l	APHA 23 <sup>rd</sup> Ed. 2017-3120 B (ICP-OES)	0.02	0.02 - 5.0	0.1	0.3
23	Zinc as Zn	mg/l	APHA 23 <sup>rd</sup> Ed. 2017-3120 B (ICP-OES)	0.43	0.05 - 15	5	15
24	Cadmium as Cd	mg/l	APHA 23 <sup>rd</sup> Ed. 2017-3120 B (ICP-OES)	BDL	0.05 - 2.0	0.003	No Relaxation
25	Lead as Pb	mg/l	APHA 23 <sup>rd</sup> Ed. 2017-3120 B (ICP-OES)	BDL	0.01 - 10	0.01	No Relaxation
26	Mercury as Hg	µg/l	APHA 23 <sup>rd</sup> Ed. 2017-3120 B (ICP-OES)	BDL	0.5 - 1000	1.0	No Relaxation
27	Nickel as Ni	mg/l	APHA 23 <sup>rd</sup> Ed. 2017-3120 B (ICP-OES)	BDL	0.05 - 5.0	0.02	No Relaxation
28	Arsenic as As	mg/l	APHA 23 <sup>rd</sup> Ed. 2017-3120 B (ICP-OES)	BDL	0.02 - 2.0	0.01	0.05
29	Total Chromium	mg/l	APHA 23 <sup>rd</sup> Ed. 2017-3120 B (ICP-OES)	BDL	0.03 - 5.0	0.05	No Relaxation
			Microbiological Param	eters			
30	E. coli	MPN/ 100 ml	IS: 1622 - 1981 Reaffirmed: 2019	Absent	≥ 2 MPN Present or Absent per 100 ml		e detected in any ml sample
31	T. coli	MPN/ 100 ml	IS: 1622 - 1981 Reaffirmed: 2019	181 Absent ≥ 2 MPN Present or Sha			e detected in any ml sample

**BDL=Below Detection Limit** 

..... END OF REPORT......

ETRC warrants that all analytical work is conducted professionally in accordance with all applicable standard laboratory practices and that this data reflects our best attempt to generate accurate results for the sample, mentioned in the report as above.

The result relate only to the items tested.

ETRC does not assume any liability for any claims or damages related to the quality of parameter analyzed in the results and/or the performance of the equipment constituting to the results.

All disputes subject to Lucknow jurisdiction.

This report is not to be reproduced wholly or in part and cannot be used as evidence in the court of law and should not be used in any advertising media without our special permission in writing.

Complain register is available in our laboratory.

Norma



Ribi egorg

**Authorized Signatory** (Ritu Garg) QM



Office & Laboratory: 2/261, Vishwas Khand, Gomti Nagar, Lucknow- 226 010 (U.P.) Email : ETRCLTH@YAHOO.IN, Web: www.etrcindia.com ISO 9001:2015, ISO 14001 : 2015, OHSAS 18001 : 2007

An Approved Laboratory from Ministry of Environment, Forest and Climate change, Govt. of India under EPA 1986

#### ETRCPM14/TES-REP/FT/17

#### TEST REPORT WATER ANALYSIS

Test Report Ref No.: ETRC/EPA/6060/2022	Date of Report: 04.04.2022
Name /Address/Type of Industry	M/s Gobind Sugar Mills Limited
	Sugar Division
	Village: Khamaria Pandit, Aira Estate,
	Tehsil: Dhaurahra
	District: Lakhimpur Kheri (U.P.) - 262722

#### SAMPLE DETAILS

1	Water/Waste Water	Waste Water	5	Packing Condition	Sealed
2	Sample Description	ETP Inlet	6	Sample Collected By	ETRC, Lucknow
3	Sample received date	01.04.2022	7	Analysis Start Date	01.04.2022
4	Sample Quantity	2.0 liters	8	Analysis End Date	04.04.2022

#### TEST RESULT

Sr. No.	Test Parameter	Unit	Protocol/Test Method	Result	Range of testing /limit of detection
1	рН	-	APHA 23 <sup>rd</sup> Ed. 2017-4500H <sup>+</sup>	4.7	1 - 14
2	Total Dissolved Solid (TDS)	mg/l	IS: 3025 (Part-16): 1984 Reaffirmed: 2017	1458.6	10 - 40000
3	Total Suspended Solid (TSS)	mg/l	APHA 23 <sup>rd</sup> Ed. 2017-2540 D	264.5	5.0 - 20000
4	Bio-chemical Oxygen Demand (BOD)	mg/l	IS: 3025 (Part-44): 1993 Reaffirmed: 2019	674.0	1.0 - 150000
5	Chemical Oxygen Demand (COD)	mg/l	IS: 3025 (Part-58): 2006 Reaffirmed: 2017	2168.0	2.0 - 600000

..... END OF REPORT......

• ETRC warrants that all analytical work is conducted professionally in accordance with all applicable standard laboratory practices and that this data reflects our best attempt to generate accurate results for the sample, mentioned in the report as above.

The result relate only to the items tested.

• ETRC does not assume any liability for any claims or damages related to the quality of parameter analyzed in the results and/or the performance of the equipment constituting to the results.

All disputes subject to Lucknow jurisdiction.

• This report is not to be reproduced wholly or in part and cannot be used as evidence in the court of law and should not be used in any advertising media without our special permission in writing.

Complain register is available in our laboratory

Jerma. **Authorized Signatory** 

echric CHECKED

Zili-yarg

Authorized Signatory (Ritu Garg) QM



Office & Laboratory: 2/261, Vishwas Khand, Gomti Nagar, Lucknow- 226 010 (U.P.) Email : ETRCLTH@YAHOO.IN, Web: www.etrcindia.com ISO 9001:2015, ISO 14001 : 2015, OHSAS 18001 : 2007

An Approved Laboratory from Ministry of Environment, Forest and Climate change, Govt. of India under EPA 1986

#### ETRCPM14/TES-REP/FT/17

#### TEST REPORT WATER ANALYSIS

Test Report Ref No.: ETRC/EPA/6061/2022	Date of Report: 04.04.2022
Name /Address/Type of Industry	M/s Gobind Sugar Mills Limited
	Sugar Division
	Village: Khamaria Pandit, Aira Estate.
	Tehsil: Dhaurahra
	District: Lakhimpur Kheri (U.P.) - 262722

#### SAMPLE DETAILS

1	Water/Waste Water	Waste Water	5	Packing Condition	Sealed
2	Sample Description	ETP Outlet	6	Sample Collected By	ETRC, Lucknow
3	Sample received date	01.04.2022	7	Analysis Start Date	01.04.2022
4	Sample Quantity	2.0 liters	8	Analysis End Date	04.04.2022

#### TEST RESULT

Sr. No.	Test Parameter	Unit	Protocol/Test Method	Result	Range of testing /limit of detection
1	pH	-	APHA 23 <sup>rd</sup> Ed. 2017-4500H <sup>+</sup>	7.4	1 - 14
2	Total Dissolved Solid (TDS)	mg/l	IS: 3025 (Part-16): 1984 Reaffirmed: 2017	875.5	10 - 40000
3	Total Suspended Solid (TSS)	mg/l	APHA 23 <sup>rd</sup> Ed. 2017-2540 D	28.6	5.0 - 20000
4	Bio-chemical Oxygen Demand (BOD)	mg/l	IS: 3025 (Part-44): 1993 Reaffirmed: 2019	22.0	1.0 - 150000
5	Chemical Oxygen Demand (COD)	mg/l	IS: 3025 (Part-58): 2006 Reaffirmed: 2017	92.0	2.0 - 600000

..... END OF REPORT......

• ETRC warrants that all analytical work is conducted professionally in accordance with all applicable standard laboratory practices and that this data reflects our best attempt to generate accurate results for the sample, mentioned in the report as above.

The result relate only to the items tested.

ETRC does not assume any liability for any claims or damages related to the quality of parameter analyzed in the results and/or the performance of the equipment
constituting to the results.

All disputes subject to Lucknow jurisdiction.

This report is not to be reproduced wholly or in part and cannot be used as evidence in the court of law and should not be used in any advertising media without our special permission in writing.
Complain register is available in our laboratory.

larma.



Zili ejorg

Authorized Signatory (Ritu Garg) QM



Office & Laboratory: 2/261, Vishwas Khand, Gomti Nagar, Lucknow- 226 010 (U.P.) Email : ETRCLTH@YAHOO.IN, Web: www.etrcindia.com ISO 9001:2015, ISO 14001 : 2015, OHSAS 18001 : 2007

An Approved Laboratory from Ministry of Environment, Forest and Climate change, Govt. of India under EPA 1986

#### ETRCPM14/TES-REP/FT/17

#### TEST REPORT WATER ANALYSIS

Test Report Ref No. ETRC/EPA/6360/2022	Date of Report: 11/05/2022
Name /Address/Type of Industry	M/s Gobind Sugar Mills Limited
	Sugar Division
	Village: Khamaria Pandit, Aira Estate
	Tehsil: Dhaurahra
	District: Lakhimpur Kheri (U.P.) - 262722

#### **SAMPLE DETAILS**

1	Water/ Waste Water	Ground Water	5	Packing Condition	Sealed
2	Sample Description	Borewell Water	6	Sample Collected By	Industry Self
3	Sample received date	08.05.2022	7	Analysis Start Date	08.05.2022
4	Sample Quantity	5.0 liters	8	Analysis End Date	08.05.2022

#### **TEST RESULT**

Sr.	Test Parameter	Unit	Protocol/Test Method	Result	Range of testing	Indian Standard 10500 : 2012	
No					/limit of detection	Desirable	Permissible
			Physico-chemical Para	meters			
1	Colour	Hazen	IS: 3025 (Part-4): 1983 Reaffirmed: 2017	<5.0	5 - 30	5	15
2	Odour	-	IS: 3025 (Part-5): 1983 Reaffirmed: 2017	Agreeable	Qualitative	Agreeable	Agreeable
3	рН	-	APHA 23 <sup>rd</sup> Ed. 2017-4500 H <sup>+</sup>	7.5	1 - 14	6.5-8.5	No Relaxation
4	Turbidity	NTU	APHA 23 <sup>rd</sup> Ed. 2017-2130 B	BDL	2 - 40	1	5
5	Total Dissolved Solids (TDS)	mg/l	IS: 3025 (Part-16): 1984 Reaffirmed: 2017	406.4	10 - 5000	500	2000
6	Ammonia (as total ammonia-N)	mg/ł	APHA 23 <sup>rd</sup> Ed. 2017-4500-NH <sub>3</sub> F	BDL	0.5 - 2	0.5	No Relaxation
7	Anionic Detergents (as MBAS)	mg/l	APHA 23 <sup>rd</sup> Ed. 2017-5540 C	BDL	0.05 - 0.5	0.2	1.0
8	Calcium as Ca	mg/l	IS: 3025 (Part-40): 1991 Reaffirmed: 2019	59.2	2.0 - 600	75	200
9	Magnesium as Mg	mg/l	APHA 23 <sup>rd</sup> Ed. 2017-3500 Mg, B	29.16	0.1 - 200	30	100
10	Chloride as Cl	mg/l	APHA 23 <sup>rd</sup> Ed. 2017-4500-CI <sup>-</sup> B	28.0	2.0 - 2000	250	1000
11	Fluoride as F	mg/l	APHA 23rd Ed. 2017-4500 F C	0.35	0.02 - 5.0	1.0	1.5
12	Free Residual Chlorine	mg/l	IS: 3025 (Part-26): 1986 Reaffirmed: 2019	BDL	0.1 - 5.0	0.2	1.0
13	Nitrate as NO <sub>3</sub>	mg/l	IS: 3025 (Part-34): 1986 Reaffirmed: 2019	9.8	1.0 - 70	45	No Relaxation
14	Phenolic Compound (as C <sub>6</sub> H <sub>5</sub> OH)	mg/l	APHA 23 <sup>rd</sup> Ed. 2017-5530 C	BDL	0.001 - 0.005	0.001	0.002
15	Sulphate as SO <sub>4</sub>	mg/l	APHA 23 <sup>rd</sup> Ed. 2017-4500- SO4 <sup>2-</sup>	28.0	1.0 - 500	200	400
16	Alkalinity as CaCO <sub>3</sub>	mg/l	APHA 23 <sup>rd</sup> Ed. 2017-2320 B	296.0	2.0 - 1000	200	600
17	Total Hardness as CaCO <sub>3</sub>	mg/l	APHA 23 <sup>rd</sup> Ed. 2017-2340 C	268.0	5.0 - 800	200	600
18	Aluminium as Al	mg/l	APHA 23 <sup>rd</sup> Ed. 2017-3120 B (ICP-OES)	BDL	0.015 - 5.0	0.03	0.2
19	Boron as B	mg/l	APHA 23 <sup>rd</sup> Ed. 2017-3120 B (ICP-OES)	BDL	0.05 - 2.0	0.5	1.0
20	Copper as Cu	mg/l	APHA 23 <sup>rd</sup> Ed. 2017-3120 B (ICP-OES)	BDL	0.03 - 10	0.05	1.5

Page 1 of 2



Office & Laboratory: 2/261, Vishwas Khand, Gomti Nagar, Lucknow- 226 010 (U.P.) Email : ETRCLTH@YAHOO.IN, Web: www.etrcindia.com

ISO 9001:2015, ISO 14001 : 2015, OHSAS 18001 : 2007

An Approved Laboratory from Ministry of Environment, Forest and Climate change, Govt. of India under EPA 1986

Tes	st Report Ref No.	ETRC/EP	A/6360/2022				
21	Iron as Fe	mg/l	APHA 23 <sup>rd</sup> Ed. 2017-3120 B (ICP-OES)	0.12	0.05 - 20	0.3	No Relaxation
22	Manganese as Mn	mg/l	APHA 23 <sup>rd</sup> Ed. 2017-3120 B (ICP-OES)	0.02	0.02 - 5.0	0.1	0.3
23	Zinc as Zn	mg/l	APHA 23 <sup>rd</sup> Ed. 2017-3120 B (ICP-OES)	0.38	0.05 - 15	5	15
24	Cadmium as Cd	mg/i	APHA 23 <sup>rd</sup> Ed. 2017-3120 B (ICP-OES)	BDL	0.05 - 2.0	0.003	No Relaxation
25	Lead as Pb	mg/l	APHA 23 <sup>rd</sup> Ed. 2017-3120 B (ICP-OES)	BDL	0.01 - 10	0.01	No Relaxation
26	Mercury as Hg	µg/l	APHA 23 <sup>rd</sup> Ed. 2017-3120 B (ICP-OES)	BDL	0.5 - 1000	1.0	No Relaxation
27	Nickel as Ni	mg/l	APHA 23 <sup>rd</sup> Ed. 2017-3120 B (ICP-OES)	BDL	0.05 - 5.0	0.02	No Relaxation
28	Arsenic as As	mg/l	APHA 23 <sup>rd</sup> Ed. 2017-3120 B (ICP-OES)	BDL	0.02 - 2.0	0.01	0.05
29	Total Chromium	mg/l	APHA 23 <sup>rd</sup> Ed. 2017-3120 B (ICP-OES)	BDL	0.03 - 5.0	0.05	No Relaxation
			Microbiological Paran	neters			
30	E. coli	MPN/ 100 ml	IS: 1622 - 1981 Reaffirmed: 2019	Absent	≥ 2 MPN Present or Absent per 100 ml	Shall not be detected in any 100 ml sample	
31	T. coli	MPN/ 100 ml	IS: 1622 - 1981 Reaffirmed: 2019	Absent	≥ 2 MPN Present or Absent per 100 ml	Shall not be detected in an 100 ml sample	

BDL=Below Detection Limit

..... END OF REPORT......

ETRC warrants that all analytical work is conducted professionally in accordance with all applicable standard laboratory practices and that this data reflects our best
attempt to generate accurate results for the sample, mentioned in the report as above.

The result relate only to the items tested.

• ETRC does not assume any liability for any claims or damages related to the quality of parameter analyzed in the results and/or the performance of the equipment constituting to the results.

All disputes subject to Lucknow jurisdiction.

This report is not to be reproduced wholly or in part and cannot be used as evidence in the court of law and should not be used in any advertising media without our special permission in writing.

Complain register is available in our laboratory.

Jerma.

Authorized Signatory (Sandeep Kr Verma) Lab-Incharge



Ribi yarg

Authorized Signatory (Ritu Garg) QM



Office & Laboratory: 2/261, Vishwas Khand, Gomti Nagar, Lucknow- 226 010 (U.P.) Email : ETRCLTH@YAHOO.IN, Web: www.etrcindia.com ISO 9001:2015, ISO 14001 : 2015, OHSAS 18001 : 2007

An Approved Laboratory from Ministry of Environment, Forest and Climate change, Govt. of India under EPA 1986

#### ETRCPM14/TES-REP/FT/17

#### TEST REPORT WATER ANALYSIS

Test Report Ref No. ETRC/EPA/6497/2022	Date of Report: 09/06/2022
Name /Address/Type of Industry	M/s Gobind Sugar Mills Limited
	Sugar Division
	Village: Khamaria Pandit, Aira Estate,
	Tehsil: Dhaurahra
	District: Lakhimpur Kheri (U.P.) - 262722

#### SAMPLE DETAILS

1	Water/Waste Water	Ground Water	5	Packing Condition	Sealed
2	Sample Description	Borewell Water	6	Sample Collected By	Industry Self
3	Sample received date	04.06.2022	7	Analysis Start Date	04.06.2022
4	Sample Quantity	5.0 liters	8	Analysis End Date	08.06.2022

#### **TEST RESULT**

Sr.	Test Parameter	Test Parameter Unit Prot	Protocol/Test Method	otocol/Test Method Result			Indian Standard 10500: 2012	
No					/limit of detection	Desirable	Permissible	
			Physico-chemical Para	meters				
1	Colour	Hazen	IS: 3025 (Part-4): 1983 Reaffirmed: 2017	<5.0	5 - 30	5	15	
2	Odour	-	IS: 3025 (Part-5): 1983 Reaffirmed: 2017	Agreeable	Qualitative	Agreeable	Agreeable	
3	рН	-	APHA 23 <sup>rd</sup> Ed. 2017-4500 H <sup>*</sup>	7.5	1 - 14	6.5-8.5	No Relaxation	
4	Turbidity	NTU	APHA 23 <sup>rd</sup> Ed. 2017-2130 B	BDL	2 - 40	1	5	
5	Total Dissolved Solids (TDS)	mg/l	IS: 3025 (Part-16): 1984 Reaffirmed: 2017	436.8	10 - 5000	500	2000	
6	Ammonia (as total ammonia-N)	mg/l	APHA 23 <sup>rd</sup> Ed. 2017-4500-NH <sub>3</sub> F	BDL	0.5 - 2	0.5	No Relaxation	
7	Anionic Detergents (as MBAS)	mg/l	APHA 23 <sup>rd</sup> Ed. 2017-5540 C	BDL	0.05 - 0.5	0.2	1.0	
8	Calcium as Ca	mg/l	IS: 3025 (Part-40): 1991 Reaffirmed: 2019	59.2	2.0 - 600	75	200	
9	Magnesium as Mg	mg/l	APHA 23rd Ed. 2017-3500 Mg, B	34.99	0.1 - 200	30	100	
10	Chloride as Cl	mg/l	APHA 23rd Ed. 2017-4500-CI B	26.0	2.0 - 2000	250	1000	
11	Fluoride as F	mg/l	APHA 23 <sup>rd</sup> Ed. 2017-4500 F <sup>-</sup> C	0.41	0.02 - 5.0	1.0	1.5	
12	Free Residual Chlorine	mg/l	IS: 3025 (Part-26): 1986 Reaffirmed: 2019	BDL	0.1 - 5.0	0.2	1.0	
13	Nitrate as NO <sub>3</sub>	mg/l	IS: 3025 (Part-34): 1986 Reaffirmed: 2019	10.2	1.0 - 70	45	No Relaxation	
14	Phenolic Compound (as C <sub>6</sub> H <sub>5</sub> OH)	mg/l	APHA 23 <sup>rd</sup> Ed. 2017-5530 C	BDL	0.001 - 0.005	0.001	0.002	
15	Sulphate as SO <sub>4</sub>	mg/l	APHA 23 <sup>rd</sup> Ed. 2017-4500- SO4 <sup>2-</sup>	36.0	1.0 - 500	200	400	
16	Alkalinity as CaCO <sub>3</sub>	mg/l	APHA 23 <sup>rd</sup> Ed. 2017-2320 B	316.0	2.0 - 1000	200	600	
17	Total Hardness as CaCO <sub>3</sub>	mg/l	APHA 23 <sup>rd</sup> Ed. 2017-2340 C	292.0	5.0 - 800	200	600	
18	Aluminium as Al	mg/l	APHA 23 <sup>rd</sup> Ed. 2017-3120 B (ICP-OES)	BDL	0.015 - 5.0	0.03	0.2	
19	Boron as B	mg/l	APHA 23 <sup>rd</sup> Ed. 2017-3120 B (ICP-OES)	BDL	0.05 - 2.0	0.5	1.0	
20	Copper as Cu	mg/l	APHA 23 <sup>rd</sup> Ed. 2017-3120 B (ICP-OES)	BDL	0.03 - 10	0.05	1.5	

Page 1 of 2



Office & Laboratory: 2/261, Vishwas Khand, Gomti Nagar, Lucknow- 226 010 (U.P.) Email : ETRCLTH@YAHOO.IN, Web: www.etrcindia.com ISO 9001:2015, ISO 14001 : 2015, OHSAS 18001 : 2007

An Approved Laboratory from Ministry of Environment, Forest and Climate change, Govt. of India under EPA 1986

Tes	st Report Ref No.	ETRC/EP	A/6497/2022				
21	Iron as Fe	mg/l	APHA 23 <sup>rd</sup> Ed. 2017-3120 B (ICP-OES)	0.14	0.05 - 20	0.3	No Relaxation
22	Manganese as Mn	mg/l	APHA 23 <sup>rd</sup> Ed. 2017-3120 B (ICP-OES)	0.08	0.02 - 5.0	0.1	0.3
23	Zinc as Zn	mg/l	APHA 23 <sup>rd</sup> Ed. 2017-3120 B (ICP-OES)	0.29	0.05 - 15	5	15
24	Cadmium as Cd	mg/l	APHA 23 <sup>rd</sup> Ed. 2017-3120 B (ICP-OES)	BDL	0.05 - 2.0	0.003	No Relaxation
25	Lead as Pb	mg/l	APHA 23 <sup>rd</sup> Ed. 2017-3120 B (ICP-OES)	BDL	0.01 - 10	0.01	No Relaxation
26	Mercury as Hg	µg/l	APHA 23 <sup>rd</sup> Ed. 2017-3120 B (ICP-OES)	BDL	0.5 - 1000	1.0	No Relaxation
27	Nickel as Ni	mg/l	APHA 23 <sup>rd</sup> Ed. 2017-3120 B (ICP-OES)	BDL	0.05 - 5.0	0.02	No Relaxation
28	Arsenic as As	mg/l	APHA 23 <sup>rd</sup> Ed. 2017-3120 B (ICP-OES)	BDL	0.02 - 2.0	0.01	0.05
29	Total Chromium	mg/l	APHA 23 <sup>rd</sup> Ed. 2017-3120 B (ICP-OES)	BDL	0.03 - 5.0	0.05	No Relaxation
			Microbiological Param	eters			
30	E. coli	MPN/ 100 ml	IS: 1622 - 1981 Reaffirmed: 2019	Absent	≥ 2 MPN Present or Absent per 100 ml	Shall not be detected in an 100 ml sample	
31	T. coli	MPN/ 100 ml	IS: 1622 - 1981 Reaffirmed: 2019	Absent	≥ 2 MPN Present or Absent per 100 ml		e detected in any ml sample

BDL=Below Detection Limit

..... END OF REPORT......

• ETRC warrants that all analytical work is conducted professionally in accordance with all applicable standard laboratory practices and that this data reflects our best attempt to generate accurate results for the sample, mentioned in the report as above.

• The result relate only to the items tested.

• ETRC does not assume any liability for any claims or damages related to the quality of parameter analyzed in the results and/or the performance of the equipment constituting to the results.

All disputes subject to Lucknow jurisdiction.

• This report is not to be reproduced wholly or in part and cannot be used as evidence in the court of law and should not be used in any advertising media without our special permission in writing.

Complain register is available in our laboratory.

Norma Authorized Signatory



Zilvi Lavy

Authorized Signatory (Ritu Garg) QM



Office & Laboratory: 2/261, Vishwas Khand, Gomti Nagar, Lucknow- 226 010 (U.P.) Email : ETRCLTH@YAHOO.IN, Web: www.etrcindia.com ISO 9001:2015, ISO 14001 : 2015, OHSAS 18001 : 2007

An Approved Laboratory from Ministry of Environment, Forest and Climate change, Govt. of India under EPA 1986

#### ETRCPM14/TES-REP/FT/37

#### TEST REPORT AMBIENT AIR QUALITY MONITORING REPORT

Test Re	port Ref No.: ETRC/EPA/6646/2022	Date of Report: 14.07.	.2022	
Name /	Address/Type of Industry	M/s Gobind Sugar Mil	s Limited	
		Sugar Division		
		Village: Khamaria Par	ndit. Aira Estate.	
		Tehsil: Dhaurahra	,	
		District: Lakhimpur Kheri (U.P.) -		
Monitor	ed by	ETRC, Lucknow		
Locatio	۱ of Sampling points	Near Main Gate (Factory Premises)		
Sr. No.	GENERAL OBSERVATIONS	DETAILS-PM <sub>10</sub>	DETAILS-PM25	
1 (a)	Weather conditions	Clear	Clear	
(b)	Wind direction	West to East	West to East	
(c)	Average humidity (%)	58	58	
(d)	Average ambient temperature (°C)	26	26	
(e)	Time of Sampling Started (Hours)	10:08 am (07.07.2022)	10:08 am (07.07.2022)	
(f)	Time of Sampling completed (Hours)	10:02 am (08.07.2022)	10:02 am (08.07.2022)	
(g)	Total time of sampling (Minutes)	24 hour (1418 minutes)	24 hour (1418 minutes)	
2	Average Air sampling rate for PM (m <sup>3</sup> /minute)	1.150	NA	
3	Average sampling rate for gas (LPM)	0.5	NA	
4	TOTAL VOLUME OF AIR SAMPLED			
	PM	• 1631.16	• 23.628	
	• GAS	• 709.2		

#### **TEST RESULT**

Sr. No.	Particulars	Protocol	Unit	Result	Range of testing /limit of detection	Standard as per NAAQS ; dated 18/11/ 2009
1	Particulate matters size less than 10 μm (PM <sub>10</sub> )	IS: 5182 (Part-23): 2006 Reaffirmed: 2017	µg/m³	86.3	5.0 - 1200	For 24 hour =100
2	Particulate matters size less than 2.5 µm (PM <sub>2.5</sub> )	IS: 5182 (Part-24): 2019	µg/m³	50.36	2.0 - 500	For 24 hour =60
3	Sulphur Dioxide (SO <sub>2</sub> )	IS: 5182 (Part-2): 2001 Reaffirmed: 2017	µg/m³	14.49	5.0 - 1050	For 24 hour =80
4	Oxides of Nitrogen (NO <sub>x</sub> )	IS: 5182 (Part-6): 2006 Reaffirmed: 2017	µg/m³	21.05	6.0 - 750	For 24 hour =80

..... END OF REPORT......

• ETRC warrants that all analytical work is conducted professionally in accordance with all applicable standard laboratory practices and that this data reflects our best attempt to generate accurate results for the sample, mentioned in the report as above.

The result relate only to the items tested.

• ETRC does not assume any liability for any claims or damages related to the quality of parameter analyzed in the results and/or the performance of the equipment constituting to the results.

All disputes subject to Lucknow jurisdiction.

This report is not to be reproduced wholly or in part and cannot be used as evidence in the court of law and should not be used in any advertising media without our special permission in writing.
Complain register is available in our laboratory.

playma-

Authorized Signatory (Sandeep Kr Verma) Lab-Incharge



Reliegary

Authorized Signatory (Ritu Garg) QM



Office & Laboratory: 2/261, Vishwas Khand, Gomti Nagar, Lucknow- 226 010 (U.P.) Email : ETRCLTH@YAHOO.IN, Web: www.etrcindia.com ISO 9001:2015, ISO 14001 : 2015, OHSAS 18001 : 2007

An Approved Laboratory from Ministry of Environment, Forest and Climate change, Govt. of India under EPA 1986

#### ETRCPM14/TES-REP/FT/37

#### TEST REPORT AMBIENT AIR QUALITY MONITORING REPORT

<b>Test Re</b>	port Ref No.: ETRC/EPA/6647/2022	Date of Report: 14.07.	2022
Name //	Address/Type of Industry	M/s Gobind Sugar Mil Sugar Division Village: Khamaria Par Tehsil: Dhaurahra District: Lakhimpur K	ndit, Aira Estate,
Monitor	ed by	ETRC, Lucknow	
Location	n of Sampling points	Village: Allipur	
Sr. No.	GENERAL OBSERVATIONS	DETAILS-PM <sub>10</sub>	DETAILS-PM25
1 (a)	Weather conditions	Clear	Clear
(b)	Wind direction	West to East	West to East
(C)	Average humidity (%)	58	58
(d)	Average ambient temperature (°C)	26	26
(e)	Time of Sampling Started (Hours)	10:22 am (07.07.2022)	10:22 am (07.07.2022)
(f)	Time of Sampling completed (Hours)	10:09 am (08.07.2022)	10:09 am (08.07.2022)
(g)	Total time of sampling (Minutes)	24 hour (1419 minutes)	24 hour (1419 minutes)
2	Average Air sampling rate for PM (m <sup>3</sup> /minute)	1.155	NA
3	Average sampling rate for gas (LPM)	0.5	NA
4	TOTAL VOLUME OF AIR SAMPLED		
	• PM	• 1638.945	• 23.648
	• GAS	• 709.5	

#### **TEST RESULT**

Sr. No.	Particulars	Protocol	Unit	Result	Range of testing /limit of detection	Standard as per NAAQS; dated 18/11/ 2009
1	Particulate matters size less than 10 µm (PM <sub>10</sub> )	IS: 5182 (Part-23): 2006 Reaffirmed: 2017	µg/m³	81.6	5.0 - 1200	For 24 hour =100
2	Particulate matters size less than 2.5 µm (PM <sub>2.5</sub> )	IS: 5182 (Part-24): 2019	µg/m³	48.63	2.0 - 500	For 24 hour =60
3	Sulphur Dioxide (SO <sub>2</sub> )	IS: 5182 (Part-2): 2001 Reaffirmed: 2017	µg/m³	12.06	5.0 - 1050	For 24 hour =80
4	Oxides of Nitrogen (NO <sub>x</sub> )	IS: 5182 (Part-6): 2006 Reaffirmed: 2017	µg/m³	17.82	6.0 - 750	For 24 hour =80

..... END OF REPORT......

• ETRC warrants that all analytical work is conducted professionally in accordance with all applicable standard laboratory practices and that this data reflects our best attempt to generate accurate results for the sample, mentioned in the report as above.

The result relate only to the items tested.

 ETRC does not assume any liability for any claims or damages related to the quality of parameter analyzed in the results and/or the performance of the equipment constituting to the results.

All disputes subject to Lucknow jurisdiction.

This report is not to be reproduced wholly or in part and cannot be used as evidence in the court of law and should not be used in any advertising media without our special permission in writing.

Complain register is available in our laboratory.

plarma-

Authorized Signatory (Sandeep Kr Verma) Lab-Incharge



2 ilie yarg

Authorized Signatory (Ritu Garg) QM



Office & Laboratory: 2/261, Vishwas Khand, Gomti Nagar, Lucknow- 226 010 (U.P.) Email : ETRCLTH@YAHOO.IN, Web: www.etrcindia.com ISO 9001:2015, ISO 14001 : 2015, OHSAS 18001 : 2007

An Approved Laboratory from Ministry of Environment, Forest and Climate change, Govt. of India under EPA 1986

#### ETRCPM14/TES-REP/FT/37

#### TEST REPORT AMBIENT AIR QUALITY MONITORING REPORT

<b>Test Re</b>	port Ref No.: ETRC/EPA/6648/2022	Date of Report: 14.07.	2022	
Name //	Address/Type of Industry	M/s Gobind Sugar Mil	Is Limited	
		Sugar Division		
		Village: Khamaria Par	ndit. Aira Estate.	
		Tehsil: Dhaurahra	· · · ·	
		District: Lakhimpur K	<sup>.</sup> Kheri (U.P.) - 262722	
Monitor	ed by	ETRC, Lucknow		
Location	of Sampling points	Village: Khamaria Pandi		
Sr. No.	GENERAL OBSERVATIONS	DETAILS-PM <sub>10</sub>	DETAILS-PM <sub>2.5</sub>	
1 (a)	Weather conditions	Clear	Clear	
(b)	Wind direction	West to East	West to East	
(c)	Average humidity (%)	60	60	
(d)	Average ambient temperature (°C)	27	27	
(e)	Time of Sampling Started (Hours)	10:15 am (08.07.2022)	10:15 am (08.07.2022)	
(f)	Time of Sampling completed (Hours)	10:03 am (09.07.2022)	10:03 am (09.07.2022)	
(g)	Total time of sampling (Minutes)	24 hour (1417 minutes)	24 hour (1417 minutes)	
2	Average Air sampling rate for PM (m <sup>3</sup> /minute)	1.180	NA	
3	Average sampling rate for gas (LPM)	0.5	NA	
4	TOTAL VOLUME OF AIR SAMPLED			
	• PM	• 1672.296	• 23.618	
	GAS	• 708.6		

#### **TEST RESULT**

Sr. No.	Particulars	Protocol	Unit	Result	Range of testing /limit of detection	Standard as per NAAQS; dated 18/11/ 2009
1	Particulate matters size less than 10 µm (PM <sub>10</sub> )	IS: 5182 (Part-23): 2006 Reaffirmed: 2017	µg/m <sup>3</sup>	81.9	5.0 - 1200	For 24 hour =100
2	Particulate matters size less than 2.5 μm (PM <sub>2.5</sub> )	IS: 5182 (Part-24): 2019	µg/m³	51.23	2.0 - 500	For 24 hour =60
3	Sulphur Dioxide (SO <sub>2</sub> )	IS: 5182 (Part-2): 2001 Reaffirmed: 2017	µg/m³	12.86	5.0 - 1050	For 24 hour =80
4	Oxides of Nitrogen (NO <sub>x</sub> )	IS: 5182 (Part-6): 2006 Reaffirmed: 2017	µg/m³	18.47	6.0 - 750	For 24 hour =80

..... END OF REPORT......

• ETRC warrants that all analytical work is conducted professionally in accordance with all applicable standard laboratory practices and that this data reflects our best attempt to generate accurate results for the sample, mentioned in the report as above.

The result relate only to the items tested.

• ETRC does not assume any liability for any claims or damages related to the quality of parameter analyzed in the results and/or the performance of the equipment constituting to the results.

All disputes subject to Lucknow jurisdiction.

This report is not to be reproduced wholly or in part and cannot be used as evidence in the court of law and should not be used in any advertising media without our special permission in writing.

Complain register is available in our laboratory.

Diorma. Authorized Signatory

(Sandeep Kr Verma) Lab-Incharge



ومهديتهان

**Authorized Signatory** (Ritu Garg) QM



Office & Laboratory: 2/261, Vishwas Khand, Gomti Nagar, Lucknow- 226 010 (U.P.) Email : ETRCLTH@YAHOO.IN, Web: www.etrcindia.com ISO 9001:2015, ISO 14001 : 2015, OHSAS 18001 : 2007

An Approved Laboratory from Ministry of Environment, Forest and Climate change, Govt. of India under EPA 1986

#### ETRCPM14/TES-REP/FT/37

#### TEST REPORT AMBIENT AIR QUALITY MONITORING REPORT

Test Re	port Ref No.: ETRC/EPA/6649/2022	Date of Report: 14.07.	2022
Name //	Address/Type of Industry	M/s Gobind Sugar Mil Sugar Division Village: Khamaria Par Tehsil: Dhaurahra District: Lakhimpur K	ls Limited ndit, Aira Estate,
Monitor	ed by	ETRC, Lucknow	
Locatior	n of Sampling points	Village: Aira	
Sr. No.	GENERAL OBSERVATIONS	DETAILS-PM <sub>10</sub>	DETAILS-PM2.5
1 (a)	Weather conditions	Clear	Clear
(b)	Wind direction	West to East	West to East
(C)	Average humidity (%)	60	60
(d)	Average ambient temperature (°C)	27	27
(e)	Time of Sampling Started (Hours)	10:38 am (08.07.2022)	10:38 am (08.07.2022)
(f)	Time of Sampling completed (Hours)	10:21 am (09.07.2022)	10:21 am (09.07.2022)
(g)	Total time of sampling (Minutes)	24 hour (1422 minutes)	24 hour (1422 minutes)
2	Average Air sampling rate for PM (m <sup>3</sup> /minute)	1.180	NA
3	Average sampling rate for gas (LPM)	0.5	NA
4	• PM	• 1677.96	• 23.685
	GAS	• 711.0	

#### **TEST RESULT**

Sr. No.	Particulars	Protocol	Unit	Result	Range of testing /limit of detection	Standard as per NAAQS; dated 18/11/ 2009
1	Particulate matters size less than 10 µm (PM <sub>10</sub> )	IS: 5182 (Part-23): 2006 Reaffirmed: 2017	µg/m³	80.5	5.0 - 1200	For 24 hour =100
2	Particulate matters size less than 2.5 μm (PM <sub>2.5</sub> )	IS: 5182 (Part-24): 2019	µg/m³	42.22	2.0 - 500	For 24 hour =60
3	Sulphur Dioxide (SO <sub>2</sub> )	IS: 5182 (Part-2): 2001 Reaffirmed: 2017	µg/m³	11.38	5.0 - 1050	For 24 hour =80
4	Oxides of Nitrogen (NO <sub>x</sub> )	IS: 5182 (Part-6): 2006 Reaffirmed: 2017	µg/m³	17.49	6.0 - 750	For 24 hour =80

..... END OF REPORT......

• ETRC warrants that all analytical work is conducted professionally in accordance with all applicable standard laboratory practices and that this data reflects our best attempt to generate accurate results for the sample, mentioned in the report as above.

• The result relate only to the items tested.

• ETRC does not assume any liability for any claims or damages related to the quality of parameter analyzed in the results and/or the performance of the equipment constituting to the results.

All disputes subject to Lucknow jurisdiction.

This report is not to be reproduced wholly or in part and cannot be used as evidence in the court of law and should not be used in any advertising media without our special permission in writing.

Complain register is available in our laboratory.

ploroma. Authorized Signatory

Authorized Signatory (Sandeep Kr Verma) Lab-Incharge



ومه يا تىلىز

Authorized Signatory (Ritu Garg) QM



Office & Laboratory: 2/261, Vishwas Khand, Gomti Nagar, Lucknow- 226 010 (U.P.) Email : ETRCLTH@YAHOO.IN, Web: www.etrcindia.com ISO 9001:2015, ISO 14001 : 2015, OHSAS 18001 : 2007

An Approved Laboratory from Ministry of Environment, Forest and Climate change, Govt. of India under EPA 1986

#### TEST REPORT AMBIENT NOISE MONITORING AND ANALYSIS REPORT

<b>Test Rep</b>	ort Ref No.: ETRC/EPA/6650/2022	Date of Report: 14.07.2022	
Name /Address/Type of Industry		M/s Gobind Sugar Mills Limited Sugar Division Village: Khamaria Pandit, Aira Estate, Tehsil: Dhaurahra District: Lakhimpur Kheri (U.P.) - 262722	
Monitored	l by	ETRC, Lucknow	
Sr. No.	GENERAL INFORMATION	DETAILS	
(a)	Date of monitoring	08/07/2022 (6:00 AM) to 09/07/2022 (6:00 AM)	
(b)	Sample Description	Ambient Noise	
(C)	Parameter	Equivalent sound level	
(d)	Environmental Condition	Normal	

TEST RESULT

	Ambient Noise Level					
Sr. No.	Locations	Unit	Results DAY TIME (6:00 AM - 10:00 PM)	Results NIGHT TIME (10:00 PM - 6:00 AM)		
1	Near Main Gate	dB(A)	62.4	49.6		

	Noise Standards as per CPC	B Schedule rule 3(1)	and 4(1)	
Area Code	Category of Area/Zone	Limits in dB(A) Leg		
Alea Coue	Category of Area/2011e	Day Time	Night Time	
A	Industrial Area	75	70	
B	Commercial Area	65	55	
С	Residential Area	55	45	
D	Silence Zone	50	40	

#### ..... END OF REPORT......

 ETRC warrants that all analytical work is conducted professionally in accordance with all applicable standard laboratory practices and that this data reflects our best attempt to generate accurate results for the sample, mentioned in the report as above.

The result relate only to the items tested.

ETRC does not assume any liability for any claims or damages related to the quality of parameter analyzed in the results and/or the performance of the equipment constituting to the results.
 All disputes subject to the results.

All disputes subject to Lucknow jurisdiction.

- This report is not to be reproduced wholly or in part and cannot be used as evidence in the court of law and should not be used in any advertising media without our special permission in writing.
- Complain register is available in our laboratory.

Nerma-

Authorized Signatory (Sandeep Kr Verma) Lab-Incharge

Ribiegarg

Authorized Signatory (Ritu Garg) QM



Office & Laboratory: 2/261, Vishwas Khand, Gomti Nagar, Lucknow- 226 010 (U.P.) Email : ETRCLTH@YAHOO.IN, Web: www.etrcindia.com ISO 9001:2015, ISO 14001 : 2015, OHSAS 18001 : 2007

An Approved Laboratory from Ministry of Environment, Forest and Climate change, Govt. of India under EPA 1986

#### ETRCPM14/TES-REP/FT/17

#### TEST REPORT WATER ANALYSIS

Test Report Ref No.: ETRC/EPA/6651/2022	Date of Report: 14.07.2022
Name /Address/Type of Industry	M/s Gobind Sugar Mills Limited
	Sugar Division
	Village: Khamaria Pandit, Aira Estate.
	Tehsil: Dhaurahra
	District: Lakhimpur Kheri (U.P.) - 262722

#### SAMPLE DETAILS

1	Water/Waste Water	Ground Water	5	Packing Condition	Sealed	
2	Sample Description	Borewell Water	6	Sample Collected By	Industry Self	
3	Sample received date	09.07.2022	7	Analysis Start Date	09.07.2022	
4	Sample Quantity	5.0 liters	8	Analysis End Date	13.07.2022	

#### **TEST RESULT**

Sr. No	Test Parameter	Unit	Protocol/Test Method	Result	Range of testing		Standard 0 : 2012
					/limit of detection	Desirable	Permissible
			Physico-chemical Para	meters			
1	Colour	Hazen	IS: 3025 (Part-4): 1983 Reaffirmed: 2017	<5.0	5 - 30	5	15
2	Odour	-	IS: 3025 (Part-5): 1983 Reaffirmed: 2017	Agreeable	Qualitative	Agreeable	Agreeable
3	рН	-	APHA 23 <sup>rd</sup> Ed. 2017-4500 H <sup>+</sup>	7.4	1 - 14	6.5-8.5	No Relaxation
4	Turbidity	NTU	APHA 23 <sup>rd</sup> Ed. 2017-2130 B	BDL	2 - 40	1	5
5	Total Dissolved Solids (TDS)	mg/l	IS: 3025 (Part-16): 1984 Reaffirmed: 2017	406.5	10 - 5000	500	2000
6	Ammonia (as total ammonia-N)	mg/l	APHA $23^{rd}$ Ed. 2017-4500-NH <sub>3</sub> F	BDL	0.5 - 2	0.5	No Relaxation
7	Anionic Detergents (as MBAS)	mg/l	APHA 23 <sup>rd</sup> Ed. 2017-5540 C	BDL	0.05 - 0.5	0.2	1.0
8	Calcium as Ca	mg/l	IS: 3025 (Part-40): 1991 Reaffirmed: 2019	56.0	2.0 - 600	75	200
9	Magnesium as Mg	mg/l	APHA 23 <sup>rd</sup> Ed. 2017-3500 Mg, B	32.076	0.1 - 200	30	100
10	Chloride as Cl	mg/l	APHA 23rd Ed. 2017-4500-CI B	32.0	2.0 - 2000	250	1000
11	Fluoride as F	mg/l	APHA 23 <sup>rd</sup> Ed. 2017-4500 F <sup>-</sup> C	0.39	0.02 - 5.0	1.0	1.5
12	Free Residual Chlorine	mg/l	IS: 3025 (Part-26): 1986 Reaffirmed: 2019	BDL	0.1 - 5.0	0.2	1.0
13	Nitrate as NO <sub>3</sub>	mg/l	IS: 3025 (Part-34): 1986 Reaffirmed: 2019	6.8	1.0 - 70	45	No Relaxation
14	Phenolic Compound (as C <sub>6</sub> H <sub>5</sub> OH)	mg/l	APHA 23 <sup>rd</sup> Ed. 2017-5530 C	BDL	0.001 - 0.005	0.001	0.002
15	Sulphate as SO <sub>4</sub>	mg/l	APHA 23 <sup>rd</sup> Ed. 2017-4500- SO4 <sup>2-</sup>	30.0	1.0 - 500	200	400
16	Alkalinity as CaCO <sub>3</sub>	mg/l	APHA 23rd Ed. 2017-2320 B	288.0	2.0 - 1000	200	600
17	Total Hardness as CaCO <sub>3</sub>	mg/l	APHA 23 <sup>rd</sup> Ed. 2017-2340 C	272.0	5.0 - 800	200	600
18	Aluminium as Al	mg/l	APHA 23 <sup>rd</sup> Ed. 2017-3120 B (ICP-OES)	BDL	0.015 - 5.0	0.03	0.2
19	Boron as B	mg/l	APHA 23 <sup>rd</sup> Ed. 2017-3120 B (ICP-OES)	BDL	0.05 - 2.0	0.5	1.0
20	Copper as Cu	mg/l	APHA 23 <sup>rd</sup> Ed. 2017-3120 B (ICP-OES)	BDL	0.03 - 10	0.05	1.5

Page 1 of 2



Office & Laboratory: 2/261, Vishwas Khand, Gomti Nagar, Lucknow- 226 010 (U.P.)

Email : ETRCLTH@YAHOO.IN, Web: www.etrcindia.com

ISO 9001:2015, ISO 14001 : 2015, OHSAS 18001 : 2007

An Approved Laboratory from Ministry of Environment, Forest and Climate change, Govt. of India under EPA 1986

Tes	st Report Ref No.:	ETRC/EP	A/6651/2022				
21	Iron as Fe	mg/l	APHA 23 <sup>rd</sup> Ed. 2017-3120 B (ICP-OES)	0.18	0.05 - 20	0.3	No Relaxation
22	Manganese as Mn	mg/l	APHA 23 <sup>rd</sup> Ed. 2017-3120 B (ICP-OES)	0.03	0.02 - 5.0	0.1	0.3
23	Zinc as Zn	mg/l	APHA 23 <sup>rd</sup> Ed. 2017-3120 B (ICP-OES)	0.47	0.05 - 15	5	15
24	Cadmium as Cd	mg/l	APHA 23 <sup>rd</sup> Ed. 2017-3120 B (ICP-OES)	BDL	0.05 - 2.0	0.003	No Relaxation
25	Lead as Pb	mg/l	APHA 23 <sup>rd</sup> Ed. 2017-3120 B (ICP-OES)	BDL	0.01 - 10	0.01	No Relaxation
26	Mercury as Hg	µg/l	APHA 23 <sup>rd</sup> Ed. 2017-3120 B (ICP-OES)	BDL	0.5 - 1000	1.0	No Relaxation
27	Nickel as Ni	mg/l	APHA 23 <sup>rd</sup> Ed. 2017-3120 B (ICP-OES)	BDL	0.05 - 5.0	0.02	No Relaxation
28	Arsenic as As	mg/l	APHA 23 <sup>rd</sup> Ed. 2017-3120 B (ICP-OES)	BDL	0.02 - 2.0	0.01	0.05
29	Total Chromium	mg/l	APHA 23 <sup>rd</sup> Ed. 2017-3120 B (ICP-OES)	BDL	0.03 - 5.0	0.05	No Relaxation
			Microbiological Param	eters			
30	E. coli	MPN/ 100 ml	IS: 1622 - 1981 Reaffirmed: 2019	Absent	≥ 2 MPN Present or Absent per 100 ml		e detected in any ml sample
31	T. coli	MPN/ 100 ml	IS: 1622 - 1981 Reaffirmed: 2019	Absent	≥ 2 MPN Present or Absent per 100 ml		e detected in any ml sample

BDL=Below Detection Limit

..... END OF REPORT......

• ETRC warrants that all analytical work is conducted professionally in accordance with all applicable standard laboratory practices and that this data reflects our best attempt to generate accurate results for the sample, mentioned in the report as above.

The result relate only to the items tested.

• ETRC does not assume any liability for any claims or damages related to the quality of parameter analyzed in the results and/or the performance of the equipment constituting to the results.

All disputes subject to Lucknow jurisdiction.

This report is not to be reproduced wholly or in part and cannot be used as evidence in the court of law and should not be used in any advertising media without our special permission in writing.

Complain register is available in our laboratory.

Jerman. Authorized Signatory

(Sandeep Kr Verma) Lab-Incharge



Ribi yang

Authorized Signatory (Ritu Garg) QM



Office & Laboratory: 2/261, Vishwas Khand, Gomti Nagar, Lucknow- 226 010 (U.P.) Email : ETRCLTH@YAHOO.IN, Web: www.etrcindia.com ISO 9001:2015, ISO 14001 : 2015, OHSAS 18001 : 2007

An Approved Laboratory from Ministry of Environment, Forest and Climate change, Govt. of India under EPA 1986

#### ETRCPM14/TES-REP/FT/38

# TEST REPORT

# Test Report Ref No.: ETRC/EPA/6652/2022 Date of Report: 14.07.2022 Name /Address/Type of Industry M/s Gobind Sugar Mills Limited Sugar Division Village: Khamaria Pandit, Aira Estate, Tehsil: Dhaurahra District: Lakhimpur Kheri (U.P.) - 262722

#### SAMPLE DETAILS

1	Sampling Location	Plant Site	5	Packing Condition	Sealed
2	Sample Description	Soil	6	Sample Collected By	ETRC, Lucknow
3	Sample received date	09.07.2022	7	Analysis Start Date	09.07.2022
4	Sample Quantity	1.0 kg	8	Analysis End Date	13.07.2022

#### TEST RESULT

Sr. No.	Test Parameter	Test Parameter Unit Protocol/Test Method		Result	Range of testing /limit of detection
1	рН	-	IS: 2720 (Part-26): 1987, Reaffirmed: 2016	7.2	1 - 14
2	Electrical Conductivity	µS/cm	IS: 14767: 2002 Reaffirmed: 2016	296.0	1 - 40000
3	Moisture Contents	%	IS: 2720 (Part-2): 1973 Reaffirmed: 2015	3.28	1.0 - 50
4	Nitrate as N	kg/Hec	Method manual of soil testing India	264.2	5.0 - 500
5	Phosphorus (as P <sub>2</sub> O <sub>5</sub> )	kg/Hec	Method manual of soil testing India	19.4	1 - 2000
6	Potash as K <sub>2</sub> O	kg/Hec	ETRC/ LABSOPS/17, ISSUE NO.1 Dated 10.08.2015	151.0	1.0 - 2000
7	Copper as Cu	mg/kg	ETRC/LABSOPS/07 Issue. 1 Dated. 10.08.2015	0.43	0.3 - 500
8	Zinc as Zn	mg/kg	ETRC/LABSOPS/08 Issue. 1 Dated. 10.08.2015	10.2	1.0 - 500
9	Iron as Fe	mg/kg	ETRC/LABSOPS/09 Issue. 1 Dated. 10.08.2015	34.6	5.0 - 500
10	Manganese as Mn	mg/kg	ETRC/LABSOPS/10 Issue. 1 Dated. 10.08.2015	8.2	5.0 - 500
11	Sulphur	mg/kg	IS: 14685: 1999 Reaffirmed: 2014	14.9	5.0 - 100

..... END OF REPORT......

• ETRC warrants that all analytical work is conducted professionally in accordance with all applicable standard laboratory practices and that this data reflects our best attempt to generate accurate results for the sample, mentioned in the report as above.

The result relate only to the items tested.
 ETRC does not assume any liability for any claims or damages related to the quality of parameter analyzed in the results and/or the performance of the equipment constituting to the results.

• All disputes subject to Lucknow jurisdiction.

 This report is not to be reproduced wholly or in part and cannot be used as evidence in the court of law and should not be used in any advertising media without our special permission in writing.

Complain register is available in our laboratory.

Jorman.

Authorized Signatory (Sandeep Kr Verma) Lab-Incharge



Pili you

Authorized Signatory (Ritu Garg) QM



Office & Laboratory: 2/261, Vishwas Khand, Gomti Nagar, Lucknow- 226 010 (U.P.) Email : ETRCLTH@YAHOO.IN, Web: www.etrcindia.com ISO 9001:2015, ISO 14001 : 2015, OHSAS 18001 : 2007

An Approved Laboratory from Ministry of Environment, Forest and Climate change, Govt. of India under EPA 1986

#### ETRCPM14/TES-REP/FT/17

#### TEST REPORT WATER ANALYSIS

Test Report Ref No. ETRC/2408/10527/2022	Date of Report: 24/08/2021
Name /Address/Type of Industry	M/s Gobind Sugar Mills Limited
	Sugar Division
	Village: Khamaria Pandit, Aira Estate,
	Tehsil: Dhaurahra
	District: Lakhimpur Kheri (U.P.) - 262722

#### **SAMPLE DETAILS**

1	Water/Waste Water	Ground Water	5	Packing Condition	Sealed	
2	Sample Description	Borewell Water	6	Sample Collected By	Industry Self	
3	Sample received date	19.08.2022	7	Analysis Start Date	19.08.2022	
4	Sample Quantity	5.0 liters	8	Analysis End Date	23.08.2022	

#### **TEST RESULT**

Sr. No	Test Parameter	Unit	Protocol/Test Method	Result	Range of testing		Standard 0: 2012
					/limit of detection	Desirable	Permissible
	· · · · · · · · · · · · · · · · · · ·		Physico-chemical Para	meters			
1	Colour	Hazen	IS: 3025 (Part-4): 1983 Reaffirmed: 2017	<5.0	5 - 30	5	15
2	Odour	-	IS: 3025 (Part-5): 1983 Reaffirmed: 2017	Agreeable	Qualitative	Agreeable	Agreeable
3	рН	-	APHA 23 <sup>rd</sup> Ed. 2017-4500 H <sup>+</sup>	7.5	1 - 14	6.5-8.5	No Relaxation
4	Turbidity	NTU	APHA 23 <sup>rd</sup> Ed. 2017-2130 B	BDL	2 - 40	1	5
5	Total Dissolved Solids (TDS)	mg/l	IS: 3025 (Part-16): 1984 Reaffirmed: 2017	410.2	10 - 5000	500	2000
6	Ammonia (as total ammonia-N)	mg/l	APHA 23 <sup>rd</sup> Ed. 2017-4500-NH <sub>3</sub> F	BDL	0.5 - 2	0.5	No Relaxation
7	Anionic Detergents (as MBAS)	mg/l	APHA 23 <sup>rd</sup> Ed. 2017-5540 C	BDL	0.05 - 0.5	0.2	1.0
8	Calcium as Ca	mg/l	IS: 3025 (Part-40): 1991 Reaffirmed: 2019	60.8	2.0 - 600	75	200
9	Magnesium as Mg	mg/l	APHA 23 <sup>rd</sup> Ed. 2017-3500 Mg, B	24.3	0.1 - 200	30	100
10	Chloride as Cl	mg/l	APHA 23rd Ed. 2017-4500-CI B	30.0	2.0 - 2000	250	1000
11	Fluoride as F	mg/l	APHA 23 <sup>rd</sup> Ed. 2017-4500 F <sup>-</sup> C	0.36	0.02 - 5.0	1.0	1.5
12	Free Residual Chlorine	mg/l	IS: 3025 (Part-26): 1986 Reaffirmed: 2019	BDL	0.1 - 5.0	0.2	1.0
13	Nitrate as NO <sub>3</sub>	mg/l	IS: 3025 (Part-34): 1986 Reaffirmed: 2019	8.4	1.0 - 70	45	No Relaxation
14	Phenolic Compound (as C <sub>6</sub> H <sub>5</sub> OH)	mg/l	APHA 23 <sup>rd</sup> Ed. 2017-5530 C	BDL	0.001 - 0.005	0.001	0.002
15	Sulphate as SO <sub>4</sub>	mg/l	APHA 23 <sup>rd</sup> Ed. 2017-4500- SO42-	26.0	1.0 - 500	200	400
16	Alkalinity as CaCO <sub>3</sub>	mg/l	APHA 23 <sup>rd</sup> Ed. 2017-2320 B	276.0	2.0 - 1000	200	600
17	Total Hardness as CaCO <sub>3</sub>	mg/l	APHA 23 <sup>rd</sup> Ed. 2017-2340 C	252.0	5.0 - 800	200	600
18	Aluminium as Al	mg/l	APHA 23 <sup>rd</sup> Ed. 2017-3120 B (ICP-OES)	BDL	0.015 - 5.0	0.03	0.2
19	Boron as B	mg/l	APHA 23 <sup>rd</sup> Ed. 2017-3120 B (ICP-OES)	BDL	0.05 - 2.0	0.5	1.0
20	Copper as Cu	mg/l	APHA 23 <sup>rd</sup> Ed. 2017-3120 B (ICP-OES)	BDL	0.03 - 10	0.05	1.5

Page 1 of 2



Office & Laboratory: 2/261, Vishwas Khand, Gomti Nagar, Lucknow- 226 010 (U.P.)

Email : ETRCLTH@YAHOO.IN, Web: www.etrcindia.com

ISO 9001:2015, ISO 14001 : 2015, OHSAS 18001 : 2007

An Approved Laboratory from Ministry of Environment, Forest and Climate change, Govt. of India under EPA 1986

~ 4			APHA 23 <sup>rd</sup> Ed. 2017-3120 B				
21	Iron as Fe	mg/l	(ICP-OES)	0.13	0.05 - 20	0.3	No Relaxation
22	Manganese as Mn	mg/l	APHA 23 <sup>rd</sup> Ed. 2017-3120 B (ICP-OES)	0.08	0.02 - 5.0	0.1	0.3
23	Zinc as Zn	mg/l	APHA 23 <sup>rd</sup> Ed. 2017-3120 B (ICP-OES)	0.36	0.05 - 15	5	15
24	Cadmium as Cd	mg/l	APHA 23 <sup>rd</sup> Ed. 2017-3120 B (ICP-OES)	BDL	0.05 - 2.0	0.003	No Relaxation
25	Lead as Pb	mg/l	APHA 23 <sup>rd</sup> Ed. 2017-3120 B (ICP-OES)	BDL	0.01 - 10	0.01	No Relaxation
26	Mercury as Hg	µg/l	APHA 23 <sup>rd</sup> Ed. 2017-3120 B (ICP-OES)	BDL	0.5 - 1000	1.0	No Relaxation
27	Nickel as Ni	mg/l	APHA 23 <sup>rd</sup> Ed. 2017-3120 B (ICP-OES)	BDL	0.05 - 5.0	0.02	No Relaxation
28	Arsenic as As	mg/l	APHA 23 <sup>rd</sup> Ed. 2017-3120 B (ICP-OES)	BDL	0.02 - 2.0	0.01	0.05
29	Total Chromium	mg/l	APHA 23 <sup>rd</sup> Ed. 2017-3120 B (ICP-OES)	BDL	0.03 - 5.0	0.05	No Relaxation
			Microbiological Paran	neters			
30	E. coli	MPN/ 100 ml	IS: 1622 - 1981 Reaffirmed: 2019	Absent	≥ 2 MPN Present or Absent per 100 ml		e detected in any ml sample
31	T. coli	MPN/ 100 ml	IS: 1622 - 1981 Reaffirmed: 2019	Absent	≥ 2 MPN Present or Absent per 100 mi		e detected in any ml sample

**BDL=Below Detection Limit** 

..... END OF REPORT......

• ETRC warrants that all analytical work is conducted professionally in accordance with all applicable standard laboratory practices and that this data reflects our best attempt to generate accurate results for the sample, mentioned in the report as above.

The result relate only to the items tested.

• ETRC does not assume any liability for any claims or damages related to the quality of parameter analyzed in the results and/or the performance of the equipment constituting to the results.

All disputes subject to Lucknow jurisdiction.

• This report is not to be reproduced wholly or in part and cannot be used as evidence in the court of law and should not be used in any advertising media without our special permission in writing.

Complain register is available in our laboratory.

Jorma .. **Authorized Signatory** 

(Sandeep Kr Verma) Lab-Incharge



Ribi yarg

Authorized Signatory (Ritu Garg) QM



Office & Laboratory: 2/261, Vishwas Khand, Gomti Nagar, Lucknow- 226 010 (U.P.) Email : ETRCLTH@YAHOO.IN, Web: www.etrcindia.com ISO 9001:2015, ISO 14001 : 2015, OHSAS 18001 : 2007

An Approved Laboratory from Ministry of Environment, Forest and Climate change, Govt. of India under EPA 1986

#### ETRCPM14/TES-REP/FT/17

#### TEST REPORT WATER ANALYSIS

Test Report Ref No.: ETRC/EPA/7058/2022	Date of Report: 29.09.2022
Name /Address/Type of Industry	M/s Gobind Sugar Mills Limited
	Sugar Division
	Village: Khamaria Pandit, Aira Estate
	Tehsil: Dhaurahra
	District: Lakhimpur Kheri (U.P.) - 262722

#### SAMPLE DETAILS

1	Water/ Waste Water	Ground Water	5	Packing Condition	Sealed
2	Sample Description	Borewell Water	6	Sample Collected By	Industry Self
3	Sample received date	23.09.2022	7	Analysis Start Date	23.09.2022
4	Sample Quantity	5.0 liters	8	Analysis End Date	28.09.2022

#### TEST RESULT

Sr. No	Test Parameter	Unit	Protocol/Test Method	Result	Range of testing	Indian Standard 10500 : 2012		
	i est i ulumotor	onic			/limit of detection	Desirable	Permissible	
			Physico-chemical Para	meters				
1	Colour	Hazen	Hazen IS: 3025 (Part-4): 1983 Reaffirmed: 2017		5 - 30	5	15	
2	Odour	-	IS: 3025 (Part-5): 1983 Reaffirmed: 2017	Agreeable	Qualitative	Agreeable	Agreeable	
3	рН	-	APHA 23 <sup>rd</sup> Ed. 2017-4500 H <sup>+</sup>	7.4	1 - 14	6.5-8.5	No Relaxation	
4	Turbidity	NTU	APHA 23 <sup>rd</sup> Ed. 2017-2130 B	BDL	2 - 40	1	5	
5	Total Dissolved Solids (TDS)	mg/l	IS: 3025 (Part-16): 1984 Reaffirmed: 2017	425.8	10 - 5000	500	2000	
6	Ammonia (as total ammonia-N)	mg/l	APHA 23 <sup>rd</sup> Ed. 2017-4500-NH <sub>3</sub> F	BDL	0.5 - 2	0.5	No Relaxation	
7	Anionic Detergents (as MBAS)	mg/l	APHA 23 <sup>rd</sup> Ed. 2017-5540 C	BDL	0.05 - 0.5	0.2	1.0	
8	Calcium as Ca	mg/l	IS: 3025 (Part-40): 1991 Reaffirmed: 2019	62.4	2.0 - 600	75	200	
9	Magnesium as Mg	mg/l	APHA 23 <sup>rd</sup> Ed. 2017-3500 Mg, B	27.21	0.1 - 200	30	100	
10	Chloride as Cl	mg/l	APHA 23rd Ed. 2017-4500-CI B	28.0	2.0 - 2000	250	1000	
11	Fluoride as F	mg/l	APHA 23 <sup>rd</sup> Ed. 2017-4500 F <sup>-</sup> C	0.40	0.02 - 5.0	1.0	1.5	
12	Free Residual Chlorine	mg/l	IS: 3025 (Part-26): 1986 Reaffirmed: 2019	BDL	0.1 - 5.0	0.2	1.0	
13	Nitrate as NO <sub>3</sub>	mg/l	IS: 3025 (Part-34): 1986 Reaffirmed: 2019	10.2	1.0 - 70	45	No Relaxation	
14	Phenolic Compound (as C <sub>6</sub> H₅OH)	mg/l	APHA 23 <sup>rd</sup> Ed. 2017-5530 C	BDL	0.001 - 0.005	0.001	0.002	
15	Sulphate as SO <sub>4</sub>	mg/l	APHA 23 <sup>rd</sup> Ed. 2017-4500- SO4 <sup>2-</sup>	32.0	1.0 - 500	200	400	
16	Alkalinity as CaCO <sub>3</sub>	mg/l	APHA 23 <sup>rd</sup> Ed. 2017-2320 B	296.0	2.0 - 1000	200	600	
17	Total Hardness as CaCO <sub>3</sub>	mg/l	APHA 23 <sup>rd</sup> Ed. 2017-2340 C	268.0	5.0 - 800	200	600	
18	Aluminium as Al	mg/l	APHA 23 <sup>rd</sup> Ed. 2017-3120 B (ICP-OES)	BDL	0.015 - 5.0	0.03	0.2	
19	Boron as B	mg/l	APHA 23 <sup>rd</sup> Ed. 2017-3120 B (ICP-OES)	BDL	0.05 - 2.0	0.5	1.0	
20	Copper as Cu	mg/l	APHA 23 <sup>rd</sup> Ed. 2017-3120 B (ICP-OES)	BDL	BDL 0.03 - 10		1.5	

Page 1 of 2



Office & Laboratory: 2/261, Vishwas Khand, Gomti Nagar, Lucknow- 226 010 (U.P.) Email : ETRCLTH@YAHOO.IN, Web: www.etrcindia.com

ISO 9001:2015, ISO 14001 : 2015, OHSAS 18001 : 2007

An Approved Laboratory from Ministry of Environment, Forest and Climate change, Govt. of India under EPA 1986

Tes	st Report Ref No.:	ETRC/EP	A/7058/2022					
21	Iron as Fe	mg/l	APHA 23 <sup>rd</sup> Ed. 2017-3120 B (ICP-OES)	0.18	0.05 - 20	0.3	No Relaxation	
22	Manganese as Mn	mg/l	APHA 23 <sup>rd</sup> Ed. 2017-3120 B (ICP-OES)	0.06	0.02 - 5.0	0.1	0.3	
23	Zinc as Zn	mg/l	APHA 23 <sup>rd</sup> Ed. 2017-3120 B (ICP-OES)	0.74	0.05 - 15	5	15	
24	Cadmium as Cd	mg/l	APHA 23 <sup>rd</sup> Ed. 2017-3120 B (ICP-OES)	BDL	0.05 - 2.0	0.003	No Relaxation	
25	Lead as Pb	mg/l	APHA 23 <sup>rd</sup> Ed. 2017-3120 B (ICP-OES)	BDL	0.01 - 10	0.01	No Relaxation	
26	Mercury as Hg	µg/l	APHA 23 <sup>rd</sup> Ed. 2017-3120 B (ICP-OES)	BDL	0.5 - 1000	1.0	No Relaxation	
27	Nickel as Ni	mg/l	APHA 23 <sup>rd</sup> Ed. 2017-3120 B (ICP-OES)	BDL	0.05 - 5.0	0.02	No Relaxation	
28	Arsenic as As	mg/l	APHA 23 <sup>rd</sup> Ed. 2017-3120 B (ICP-OES)	BDL	0.02 - 2.0	0.01	0.05	
29	Total Chromium	mg/l	APHA 23 <sup>rd</sup> Ed. 2017-3120 B (ICP-OES)	BDL	0.03 - 5.0	0.05	No Relaxation	
			Microbiological Param	neters				
30	E. coli	MPN/ 100 ml	IS: 1622 - 1981 Reaffirmed: 2019	Absent	≥ 2 MPN Present or Absent per 100 ml	Shall not be detected in any 100 ml sample		
31	T. coli	MPN/ 100 ml	IS: 1622 - 1981 Reaffirmed: 2019	Absent	≥ 2 MPN Present or Absent per 100 ml	Shall not be detected in any 100 ml sample		

BDL=Below Detection Limit

..... END OF REPORT......

• ETRC warrants that all analytical work is conducted professionally in accordance with all applicable standard laboratory practices and that this data reflects our best attempt to generate accurate results for the sample, mentioned in the report as above.

The result relate only to the items tested.

• ETRC does not assume any liability for any claims or damages related to the quality of parameter analyzed in the results and/or the performance of the equipment constituting to the results.

All disputes subject to Lucknow jurisdiction.

• This report is not to be reproduced wholly or in part and cannot be used as evidence in the court of law and should not be used in any advertising media without our special permission in writing.

Complain register is available in our laboratory.

Norma **Authorized Signatory** 

(Sandeep Kr Verma) Lab-Incharge



Zili yarg

Authorized Signatory (Ritu Garg) QM



भारत सरकार जल शक्ति मंत्रालय जल संसाधन, नदी विकास और गंगा संरक्षण विभाग केन्द्रीय भूमि जल प्राधिकरण Government of India Ministry of Jal Shakti Department of Water Resources, River Development & Ganga Rejuvenation Central Ground Water Authority

### (भूजल निकासी हेतु अनापत्ति प्रमाण पत्र)

#### **NO OBJECTION CERTIFICATE (NOC) FOR GROUND WATER ABSTRACTION**

Project Name:	ame: M/s Gobind Sugar Mills Ltd.							
Project Address:	M/s Gobind Sugar Mills Ltd. Village- Khamaria Pandit, Tehsil- Dhaurahra, District - Lakhimpur Kheri, Uttar Pradesh							
Village:	Khamaria Pandit	Block:	Isanagar					
District:	Kheri	State:	Uttar Pradesh					
Pin Code:	262722							
Communication Address:	Village- Khamaria Pandit, Tel Pradesh - 262722	hsil- Dhaurahra, D	District - Lakhimpur Kheri , Kheri, Uttar					
Address of CGWB Regional Office : Central Ground Water Board Northern Region, Bhujal Bhavan, Sector-B Sitapur Road Yojna, Ram Ram Bank Chauraha, Lucknow, Uttar Pradesh - 226021								
	6323							

1.	NOC No.:		CGWA/N	CGWA/NOC/IND/REN/1/2020/5692										
2.	Application	No.:	21-4/3872	/UP/IND/2	017	10.		-SP	3.	Category	<b>/:</b>	In	Industry	
4.	Project Stat	us:	Existing P	roject	.97				5.	NOC Typ	e:	1:	1st Renewal	
6.	Valid from: 28/02/2020							7.	Valid up	to:	20	26/02/2023		
8.	Ground Wa	ter Abstrac	ction Permi	ted:	14	A		1	0	121				
Fresh Water Saline Water							(ILA	H	Dewatering Total				otal	
	m³/day m³/ye		ar	m³/day		m³/year		m³/da	day m		³/year	ear m³/day		m³/year
	3000.00	535000	0.00			~	~	~			3	000.00	535000.00	
9.	Details of g	round wate	er abstracti	on /Dewate	ering st	ructure	es	$\sim$	1	1				
		$\sim$	Total Proposed No.:0											
	DW DCB BW TW							DW		DCB	BW	ΤW	N MP	
Abstraction Structure* 0 0 0 2						0	0	4	0	0	0	0 0		
*DW	/- Dug Well;	DCB-Dug-	-cum-Bore	Nell; BW-l	Bore W	ell; TV	V-Tube	Well; MF	P-M	ine Pit				
10.	Quantum of ground water recharge/harvesting(m³/year):							78244.00						
11.	Number of Piezometers(Observation wells) to be constructed/ monitored & Monitoring mechanism.							lo. of Monitoring Mechanism ometers					I	
									Ν	Manual	DWLR <sup>3</sup>	**	DWLR W	/ith Telemetry
	**DWLR - Digital Water Level Recorder					2			0	1		1		

(Compliance Conditions given overleaf)

सदस्य (केन्द्रीय भूमि जल प्राधिकरण) Member (CGWA)

#### Validity of this NOC shall be subject to compliance of the following mandatory conditions:

- 1. No additional ground water abstraction and/or de-watering structures shall be constructed for this purpose without prior approval of the Central Ground Water Authority (CGWA).
- 2. The proponent shall seek prior permission from CGWAfor any increase in quantum of groundwater abstraction (more than that permitted in NOC for specific period).
- 3. All new as well as existing ground water abstraction/ de-watering structures shall be fitted with digital water flow meters by the firm at its own cost immediately on completion of their construction or grant of NOC as the case may be. In case of renewal of NOCs, all existing ground water abstraction structures shall continue to be fitted with digital water flow meters. Intimation of installation of flow meters shall be sent by the proponent to the Regional Director of CGWB within 6 months of grant of NOC. Daily ground water abstraction data shall be monitored / continue to be monitored (in case of renewal) by the firm and recorded in a log book. Details of month-wise ground water abstraction shall be submitted to the Regional Director, CGWB, once every year.
- 4. In case the ground water abstraction is more than 10 m<sup>3</sup>/day, monthly water level monitoring data shall be maintained and submitted annually to the Regional Office of CGWB. Wherever groundwater withdrawal is more than 500 m<sup>3</sup>/day,the firm shall install telemetry system in one of the piezometers and share USER ID and password of the telemetry system with the Regional Director, CGWB.
- 5. In case ground water abstraction is more than 10 m<sup>3</sup>/day, ground water quality shall be monitored once in a year (during pre- monsoon period) and the report submitted to the Regional Office, CGWB. Wherever the extraction is less than 10 m<sup>3</sup>/day, ground water quality report shall be submitted by the proponent at the time of submission of self-compliance report.
- Ground water augmentation/harvesting measures, as stipulated in the NOC, shall be implemented (in new cases) / continue to be maintained (in case of renewal) in consultation with the concerned Regional Director, CGWB.
- 7. Proof of recharge/water harvesting structures constructed (photographs of structures) shall be submitted to the concerned Regional Director, CGWB within 6 months from the date of issue of NOC. The firm shall also undertake periodic maintenance of recharge/water harvesting structures at its own cost.
- 8. The project proponent shall take all necessary measures to prevent contamination of ground water in the premises failing which the firm shall be responsible for any consequences arising thereupon.
- 9. In case of industries that are likely to contaminate the ground water, no recharge measures shall be taken up by the firm inside the plant premises. The runoff generated from the rooftop shall be stored and put to beneficial use by the firm.
- 10. The firm shall optimize water use through recycling/ reuse of waste water after proper treatment.
- 11. Wherever the NOC is for abstraction of saline water and the existing wells (s) is /are yielding fresh water, the same shall be sealed and new tubewell(s) tapping saline water zone shall be constructed within 3 months of the issuance of NOC. The firm shall also ensure safe disposal of saline residue, if any.
- 12. In case of mining projects, additional key wells shall be established in consultation with the Regional Director, CGWB for ground water level monitoring four (4) times a year (January, May, August and November) in core as well as buffer zones of the mine.
- 13. Unexpected variations in inflow of ground water into the mine pit, if any, shall be reported to the concerned Regional Director, Central Ground Water Board.
- 14. The firm shall report compliance of the NOC conditions online in the website (www.cgwa-noc.gov.in) within one year from the date of issue of this NOC.
- 15. This NOC is subject to prevailing Central/State Government rules/laws/norms or Court orders related to construction of tube well/ground water abstraction structure / recharge or conservation structure/discharge of effluents or any such matter as applicable.
- 16. This NOC does not absolve the proponents of their obligation / requirement to obtain other statutory and administrative clearances from appropriate authorities.
- 17. The issue of this NOC does not imply that other statutory / administrative clearances shall be granted to the project by the concerned authorities. Such authorities would consider the project on merits and take decisions independently of the NOC.
- 18. This NOC is being issued without any prejudice to the directions of the Hon'ble NGT/court orders in cases related to ground water or any other related matters.
- 19. Application for renewal can be submitted online from 90 days before the expiry of NOC. Ground water withdrawal, if any, after expiry of NOC shall be illegal & liable for legal action as per provisions of Environment(Protection)Act,1986.
- 20. In case of any violation of NOC conditions or illegal extraction of Ground water the firm shall be liable to pay "Environmental Compensation"/ "Penalty", if any under Sec 15 of EPA 1986as and when decided by statutory authorities.

(Non-compliance of the conditions mentioned above is likely to result in the cancellation of NOC and legal action against the proponent.)















